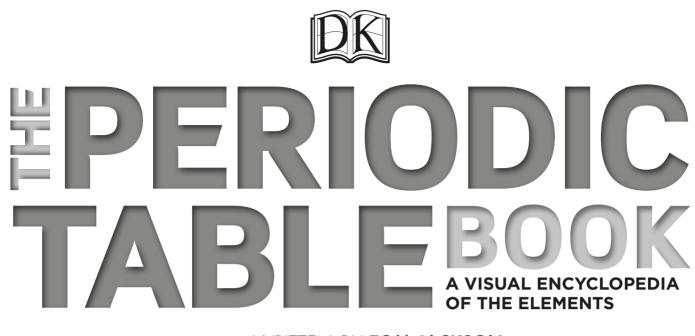


# FREDODIC TABLE BOOK A VISUAL ENCYCLOPEDIA OF THE ELEMENTS







WRITTEN BY **TOM JACKSON** CONSULTANT **JACK CHALLONER** 





### DK India

Senior Editor Bharti Bedi Project Art Editor Amit Verma Editorial Team Neha Ruth Samuel, Charvi Arora, Deeksha Saikia Art Editors Mansi Agrawal, Amisha Gupta, Ravi Indiver Assistant Art Editors Neetika Malik Jhingan, Nidhi Rastogi Jacket Designer Suhita Dharamjit Jackets Editorial Coordinator Priyanka Sharma Senior DTP Designer Harish Aggarwal DTP Designers Sachin Gupta, Syed Md Farhan, Nityanand Kumar, Mohammad Rizwan Picture Researcher Nishwan Rasool Managing Jackets Editors Saloni Singh, Sreshtha Bhattacharya Picture Research Manager Taiyaba Khatoon Pre-production Manager Balwant Singh Production Manager Pankaj Sharma Managing Editor Kingshuk Ghoshal Managing Art Editor Govind Mittal

### DK UK

Project Editor Ashwin Khurana Senior Art Editor Smiljka Surla Jacket Editor Claire Gell Senior Jacket Designer Mark Cavanagh Jacket Design Development Manager Sophia MTT Managing Editor Dr Lisa Gillespie Managing Art Editor Owen Peyton Jones Producers, Pre-production Dragana Puvacic, Catherine Williams Producer Anna Vallarino Publisher Andrew Macintyre Art Director Karen Self Associate Publishing Director Liz Wheeler Design Director Phil Ormerod Publishing Director Jonathan Metcalf

> Photographer Ruth Jenkinson Photography Assistant Julie Stewart

Element samples prepared and supplied by RGB Research Ltd www.periodictable.co.uk

> First published in Great Britain in 2017 by Dorling Kindersley Limited 80 Strand, London WC2R ORL

Copyright © 2017 Dorling Kindersley Limited A Penguin Random House Company 10 9 8 7 6 5 4 3 2 1 001–289022–April/2017

All rights reserved. No part of this publication may be reproduced, stored in a retrieval system, or transmitted in any form or by any means, electronic, mechanical, photocopying, recording or otherwise, without the prior written permission of the copyright owner.

> A CIP catalogue record for this book is available from the British Library

> > ISBN: 978-0-2412-4043-4

Printed in China

A WORLD OF IDEAS: SEE ALL THERE IS TO KNOW

www.dk.com

R R L L L L L L L L L L L L L L L L L L	S	F E
R H H Li Sc Sc Sc Sc R C	-	C II
H H Li So Sa Po Ri C		P R
A Li So Sa Po Ri C	ш	н
So S	H-1	A
C	2	Sc Sa Pc
		Ru Ca

0

Foreword	6
Elemental building blocks	
Chemical discoveries	10
Inside an atom	12
Periodic table	
of elements	14
<b>Reactions and uses</b>	16
Hydrogen	18
Hydrogen	20
Alkali Metals	22
<b>Alkali Metals</b> Lithium	<b>22</b> 24
Lithium Sodium	-
Lithium Sodium Salt flats	24 26 28
Lithium Sodium Salt flats Potassium	24 26 28 30
Lithium Sodium Salt flats Potassium Rubidium	24 26 28 30 32
Lithium Sodium Salt flats Potassium	24 26 28 30
Lithium Sodium Salt flats Potassium Rubidium	24 26 28 30 32
Lithium Sodium Salt flats Potassium Rubidium Caesium, Francium	24 26 28 30 32 34

Beryllium	38
Magnesium	40
Calcium	42
Fly Geyser	44
Strontium	46
Barium	48
Radium	50





### **Transition Metals** Scandium, Titanium

Vanadium, Chromium	56
Manganese	58
Iron	60
Steelmaking	62
Cobalt	64
Nickel	66
Copper	68
Copper wires	70
Zinc	72
Yttrium	74
Zirconium, Niobium	76
Molybdenum, Technetium	78
Ruthenium, Rhodium	80
Palladium	82
Silver	84
Cadmium, Hafnium	86
Tantalum, Tungsten	88
Rhenium, Osmium	90
Iridium	92
Platinum	94
Gold	96
Golden Buddha	98
Mercury	100
Rutherfordium, Dubnium, Seaborgium	102
Bohrium, Hassium, Meitnerium	104
Darmstadtium, Roentgenium, Copernicium	106

Lanthanides	108
Lanthanum, Cerium, Praseodymium	110
Neodymium, Promethium, Samarium, Europium	112
Gadolinium, Terbium, Dysprosium, Holmium	114
Erbium, Thulium, Ytterbium, Lutetium	116
Actinides	118

Actinium, Thorium,	
Protactinium	120
Uranium, Neptunium, Plutonium, Americium	122
Curium, Berkelium , Californium, Einsteinium	124
Fermium, Mendelevium, Nobelium, Lawrencium	126

### **The Boron Group**

Boron	130
Aluminium	132
Jet turbine	134
Gallium, Indium	136
Thallium, Nihonium	138

### The Carbon Group

Carbon	142
Pink diamond	144
Silicon	146
Germanium, Tin	148
Lead, Flerovium	150

### The Nitrogen Group

Nitrogen	154
Drag racing	156
Phosphorus	158
Arsenic, Antimony	160
Bismuth, Moscovium	162



The Oxygen Group	164
Oxygen	166
Sulfur	168
Danakil Depression	170
Selenium, Tellurium	172
Polonium, Livermorium	174
The Halogen Group	176
	1

Fluorine	178
Chlorine	180
Ocean clean up	182
Bromine	184
Iodine, Astatine, Tennessine	186



Noble Gases	188
Helium	190
Nebula	192
Neon, Argon	194
Krypton, Xenon	196
Radon, Oganesson	198
Glossary	200
Index	204
Acknowledgements	208



Chunk of yttrium



Chunk of silver



Zirconium crystal bar

### Foreword

Everything in nature, from the mountains and the oceans to the air we breathe and food we eat are made up of simple substances called elements. You may have already heard of several of them, including gold, iron, oxygen, and helium, but these are just four out of a total of 118. Many have unique – and sometimes surprising – chemical and physical properties. Gallium, for example, is a solid but melts in your hand. A compound of sulfur gives off a nasty smell of rotten eggs. Fluorine is a gas that can burn a hole straight through concrete! The elements are rarely found in their pure form. Mostly, they are combined with each other to make compounds, which make up substances around us. For example, hydrogen and oxygen make water, sodium and chlorine form salt, and carbon is found in millions of compounds, many of which – including proteins and sugars – make our bodies work.

To find out more about the elements, we need to take a good look at the periodic table. This is used by scientists around the world to list and detail the elements. It shows the key information



Nickel balls



Cube of melting gallium



Iodine in a glass sphere





Barium crystals



Chunk of grey selenium



Magnesium crystals



Osmium pellet

for each element, grouping them into similar types. With this information, we can use the elements to make many things we need: a fluorine compound in toothpastes toughens our teeth and silicon crystals engineered into microchips operate our gadgets and phones.

Every element has its own story of where it comes from, what it can do, and how we use it. Let's begin a tour of every element one by one. It's going to be a fascinating journey. Throughout this book you will find boxes with the following symbols. This is what each of them mean.

	This shows the structure of an atom of an element, with the nucleus (made of protons and neutrons) at the centre and electrons surrounding it in their shells.
•	Electron
Ð	Proton
0	Neutron
State	The state of the element at a temperature of 20°C (28°F). It can be a liquid, solid, or gas.
Discovery	This details the year in which the element was discovered.

### Tom Jackson



Chunk of uranium



Gold crystals



Thulium crystals



Calcium crystals

# Elemental building blocks

Elements are everywhere: some you can see, like gold, others are almost invisible, like oxygen gas. An element is a substance that cannot be broken up into simpler ingredients. Each one is made up of tiny building blocks called atoms, which are unique for every element. Most elements are joined with other elements to make compounds, which are made by combining two or more elements. This includes water, which is a compound of hydrogen and oxygen.

### Elements in our world

There are 118 elements in the periodic table; 92 of them are found in nature, while the others are made by humans. Every element is unique. Most of the elements are solids, like the metals. At room temperature, 11 elements are gases, while bromine and mercury are the only two liquids.












Fire

### Elements in and around us

About 99 per cent of the human body is made from just six elements, though they are combined together to form thousands of different compounds. On the other hand, Earth's atmosphere is a mixture of gases, most of which are pure elements. About 99 per cent of the air is made from nitrogen and oxygen.



### Ancient ideas

The idea of elements is very old, dating back about 2,600 years to ancient Greece. However. Greek thinkers believed that the world was made of just four elements: earth, water, fire, and air. Empedocles, an influential scholar, was the first to propose that these elements made up all structures. Only much later did scientists learn that none of these are actually elements. For thousands of years, everybody from ancient Egyptian priests to medieval European alchemists, speculated about the definiton and classification of an element.



Iranian alchemists in their workshop

### Alchemy and mysticism

Chemists are scientists who study elements and compounds. However, before they existed, the alchemists were medieval researchers. Believing in a mixture of science and magic, alchemists tried to change ordinary metals (such as lead) into gold. They failed because elements cannot be changed from one type to another. But, in the process, they discovered many new elements and developed several processes that chemists still use today.

### **ROBERT BOYLE**

The first person to use science to understand the elements was the Irish scientist and inventor Robert Boyle. He pursued science through reason, and in the 1660s he performed the first chemistry experiments to show that much of what the alchemists believed was wrong.



# Chemical discoveries

### Humphry Davy

In the early 19th century, the English scientist Humphry Davy discovered several new metals. He used a revolutionary process called electrolysis, in which electric currents split chemical compounds into their elements. Davy discovered a total of nine new elements, including magnesium, potassium, and calcium.

The ancient concept of four elements – earth, water, fire, and air – expanded to a belief that every substance on Earth was made from a mixture of these elements. However, many substances including mercury, sulfur, and gold did not fit this idea. Over the last 300 years, chemists have followed a long series of clues to reveal the true nature of elements, their atoms, and what happens to them during chemical reactions.

### **Pioneering chemists**

Introduction

Many of the first breakthroughs in chemistry came in the 1700s, from investigations into the composition of air. Chemists such as Joseph Black, Henry Cavendish, and Joseph Priestly discovered several different "airs", which we now call gases. They also found that the gases could react with solid substances, which they called "earths". These discoveries began a journey that revealed that there were dozens of elements, not just four. Today, scientists have identified 118 elements, but more may be discovered in time.

### Antoine Lavoisier

In 1777, the French scientist Antoine Lavoisier proved that sulfur was an element. This yellow substance was familiar for thousands of years, but Lavoisier performed experiments to show that it was a simple substance that could not be divided up any further. In the same year, he also found out that water was not an element, but a compound of hydrogen and oxygen.

### **JOHN DALTON**

Like many scientists of his day, the English scientist John Dalton already believed that matter must be made of tiny particles. In 1803, he began to think about how these particles might join together. He came to realize that there are different particles for every element, and that the particles of one element all have the same mass. He also realized that the particles of different elements combine in simple proportions to make compounds. So, for example, the particles of the elements carbon and oxygen can combine to make carbon monoxide. He suggested that during a chemical reaction, the particles rearrange to make compounds. He formulated the first modern theory of atoms

ELEMENTS Strontian Baryces Iron Zinc Oxygen Coppe Lead Silver Gold Platina Mercuri

Dalton's table of elements

### Jacob Berzelius

In the early 1800s, the Swedish doctor Jacob Berzelius investigated chemicals in rocks and minerals. He found two minerals that contained new elements. He named these elements cerium (after Ceres, the dwarf planet) and thorium (after Thor, the Viking god of thunder). Berzelius also invented a system of using symbols and numbers that chemists still use to identify elements and compounds today.

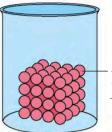


Chunk of pure cerium

Pure caesium inside a sealed container

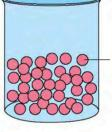
### States of matter

Elements can exist in three states of matter: solid, liquid, and gas. At room temperature, most elements are solids, 11 are gases, and only two are liquids. However, elements can change from one state into another. These changes don't alter the atoms of these elements, but arrange them in different ways.



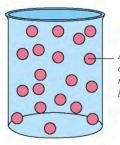
A solid keeps its shape and has a fixed volume.

In a solid, all the atoms are attracted to each other and locked in position.



A liquid takes the shape of its container, but its volume remains fixed.

In a liquid, the atoms begin to move around as the attraction between them weakens.



A gas will fill any container, no matter how large or small.

In a gas, the atoms are weakly attracted to each other, so they all move in different directions.

### **Robert Bunsen**

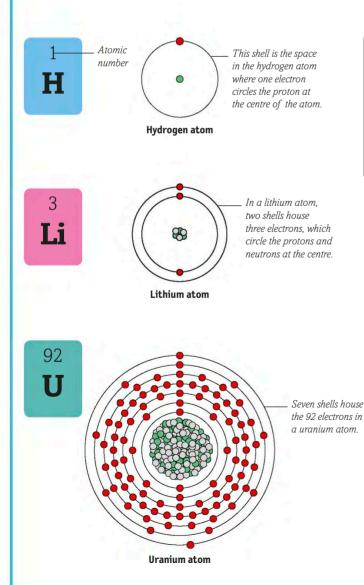
The German chemist Robert Bunsen is best known for inventing a gas burner that is often used in laboratories. In the 1850s, Bunsen used such a burner – which produced a hot, clean flame – to study the unique flame colours produced by different elements. When an unknown substance made bright blue flames, he named it caesium, meaning "sky blue".

## Inside an atom

An atom is the smallest unit of an element. Atoms are too small to see (even with the most powerful microscopes) but they are everywhere. They consist of smaller particles called protons, neutrons, and electrons. Every element has a unique number of protons.

### What's the atomic number?

The number of protons in an atom of an element is called the atomic number. The atomic number of an atom identifies the element it belongs to. Every atom also has an equal number of electrons. For elements found naturally on Earth, hydrogen has the smallest atomic number (1), while uranium atoms have the highest atomic number (92).



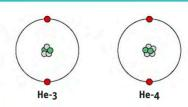
Electron > The tiny, negatively charged particles in an atom are called electrons. They are involved in the way the atoms of an element react and form bonds with the atoms of other elements.

> **Shell >** The electrons in an atom move around the nucleus. They are arranged in layers called shells. When reacting with each other, atoms tend to fill up their outer shells to become more stable.

**Neutron** As its name suggests, neutrons are neutral particles, which means they do not have an electric charge. A neutron weighs the same as a proton, and much more than a electron.

**Proton >** Protons have a positive electric charge. This charge attracts the negatively charged electrons, holding them in place around the nucleus. Because each proton's charge is cancelled out by the equal charge of an electron, the atom has no overall charge, and is therefore neutral.

### Atomic facts



### Isotopes

While every element has a unique number of electrons and protons in its atoms, the number of neutrons can vary. These different forms are called isotopes. For example, helium has two isotopes: one contains three neutrons (He-3), the other has four (He-4).




Electromagnet attracts metal pieces

### Electromagnetism

Atoms work like tiny magnets. A force called electromagnetism holds them together. It makes particles with opposite charges, such as protons and electrons, attract each other. Those with similar charges repel each other. A magnet is an object in which the magnetic forces of the atoms attract and repel other objects. An electromagnet develops magnetism when an electric current runs through it.

### **ATOMIC PIONEERS**

During his atomic research in the early 20th century, Sir Ernest Rutherford, a New Zealand scientist, expanded our understanding of the structure of atoms. He discovered protons and proved that they were located in an atom's nucleus.



Sir Ernest Rutherford

Introduction

**Nucleus >** The central core, or nucleus, of an atom is made up of protons and neutrons. Nearly all the mass of the atom is packed into the nucleus, and this gives every element a unique atomic mass.

# Periodic table of elements

The periodic table is a useful way of organizing the elements. It arranges the elements in order of their atomic number, which is the number of protons in the nucleus of an atom, and is unique to every element. The table also divides the elements into rows, called "periods", and columns, called "groups". Dmitri Mendeleev, the chemist who devised the table, arranged the elements based on the similarity of certain physical and chemical properties.

19 <b>K</b> 39.098	20 <b>Ca</b> 40.078	21 <b>Sc</b> 44.956	22 <b>Ti</b> 47.867	23 <b>V</b> 50.942	24 <b>Cr</b> 51.996	25 <b>Mn</b> 54.938	26 <b>Fe</b> 55.845	27 <b>Co</b> 58.933	28 <b>Ni</b> 58.693	29 <b>Cu</b> 63.546	30 <b>Zn</b> 65.39
37 <b>Rb</b> 85.468	38 <b>Sr</b> 87.62	39 <b>Y</b> 88.906	40 <b>Zr</b> 91.224	41 <b>Nb</b> 92.906	42 <b>Mo</b> 95.94	43 <b>Tc</b> (96)	44 <b>Ru</b> 101.07	45 <b>Rh</b> 102.91	46 <b>Pd</b> 106.42	47 <b>Ag</b> 107.87	48 <b>Cd</b> 112.41
55 <b>Cs</b> 132.91	56 <b>Ba</b> 137.33	57-71 <b>La-Lu</b>	72 <b>Hf</b> 178.49	73 <b>Ta</b> 180.95	74 <b>W</b> 183.84	75 <b>Re</b> 186.21	76 <b>Os</b> 190.23	77 <b>Ir</b> 192.22	78 <b>Pt</b> 195.08	79 <b>Au</b> 196.97	80 <b>Hg</b> 200.59
87 <b>Fr</b> (223)	88 <b>Ra</b> (226)	89-103 <b>Ac-Lr</b>	104 <b>Rf</b> (261)	105 <b>Db</b> (262)	106 <b>Sg</b> (266)	107 <b>Bh</b> (264)	108 <b>Hs</b> (277)	109 <b>Mt</b> (268)	110 <b>Ds</b> (281)	111 <b>Rg</b> (272)	112 <b>Cn</b> 285
The actinides and the lanthanides are placed between the alkaline earth metals and the transition metals, but have been moved below to give them more space.		ed th on	57 <b>La</b> 138.91	58 <b>Ce</b> 140.12	59 <b>Pr</b> 140.91	60 <b>Nd</b> 144.24	61 <b>Pm</b> (145)	62 <b>Sm</b> (150.36)	63 <b>Eu</b> 151.96	64 <b>Gd</b> 157.25	65 <b>Tb</b> 158.93
		ve	89 <b>Ac</b> (227)	90 <b>Th</b> 232.04	91 <b>Pa</b> 231.04	92 <b>U</b> 238.03	93 <b>Np</b> (237)	94 <b>Pu</b> (244)	95 <b>Am</b> (243)	96 <b>Cm</b> (247)	97 <b>Bk</b> (247)

1

Η

1 0079

3

Li

6.941

11 **Na** 

22,990

4

Be

9.0122


12

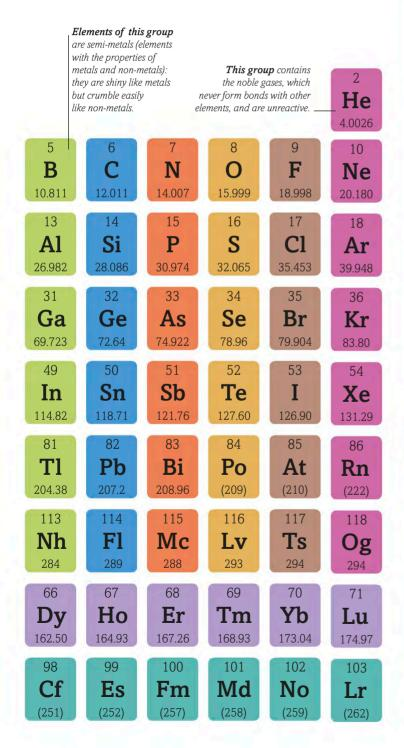
Mg

24 305

Introduction

### KEY

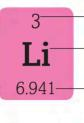




### Reading the table

### Element symbol

Every element has a unique symbol of one or two letters. These symbols ensure that scientists who speak different languages do not get confused while describing the same element.



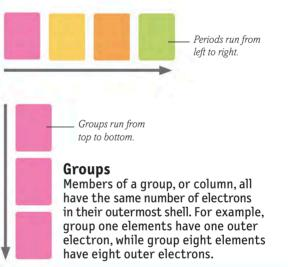
*The atomic number is the number of protons in the nucleus of this element's atoms.* 

The first letter of a symbol is always a capital, but the second is lower case.

The atomic mass number is the average of all the atoms of the element. It is not a whole number because there are different isotopes (forms) of each element, each with a different number of neutrons.


### Periods

Elements in the same period, or row, have the same number of electron shells in their atoms. So elements in period one have one electron shell, while those in period six have six electron shells.



### DMITRI MENDELEEV

The periodic table was developed by the Russian chemist Dmitri Mendeleev in 1869. Others had tried before, but his table was periodic, or repeating, because the characteristics of elements follow a pattern. The table was incomplete as some elements had not yet been discovered. However, Mendeleev predicted the positions of the missing elements, and was proved right when they were finally isolated many years later.



### **Explosive reaction**

In this chemical reaction, pure lithium reacts with air to make the compound lithium oxide. It takes energy to break the links between the lithium atoms and then make bonds with oxygen in the air. Reactions need energy to begin, but they often produce energy as heat and light.



**1**. This piece of pure lithium is placed on a surface and is exposed to the air.

**2**. A gas torch is used to heat the lithium, and in just a few seconds it turns red, which is a typical colour for this metal when it becomes hot.

**3**. Very quickly, the lithium catches fire. The white areas forming here are the compound lithium oxide, which is a combintion of lithium and oxygen.

## Reactions and uses

The elements can combine in different ways to make 10 million compounds, possibly more. As well as learning about the physical and chemical properties of elements, chemists also want to find out how and why certain elements react with each other to form compounds. Chemical reactions are happening all the time. During a reaction, substances change into new substances. The bonds that hold them are broken and then remade in a different combination.



### **Mixtures**

A mixture is a combination of substances that can be separated by physical means, such as filtering. It is not the same as a compound, where the ingredients are connected by bonds and can only be separated using a chemical reaction. Mixtures can be classified as solutions, colloids, and suspensions.



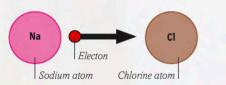
Solution In this mixture, a substance is completely and evenly mixed, or dissolved, into another substance. Seawater is a solution.



**Colloid** This mixture contains unevenly spread particles and clusters that are too small to see. Milk is a colloid.

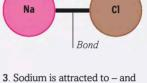


Suspension This type of mixture consists of large particles of one substance floating in another substance. Muddy water is a suspension.



Na<sup>+</sup> The sodium ion is positive.





1. A sodium atom donates one electron to a chlorine atom. This gives both atoms full outer electron shells. **2**. These are now charged atoms known as ions. The sodium ion has a positive charge and the chlorine ion has a negative charge.

rge and the forms a bond with – chlorine, forming a molecule of the compound sodium chloride.



### Reactions in the real world

Chemical reactions happen all around us. There are reactions when we cook, take medication, or breathe. The image above shows a rusty iron ship. Over time, the element iron develops this red, flaky layer when it reacts with oxygen present in water or air to form the compound iron oxide – more commonly known as rust.

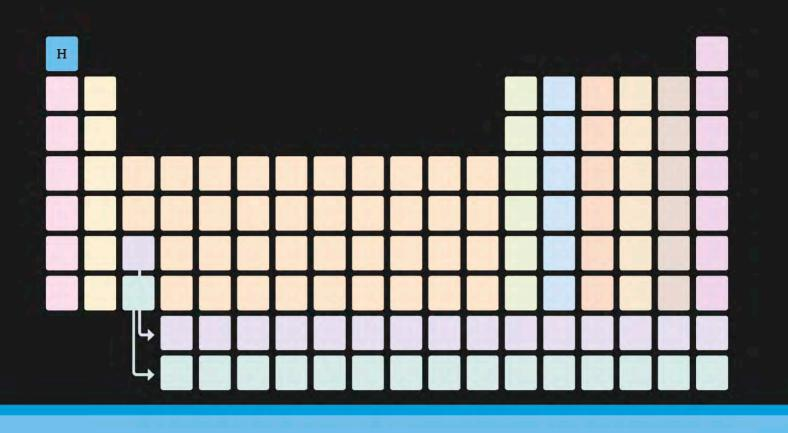
### Forming compounds

There are two kinds of bonds formed between elements during a chemical reaction. In an ionic bond, such as in sodium chloride (above), one atom gives away its electron(s) and another accepts them. This results in each having full outer electron shells. The other type is called covalent bonding. In this, atoms sit together and share their electrons so they both have full outer shells.

> As lithium burns in air, it becomes lithium oxide.



Pure hydrogen (H) fills this glass sphere, and produces a purple glow when electrified.



### Hydrogen

The first element, hydrogen (H), is located above the alkali metals in the first column of the periodic table. However, because it is so different to the elements below it, hydrogen is not included in their group. This gas has the simplest atoms of any element with one electron and one proton. It is highly reactive and forms compounds with all kinds of other elements.



Atomic structure A hydrogen (H) atom has one electron moving around a nucleus consisting of a single proton.



Physical properties Hydrogen gas is the lightest material in the Universe. Pure hydrogen is rare on Earth, as it escapes quickly from the atmosphere into space.

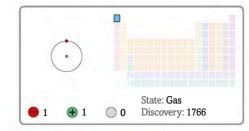



Chemical properties Hydrogen is highly flammable. It forms compounds with both metals and non-metals.



Compounds The most common hydrogen compound is water. Acids are compounds that contain hydrogen.

### Hydrogen





The Orion Nebula

The Sun



This gaseous stellar nursery is giving birth to thousands of stars.

Hydrogen gas is trapped inside this glass sphere, and gives off a purple glow when electrified.



Three quarters of this planet is made up of layers of gaseous and liquid hydrogen.

Water

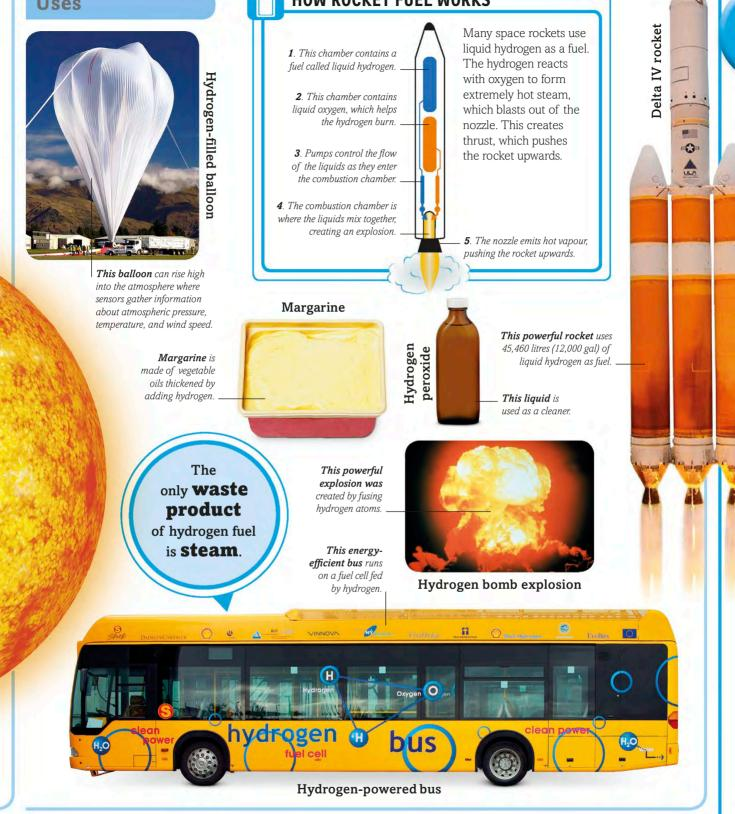


Each water molecule has two atoms of hydrogen and one of oxygen.

Hydrogen is the first member of the periodic table because it has the simplest atoms of all elements: they contain just one proton and one electron. Pure hydrogen is a transparent gas. The biggest planets, such as Jupiter, are vast balls of hydrogen mixed with other gases, such as helium and methane. On Earth, hydrogen is commonly found in **water**. Although it is rare in Earth's atmosphere, hydrogen is the most common element in the Universe. Stars, such as the **Sun**, contain large amounts of hydrogen. At the centre of a star, atoms of




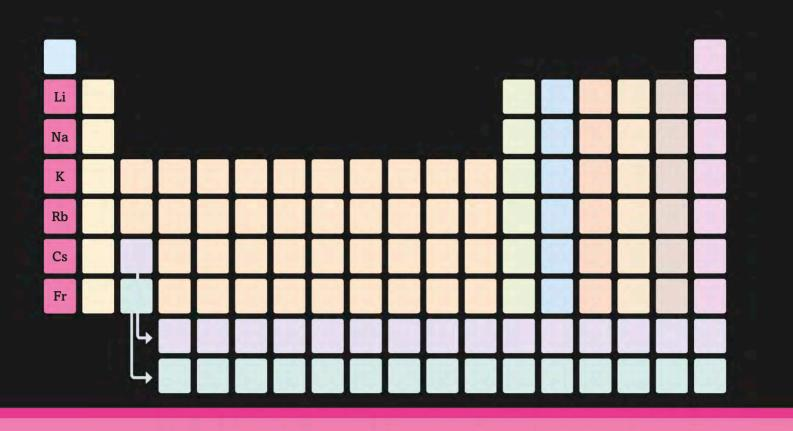




this element are fused together, releasing heat and light. New stars form inside **nebulae** – such as the Orion Nebula. They are clouds of hydrogen gas that slowly collapse in on themselves. Hydrogen gas is the lightest element of all, and much lighter than air. This is why hydrogen-filled balloons

can fly higher than air-filled ones. Supercold liquid hydrogen is used as **rocket** fuel. Atoms of hydrogen fuse together to produce a lot of energy in hydrogen bomb explosions. Pure hydrogen is also a clean energy source used to power some buses and cars.





### Alkali Metals

After hydrogen (H) – which is in a group of its own – the first column of the periodic table contains the alkali metals. This group gets its name from the way the elements react with water. These vigorous reactions always produce acid-attacking compounds called alkalis. None of the alkali metals are ever found in a pure form in nature. The first three metals are common in many minerals, while the last three are rarer.



Atomic structure The atoms of all alkali metals have just one electron in their outer shell. Alkali metal atoms are among the biggest of all atoms.




Physical properties These metals are soft enough to be cut with a knife. They are all silvery and very shiny when clean.

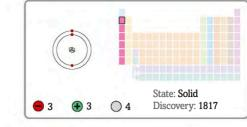


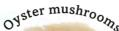
Chemical properties Alkali metals are highly reactive. They form bonds with other elements, giving away their single outer electron.



Compounds These metals react with water to form compounds called hydroxides. They react easily with halogens to form salts, such as sodium chloride.







This water contains

Drinking water

Shiny pure lithium

becomes dull when it is exposed to air.

tiny amounts of dissolved lithium minerals.

> These mushrooms absorb lithium from the soil.

> > Pale quartz

> > > Prawns and other shellfish absorb lithium from seawater.

Prawn

Petalite

Grey-white crystals

Lithium is the the lightest of all metals: in fact, it can easily float on water. Pure lithium is very reactive and exists in nature only in minerals, such as lepidolite and petalite. Many lithium minerals dissolve well in **water**, and the world's seawater

Bar of pure lithium refined in a laboratory

Purple crystals

containing lithium

contains millions of tonnes of dissolved lithium. Lithium is found in many foods, such as mushrooms, prawns, nuts, and seeds. It also has many everyday applications. Glass composed of lithium is resistant to heat and is used in scientific equipment, such as mirrors inside



**telescopes**. The main use for lithium is in rechargeable batteries. Lithium-ion batteries are small but powerful, so they are ideal for **smartphones** and tablet computers. Larger lithium batteries can power **electric cars**, which are less polluting than petrol-powered ones. A soapy compound called lithium stearate is used to make **grease**, which helps automobile engines run smoothly. This element also forms hard ceramics that are used to produce strong **artificial teeth**. Lithium compounds are used in some medicines as well.



State: Solid 0 12 Discovery: 1807 11

**Forms** 

This sodium-rich mineral is an example of a zeolite, a mineral with tiny holes that can trap gases

Pure halite ct 4stars

Clinoptilolite

Polished gemstone made of the mineral sodalite

Sodalite cabochon

The thick, white crust covering this salt flat contains sodium chloride and other salts.

holding pure sodium has Cube-shaped the metal from reacting transparent crystals

Salar de Uyuni, Bolivia

### Everyday salt contains lots of sodium.

Although abundant on Earth, sodium is never found in its pure form naturally: it forms compounds with other elements. Sodium chloride, which also contains chlorine, is the most common sodium compound. It is also known as the mineral

halite, and it is what makes seawater salty. Other sodium minerals include **sodalite**, a soft blue stone that can be shaped and polished. Pure **sodium** is soft enough to be cut with a knife. It reacts with oxygen in the air, forming a compound called sodium oxide, and bursts

This glass case

no air in it, to prevent

with oxygen in air.

Soft, shiny metal

Laboratory sample of pure sodium in an airless vial




into flames when in contact with water. Sodium compounds in **fireworks** burn with a yelloworange colour. In ancient Egypt, crystals of sodium compounds were used to preserve dead bodies as **mummies**. Another useful compound is sodium bicarbonate, or **baking soda**, which makes dough rise by releasing bubbles of carbon dioxide. When refined, sodium chloride, or **common salt**, has several uses. It makes ice melt so it is used in salty grit added to slippery, frozen roads. This helps **de-ice** them to make them safer. It is also an important seasoning for meals.



**SALT FLATS** Hundreds of artificial ponds dot the hillside near the small town of Maras, high in the Andes of Peru. The ponds fill with water from a stream that runs down from the nearby mountains. In the sunshine, the water evaporates, leaving behind a thick salt crust that can be collected. The people of Maras have been gathering salt in this way for at least 500 years.



The salt forms part of rocks deep underground before it is dissolved by the stream and flows into the pools. Evaporation can also be used to collect salt from seawater or other salty water sources (known as brines). Today, however, most of the world's salt comes from underground mines containing thick layers of salt that are a result of ancient seas drying out. Over millions of years, that dry salt has become buried under dense layers of rocks. This so-called "rock salt" is sometimes unearthed using excavators. At other mines, it is washed out by piping in warm water, which dissolves the salt. The brine is then pumped up to the surface for evaporation.



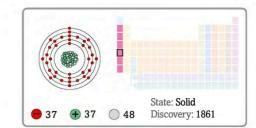
**Potassium was first found in the dust of burnt plants**. It was discovered by Sir Humphry Davy when he experimented with **potash** – a mixture of substances made from the ash of burnt plants soaked in water. The name potassium comes from potash but the

element's chemical symbol, K, is taken from *kalium*, a Latin word for "ash". Potassium is never found pure in nature, but is present in minerals such as **aphthitalite** and **sylvite**. Potassium is vital for the human body, helping muscles and nerves work properly. For this, we rely on



**potassium-rich food**, such as bananas, root vegetables, and avocados, which contain potassium chloride. In tiny amounts, this compound can enhance flavours, as it does in **soda water**. It is also a healthy alternative to sodium chloride, or common salt, and an important ingredient in **saline drips** for rehydrating patients who are seriously ill. Potassium nitrate is a compound of potassium, oxygen, and nitrogen, and is found in **gunpowder** and **toughened glass screens** for mobile phones.

### Rubidium



**Forms** This soft mineral contains up to 3.5% rubidium. Pale, vaporatory sample of pure airless vial Leucite waxv mineral epidolit Rollucite Rubidium makes up only about 1 per cent of this mineral. This glass case contains pure rubidium, preventing it from coming into contact with air and catching fire. This ore contains caesium and rubidium.

**Rubidium was named after the Latin word** *rubidius,* **meaning "deepest red"**. This refers to the red-coloured flame it produces when burned. This highly reactive element ignites on contact with air. On contact with water, it reacts vigorously, producing hydrogen gas and a lot of heat. Rubidium is not often concentrated in particular minerals, but instead is spread in small amounts through a wide range of minerals, such as **leucite** and **pollucite**. The pure metal is sourced mainly from the mineral **lepidolite**. Another mineral called rubicline has even more



rubidium in it but is very rare. Rubidium atoms are sensitive to light and can be used in photoelectric cells (devices that convert light energy into electricity) and **night-vision equipment**. This element has radioactive forms, which can be used to measure the age of rocks. When injected into a

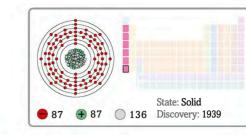
patient's body, rubidium targets tumours, which show up clearly on **PET (positron emission tomography) scans**. Rubidium is also used by light-sensitive electronics called **photomultipliers**, and in making **insulators** for high-voltage cables and some special types of glass.



As the most reactive metal on Earth, caesium explodes into flames if in contact with air or water. Therefore, **pure caesium**, is stored in a sealed glass tube from which all the air has been sucked out. This element is rare, and most of it is extracted from the mineral **pollucite**. Its name

means "sky blue" and refers to the colour of caesium's flame when burning. Caesium is used in **atomic clocks**, which measure time down to a billionth of a second. These clocks are so accurate that they would gain or lose no more than one second every 300 years.

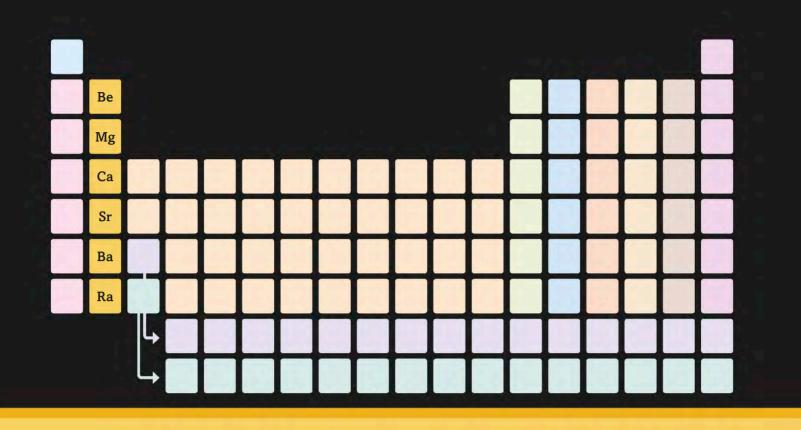
# Fr Francium





**Francium is the rarest natural element on Earth**. Scientists think there may be just 30 g (1.1 oz) of francium in Earth's rocks. Francium atoms are created when radioactive elements break down. Francium can be extracted from radioactive ores such as **thorite** and **uraninite**, both of which contain tiny amounts of this element. Even so, to date the largest sample of the metal made contained only 300,000 atoms, and lasted only a few days. Francium has no known uses outside of research.





## Alkaline Earth Metals

This group is a collection of reactive metals that were discovered as compounds inside common minerals in Earth's crust. Most of these minerals – known in the past as "earths" – are alkaline (alkali-producing), and this is how the group got its name. All alkaline earth metals were first purified in the 19th century.



Atomic structure The alkaline earth metals have two electrons in their outermost electron shell. Radium (Ra) is the most radioactive member.



Physical properties All members of this group are soft and shiny when pure. They are solid at room temperature.



**Chemical properties** These metals are similar to the alkali metals, but not as reactive. Except for beryllium (Be), all alkaline earth metals react with hot water or steam.



**Compounds** These elements form compounds with non-metals by losing their outermost electrons. Several compounds are found in teeth and bones.

## Be Beryllium

**Forms** 

**This mineral** can also be brown, green, or orange.

**Alkaline Earth Metals** 

These crystals have or sample of sample of this pale blue colour due to iron impurities. Beryllium is found in more than 30 kinds of mineral. Chrysoberyl

> Lightweight metal

State: Solid

Discovery: 1797

05

Aquamarine

This widely used element gets its name from the Greek word *beryllos*, after which the mineral beryl is also named. Beryllium is the lightest of the alkaline earth metals, but it does not share many of the group's properties. For example, it does not react with water and is much harder than the other metals in its group. Two common beryllium minerals are **chrysoberyl** and beryl. Beryl has different forms, such as **aquamarine** and emerald. Beryllium is useful in many ways. For example, some military **helicopters** use windows made

**Alkaline Earth Metals** 

### Uses

Apache attack helicopter Beryllium alloy window

Fire sprinkler



delivers beams of protons into this device.

This beryllium pipe

LOUIS NICOLAS VAUQUELIN

Beryllium was discovered in 1798 by the French chemist Louis Nicolas

Vauquelin. He extracted

the pure metal from

emerald, which is a valuable green form of the mineral beryl. He had already discovered the element chromium, which is also found in emerald and gives it its green colour.

These beryllium mirror

segments will not contract

Airbag

in the cold of space.



This beryllium disc can withstand higher temperatures

than a disc made of aluminium.

This airbag is triggered by a

sensor that contains beryllium



James Webb Space Telescope

### 10011000000

of beryllium-rich glass to shield optical sensors to aid pilots flying at night or through fog. Objects made of this metal keep their shape well and hardly expand or contract if the temperature changes. This makes beryllium useful in valves for fire sprinklers and car

sensors that trigger **airbags**. NASA's **James** Webb Space Telescope will use a large beryllium mirror that is light and strong. Beryllium is also used to make brake discs for racing cars. Alloys of beryllium and copper are used in springs as well.



carbonate.

Magnesium was named after Magnesia in Greece. This element largely exists deep inside Earth's mantle, but it can also be found in seawater and many minerals in our planet's crust, including **serpentine**. Another mineral, **dolomite**, is also a source of **pure magnesium**.

Magnesium has many important applications. Alloys of magnesium are not only strong, but also lightweight, so are used in a range of objects, from **car wheels** to **cameras**. For centuries, many naturally occurring magnesium minerals have been used in traditional medicines.



Magnesium carbonate, or **magnesia**, reacts with acid in the stomach to settle indigestion. Heating magnesia produces magnesium oxide, which is one of the ingredients in **cement**. Magnesium compounds are also used in **fireworks**, and they burn hot with a white flame. Salts composed of magnesium, called **Epsom salts**, named after the place in England where they were first mined, work as a muscle relaxant. Magnesium silicate, known as **talc**, is a soft mineral used in body powders.



The most abundant metal in the human body, calcium is also the fifth most common element on Earth. It appears in many minerals: calcite and aragonite are made of a compound of calcium and carbon called calcium carbonate. Bones in animal skeletons contain the compound calcium phosphate. The hard, outer layers of many other animals, such as the **shells** of sea snails, are made of calcium carbonate. Calcium is very important in our diet. We get calcium by eating **calciumrich food**, including dairy products, green



Oranges are also a good source of calcium, and most orange juices have extra calcium added to them. **Antacid tablets**, used to settle indigestion, contain calcium carbonate. This compound reacts with acid in the stomach. Calcium compounds are also common in construction materials. Plasterboard, which is used to make walls smooth, **writing chalk**, and **Plaster of Paris** are all made from the mineral gypsum. Calcium oxide is an important ingredient in cement and helps turn it into hard concrete.



**FLY GEYSER** The multicoloured Fly Geyser in the Black Rock Desert of Nevada, USA, is made from a mound of calcium carbonate rock. Such mounds and pools are made naturally in many other places where springs gush out warm, calcium-rich waters. The amazing colours of the rocks are caused by algae and bacteria that live in this water.



Fly Geyser is not a natural wonder. It was made by accident in 1964 when engineers were drilling a well to find a source of hot water. They did find a small reservoir of water that is heated by volcanic activity deep beneath the surface, but they chose to cap the well and look elsewhere. Eventually, the hot water broke through, creating a natural fountain, or geyser. Over the decades, the calcium deposits have slowly built up. The central mound is now 1.5 m (5 ft) tall and nearly 4 m (13 ft) wide. The scalding water that gushes out can reach a height of 1.5 m (5ft).



**Strontium was discovered in 1791 in a mineral found near the Scottish village of Strontian**. The mineral burned with a bright crimson flame, and Scottish chemist Thomas Charles Hope studied it and found that it contained a new element. This mineral was called **strontianite**, and it is the main ore of strontium. **Pure strontium** was first extracted by British chemist Humphry Davy in 1808, who conducted an experiment using electricity to obtain the element from the mineral. Strontium was once used in television screens, but today

#### Uses

Glazed ceramic



Lights in

unmanned buoys can be powered by radioactive strontium.

Navigation The bowl's smooth buoy

*Strontium burns* in air with a bright red colour.

*finish* is due to strontium oxide.



Flare

### **GENERATING ELECTRICITY**

A radioactive form of strontium, called an isotope, can be used to produce electricity. A radioisotopic thermoelectrical generator (RTG) converts heat from the element into electricity for use in spacecraft.

Radiator fin prevents the RTG from overheating.

A thermocouple is a device that converts heat from the radioactive metal into electricity.

Inside the capsule, atoms of radioactive strontium break down into those of lighter elements and produce heat.

RTG is insulated to stop radioactivity from leaking out.

Strontium compounds in some toothpastes provide relief from pain.

Unmanned

radar stations

run on electricity produced using a

form of strontium called strontium-90.

Magnets inside this loudspeaker contain strontium.

Loudspeaker



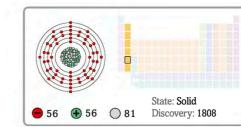
Toothpaste for sensitive teeth

Weather radar station



there are fewer uses for it. Strontium oxide in pottery and **ceramic** glazes creates distinctive colours, while strontium carbonate produces a red colour in **flares** and fireworks. Magnets that contain iron oxide can be made stronger by adding strontium to them. These strong magnets are used in **loudspeakers** and microwave ovens. Strontium chloride is added to some kinds of **toothpaste**, while radioactive strontium is a source of electricity for **radar stations** in remote places where there are no power lines or fuel supplies.

## 56 **Barium**



#### **Forms**



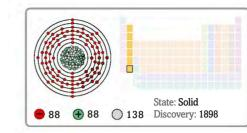
Barium is named after the Greek word barys, which means "heavy", because barium and its minerals are dense. The pure form of this element was first discovered in 1808 by the English chemist Humphry Davy, who extracted it from an oxide of barium. This

does not exist in nature. Davy obtained it by heating the mineral witherite. Today, the main source of barium is barite, a mineral of sulfur that forms in deserts and in rock deposits that come into contact with hot water. A rarer mineral called **benitoite** also contains barium. The



element is used in **spark plugs** to make them produce more powerful sparks and is added to **glass** to increase its shine. Barium compounds are added to some types of clay used for making **pots** and vases. In oil wells, barium compounds are added to drilling fluids to increase their density. Doctors make use of barium's density by giving patients a solution of barium compound to swallow, before taking **X-rays** of their digestive system. The barium makes the soft digestive organs denser, allowing them to be seen clearly with an X-ray machine.

## Radium



B

Forms

*This ore* contains just 0.7 g (0.02 oz) of radium in every 1,000 kg (2,205 lb) of rock.

> In **100 years** time, only 4% of the radium atoms in this watch would have broken down.

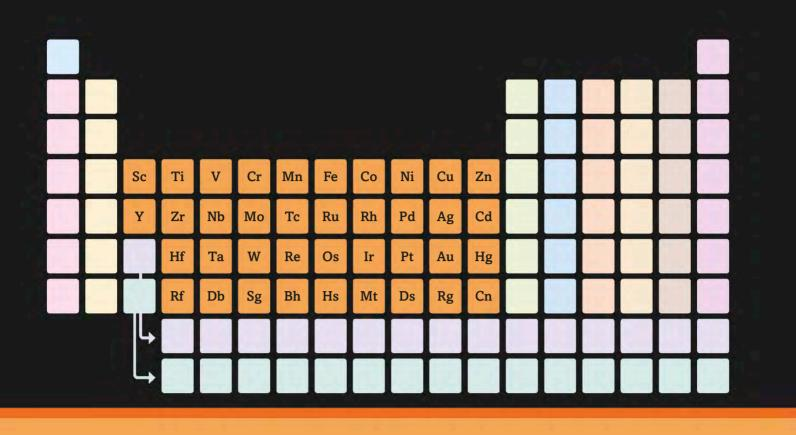
**Radium is the only radioactive member** of the alkaline earth metals. It is also the rarest element in this group, and forms in small amounts when the atoms of more common metals – such as uranium and thorium – break down. Radium atoms do not survive for long,

with most of them quickly decaying into radon, a radioactive noble gas. This element is highly dangerous and is rarely used today. However, in the early 20th century, radium compounds were in common use. Luminous paints, like those used to make **watch dials** 



glow in the dark, were created using radium. People working with this paint often became ill, especially with cancer, because the radiation produced by radium damages DNA. Nevertheless, until the 1940s, many people thought radium's radioactivity made them stronger, not weaker. They injected themselves with **vials containing a radium compound**, believing it gave them an energy boost. They also thought that creams and **cosmetics** with radium in them made the skin healthier, even though they did exactly the opposite.





## **Transition Metals**

This is the largest set of elements in the periodic table. This block of metals contains useful elements, such as gold (Au), iron (Fe), and copper (Cu). Many of these metals are easy to shape. The fourth period of the block – from rutherfordium (Rf) to copernicium (Cn) – are artificial and do not occur in nature. They were created by scientists in laboratories.



Atomic structure Most transition metals have two outer electrons, but a few, such as copper (Cu), have just one.



Physical properties These elements are generally hard and dense metals. Mercury (Hg), the only element that is liquid at room temperature, also belongs to this group.

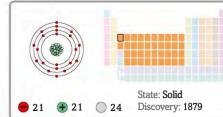


Chemical properties Transition metals are not as reactive as alkali and alkaline earth metals. However, they form many varied and colourful compounds.



Compounds Many compounds of transition metals are brightly coloured. These metals are often used in alloys, such as brass and steel.

# Scandium



*These crystals* contain only tiny

amounts of scandium.

**Transition Metals** 


**Forms** 



Greasy texture

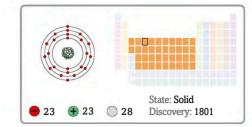
A soft and lightweight metal, scandium is similar to aluminium. It is spread so thinly in Earth's rocks that it is very difficult to collect a large amount of this element. Scandium is only used for specialist applications. Its main ores are the minerals **gadolinite** and **euxenite**, which

also contain small amounts of many other rare metals, such as cerium and yttrium. Scandium mixed with aluminium makes a strong alloy, which is used in lightweight equipment for sports, such as **lacrosse**, and to make highspeed jets, such as the **MiG-29**.



Named after the Titans, a race of mythic Greek gods, titanium is a silvery metal. It is as strong as steel but much lighter, and it is not corroded by water or chemicals. This strong metal also makes excellent protective shields in **body armour**. Titanium is commonly used to prepare titanium dioxide, a compound of titanium and oxygen that is used in paints and **sunscreen**. Titanium is not toxic so it can be used to make medical implants, such as artificial **hip joints**. **Wristwatches** made with titanium alloys are light and strong.

## 23 **Vanadium**



Carnotite

Silvery

surface

**Transition Metals** 

**Forms** 

Vanadinite

This mushroom contains high levels of vanadium.

FN agaric nushroom

This powdery yellow

source of vanadium.

amounts of vanadium. Laboratory sample of Laure vanadium crystals

crust contains tiny

These brittle crystals are the main

Uses

About 85% of all vanadium is used to toughen steel.

This knife has been strengthened by the addition of vanadium

Spanners


Tools made with alloys of vanadium and steel are durable.

Damascus Steel knife amounts of vanadium compounds to make a

without breaking. This hard, strong metal is easy to shape. Vanadium was first purified in 1869 by the British chemist Henry Roscoe. Today, it is commonly extracted from its ore vanadinite. Ancient metalworkers used tiny

Vanadium can be hammered and stretched

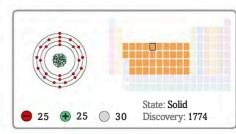
very tough substance called **Damascus Steel**. This was named after the capital city of Syria, where ironworkers made the world's sharpest swords. Vanadium is still used to toughen tools, such as **spanners** and knives.



**Chromium is named after** *chroma*, **the Greek word for "colour"**. Many minerals of chromium, including **chromite** and **crocoite**, are brightly coloured. An artificial form of crocoite, known as "chrome yellow", was once used in paints, but it was banned when scientists discovered it to be

poisonous. **Pure chromium** doesn't corrode easily, so it is combined with iron and carbon to produce **stainless steel**. Chromium also gives gemstones, such as **rubies**, their deep-red colour. Some **motorcycles** have chromiumplated bodywork, giving them a shiny finish.

# Manganese





Like magnesium, this element gets its name from the Greek region of Magnesia. There are many manganese minerals, including the colourful mineral **rhodochrosite**. The pure form of the metal is obtained mainly from the

ore pyrolusite. Pure manganese is dense,


hard, and brittle. This element is present in seawater as the compounds manganese hydroxide and manganese oxide, which have built up in layers over millions of years to form masses on the sea bed. The human body needs a tiny amount of manganese, which we can get



from mussels, nuts, oats, and pineapples. The applications of manganese include its use in strengthening steel, which is used in making **railway tracks** and tank armour. Certain **dry cell batteries** carry a mixture containing manganese oxide. Manganese compounds are also added to **petrol** and used to clean impurities from **glass** to make it clear or to give it a purple colour. In prehistoric times, the compound manganese dioxide was crushed to make the dark colours used in **cave paintings**.



Most of the iron on our planet is locked away in Earth's hot, molten core. This element is widely found in rocks worldwide, and almost 2.5 billion tonnes of iron is purified every year. Mineral ores rich in iron include **pyrite**. Other ores, including haematite, are used to extract **pure iron** in a process called smelting. **Iron-rich meteorites** – chunks of rock from outer space that crash to Earth – are one of very few sources of naturally pure iron. The human body uses iron to make haemoglobin, a substance in blood that carries oxygen around our body (oxygen helps



our cells produce energy for the body to work). Foods containing iron include meats and green vegetables, such as **spinach**. When pure iron comes into contact with air and water, it develops a flaky, reddish-brown coating called rust, which weakens the metal. In order to make iron tougher, tiny amounts of carbon and other metals, such as nickel and titanium, are added to it. This forms an alloy called steel, which is used to make **bolts** and strong **tractor** bodies, among other applications. Adding the element chromium to steel creates a stronger alloy called stainless steel.



**STEELMAKING** A stream of red-hot, liquid metal pours from a furnace at a steelmaking workshop. This is the end of a long process in which iron ore is transformed into steel, a tough alloy that is strong enough to make girders for supporting skyscrapers and bridges. The steel may even be moulded into car bodies, woven into superstrong cables for elevators, or turned into powerful magnets that can levitate maglev trains.




Steel is an alloy of iron that contains about two per cent carbon and some other elements. The carbon locks all the atoms together and prevents the metal from cracking. This makes steel harder than iron: it bends before it breaks and doesn't shatter easily. To make steel, iron ore is smelted in a blast furnace to remove its impurities, such as nitrogen, sulfur, or phosphorus. Other elements can be added to create different varieties of steel. For example, chromium in steel stops it from rusting, while manganese makes it harder. Adding silicon to steel can make the alloy more magnetic, while nickel makes it less brittle at extremely low temperatures.



Medieval German miners often mistook ores of cobalt for precious metals. When they tried to purify these, the arsenic gas released made them sick. This unwanted side-effect led to the name *kobold*, which is German for "goblin", a mischievous spirit. **Pure cobalt** is hard and shiny, and is added to steel and other alloys to make them stronger. Alloys containing cobalt are used in the blades of **jet engines** and in **artificial joints**, such as hip and knee joints. Cobalt is one of the few elements




that can be used to make a permanent magnet. Large **permanent magnets** are made from a tough alloy of cobalt, nickel, and aluminium, called alnico. A radioactive form of cobalt, called cobalt-60, is produced in nuclear reactors. This form is widely employed to **irradiate food**, a process by which food is exposed to a tiny dose of radiation to kill harmful germs. Cobalt can also produce a deep shade of blue: **cobalt blue paints** and dyes are formed by reacting aluminium with cobalt oxide.



Nickel is named after Old Nick, a demonic spirit from Christian lore that was believed to live underground. In the 18th century, German miners mistook a poisonous nickel mineral, now known as **nickeline**, for a copper ore. When this mineral failed to yield copper, they named it *Kupfernickel*, meaning "Old Nick's copper". Nickel is also found in other ores, such as **garnierite** and **pentlandite**. This element is one of the most useful metals, with a number of applications. Because **pure nickel** does not rust, it is used to coat objects to make



them look like silver – a trick still used to make inexpensive ornamental objects. Nickel is also mixed with copper to make an alloy called cupronickel. This is used as plating on **propellers** and other metallic parts of ships, as the alloy does not corrode in seawater. The same alloy is used in most of the world's silver-coloured **coins**. Nickel is used in the strings of **electric guitars**. This element is added to chromium to make an alloy called nichrome. Wires made of this alloy conduct heat very well, so are used in **toasters**.



Copper is a soft, bendy metal that is an excellent conductor of electricity and heat.

Although it is one of the few elements found pure in nature, most of it exists in ores such as **chalcopyrite**. Other copper minerals, such as **malachite** and azurite, are brightly coloured. Copper is the only metal that has a reddish colour in its pure form. **Pure copper** is mainly used as **wires** in electrical equipment. Copper wire wrapped around an iron core and then electrified helps create an **electromagnet**. Because they can be switched on or off, electromagnets can


<mark>68</mark>




be magnetic as and when they are needed. They can be much more powerful than normal magnets and can lift heavy objects. Pure copper does not rust, but it reacts with air over time to form a layer of grey-green copper carbonate called verdigris. This can be seen on copper statues, such as the **Statue of Liberty**. Copper is often mixed with other metals to produce tougher alloys. Bronze, a copper-tin alloy, is more durable than pure copper and has been used since ancient times. Brass, a copper-zinc alloy, is used in musical instruments, such as **trumpets**.



**COPPER WIRES** Not much thicker than a human hair, these copper wires are twisted together and woven into a tight bundle. One of the main uses for these wires is to shield a thicker copper wire that transmits a signal to a television. As the signal carries pictures and sounds in the form of electrical currents, the wires wrapped around it prevent interference from other electrical sources nearby.



Copper is a very good conductor of electricity, but not the best; silver is better. However, copper is more widely used because it is much cheaper to find and purify. Each year, about 15 million tonnes of pure copper is produced, and more than half of it is used to make electrical components, such as this mesh. Today, more than a billion kilometres of copper wiring is running unseen in power supplies, buildings, and electronics. Copper is now the most common electrical metal, but it has a long history. It was the first element to be refined from ores in large amounts about 7,000 years ago in the region that is now Iraq. Today, Bingham Canyon in Utah, USA, is the world's largest copper mine.




Zinc was used in India and China hundreds of years before the German chemist Andreas Marggraf identified it as a new element in the 18th century. This element is a rare transition metal that is never pure in nature, but is found in many minerals. The mineral **sphalerite**, containing zinc sulfide, is the major source of **pure zinc**. Another principal mineral, **hemimorphite**, contains zinc and silicon. Zinc is essential in our diet. We consume it from food such as cheese and sunflower seeds. Zinc compounds have a wide



range of applications. For example, a compound of zinc and oxygen called zinc oxide is used in **medical tape** and sunscreen. Zinc oxide can also be used to toughen the rubber used in **boots** and tyres. A compound of zinc and sulfur called zinc sulfide is used to make some

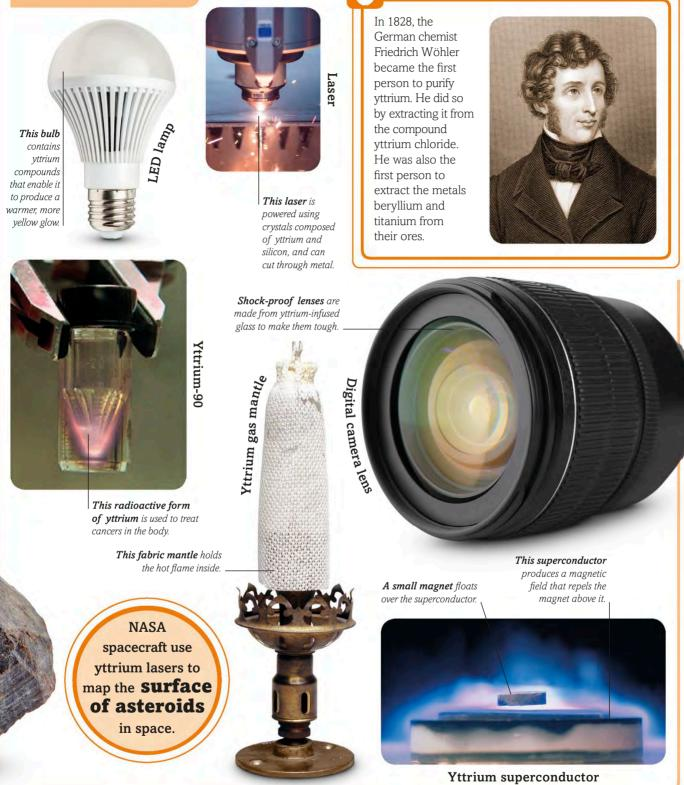
paints that glow in the dark. When pure zinc is exposed to air, the metal reacts with oxygen to form a protective layer of an oxide. This coating can prevent objects covered in zinc, such as **bridges**, from corroding easily.



The samples of rock brought back from the Moon by astronauts in NASA's Apollo missions contained higher levels of yttrium than rocks on Earth. This element is never found in pure form in nature, but small traces of it are present in many minerals, including

**xenotime** and **monazite**. Yttrium was discovered in a compound in 1794 by the Finnish chemist Johan Gadolin, but it wasn't isolated until 1828. Other yttrium compounds have since been found in vegetables, including cabbage, and in seeds of woody plants. In

### Uses



FRIEDRICH WÖHLER

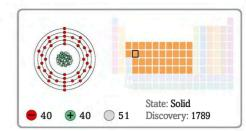
**LED lamps**, yttrium converts blue light to other colours. Many **lasers** use an artificial mixture of yttrium and aluminium inside a silicon-rich crystal called garnet. Powerful yttrium lasers are used for treating some skin infections, as well as by dentists during tooth surgery. A radioactive

form of this element has medical applications. Yttrium is added to the glass in a **camera lens** to make it tough. Yttrium compounds are also used in **superconductors** – materials that conduct electricity easily when cooled to very low temperatures.

75


**Transition** Metals

### 40 <sup>4</sup> Zirconium



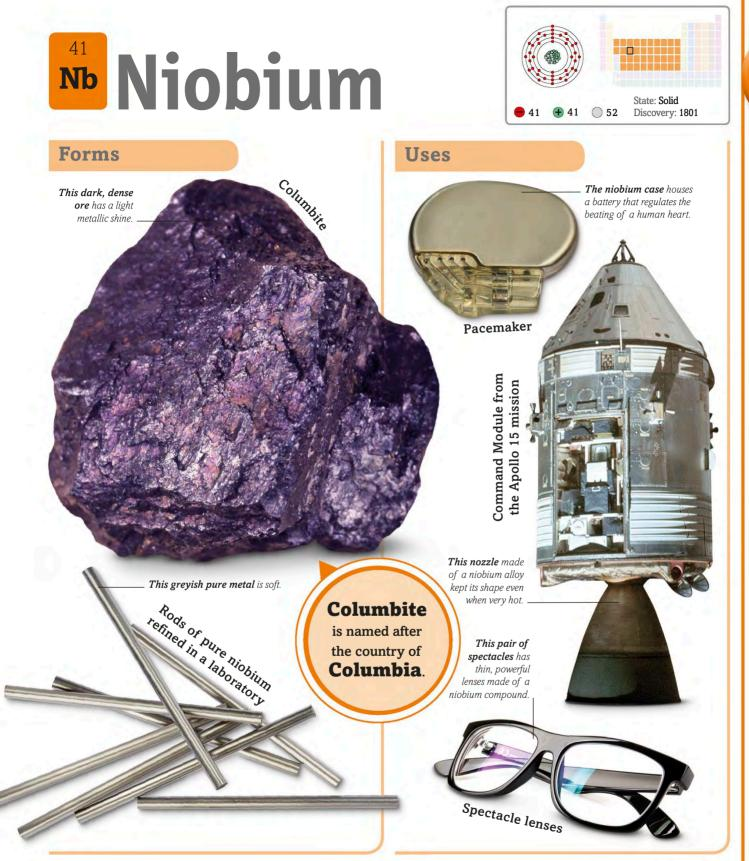
**Forms** 





This element is named after the mineral zircon, which means "golden" in Persian, a reference to the golden-brown colour of its crystals. The Swedish chemist Jacob Berzelius was the first person to isolate pure zirconium, in 1824. Today, however, the element is mostly used

in the form of the compound zirconium dioxide, or zirconia. Powdered zirconia is heated to produce a hard glass-like ceramic, which is used to create dental crowns and sharp ceramic knives. Powdered zirconia also forms sparkling zirconia crystals that look like diamonds.

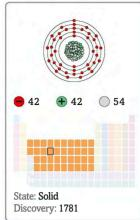


Niobium is so similar to the metal tantalum that the two were wrongly thought to be the same element for almost 40 years. The mineral columbite is the main source of this shiny metal. Niobium is not found naturally in its **pure form**. When extracted, it has many uses. As the element does not react adversely in the human body, it is used in implants, such as **pacemakers**. Niobium also does not expand when hot, so it is used to make parts of rockets, such as the one on the **Command Module** from NASA's Apollo 15 spacecraft that went to the Moon in 1971.

# Molybdenum



Molybdenum gets its unusual name from the Greek word *molybdos*, which means "lead". Miners once mistook molybdenite, a dark mineral containing this metal, for an ore of lead. This element is much harder than lead, so it is easy to distinguish between these two elements when they are pure. Molybdenite is soft and slippery, and it is the main molybdenum ore. **Pure molybdenum** is mainly used to make alloys that are resistant to corrosion. These are lightweight so are ideal for constructing **bike frames**, but

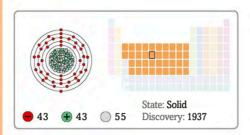



# This experimental sports car is built with a rust-resistant alloy



are hard enough for making sturdy tools, too. Molybdenum alloys are used in the latest designs of supercars, such as the Vencer Sarthe

## Technetium





**Technetium-based** imaging



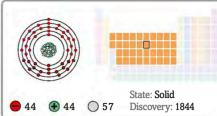
This box contains radioactive molybdenum, which breaks down into technetium.




Technetium was the first element to be produced artificially by

**researchers**. It is named after the Greek word for artificial. *tekhnetos*. Technetium does not exist in nature: any of its atoms that once existed on Earth broke down millions of years ago. Tiny amounts of this element were discovered in the waste produced by early nuclear reactors. Technetium is the lightest radioactive element. It is used extensively in medical imaging. It is injected into a patient's body, where it emits radiation for a short while. Some machines use this radiation to show bones clearly.

# Ruthenium





Ruthenium is named after *Ruthenia*, an old Latin name for Russia. This rare metal is found in the mineral **pentlandite**, and its **pure form** is commonly extracted from this ore. A compound called ruthenium dioxide is used in several components in **electronic**  **circuits**, including resistors and microchips for computers and other digital devices. Adding a small amount of ruthenium makes softer metals, such as platinum and palladium, much tougher. Moving parts in devices such as **switches** benefit from this property.



The rosy red colour of one of its compounds inspired the name rhodium.

The Greek word *rhodon* means "rose-coloured". Rhodium is unreactive and does not form compounds easily. It is a rare metal. Most of the **pure form** is extracted when platinum is mined. Pure rhodium is hard and is used to toughen precious **jewellery**, mirrors, and optical devices, such as **microscopes**. It is mainly used in the production of catalytic convertors for cars. **Fibreglass**, which is often found in protective gear – like helmets – also contains rhodium.

### 46 Palladium

#### **Forms**

The mines in this area have a high concentration of palladium.

Palladium absorbs hydrogen, like a sponge soaking up water.



#### Blue Ridge mines, South Africa

Pure form can be produced by separating it from the ores of other pper. Pure balladium pellet refined in a laboratory metals, such as copper and nickel.

This device uses palladium compounds that change colour when poisonous carbon monoxide is detected, which triggers an alarm.

Catalytic

converter

State: Solid

Discovery: 1803

0 60

The converter gets

hotter as more pollutants enter

the exhaust

46

Uses



#### Carbon monoxide detector

This commemorative coin is made from the palladium produced by the Stillwater Mining company in Montana, USA.



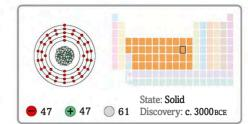
Palladium is a rare, precious metal: it is 10 times rarer than silver and twice as rare as gold. Like these metals, palladium has a shiny surface and does not corrode easily. Palladium is found **pure** in nature, but it also has a few rare minerals, such as braggite. Of its

many applications, the element's main use is in **catalytic converters**, which are devices used in vehicles to convert poisonous exhaust gases into less harmful ones. A compound called palladium chloride is used in **carbon monoxide detectors**. Because the element is



precious, it is used to make **commemorative coins** in some countries. Palladium is alloyed with steel to make it more resistant to corrosion. These alloys are used to make **surgical tools** and expensive musical instruments, such as some **flutes**. Palladium is often mixed with gold to form an alloy called white gold, which is used in jewellery. Some fountain pens have **nibs** decorated with palladium. The element is also used in **glucometer test strips** so that patients can check the level of glucose in their blood.





1 g (0.03 oz)

of silver can be drawn into a **2-km-**(1.2-mile-) long wire.

of silver

**Transition Metals** 

**Forms** 

This mineral's colour changes to purple when it is exposed to bright light. Pyraro



The bright surface tarnishes after reacting with air.

These large opaque crystals have a glistening sheen.

Black silver sulfide forms twisted crystals.

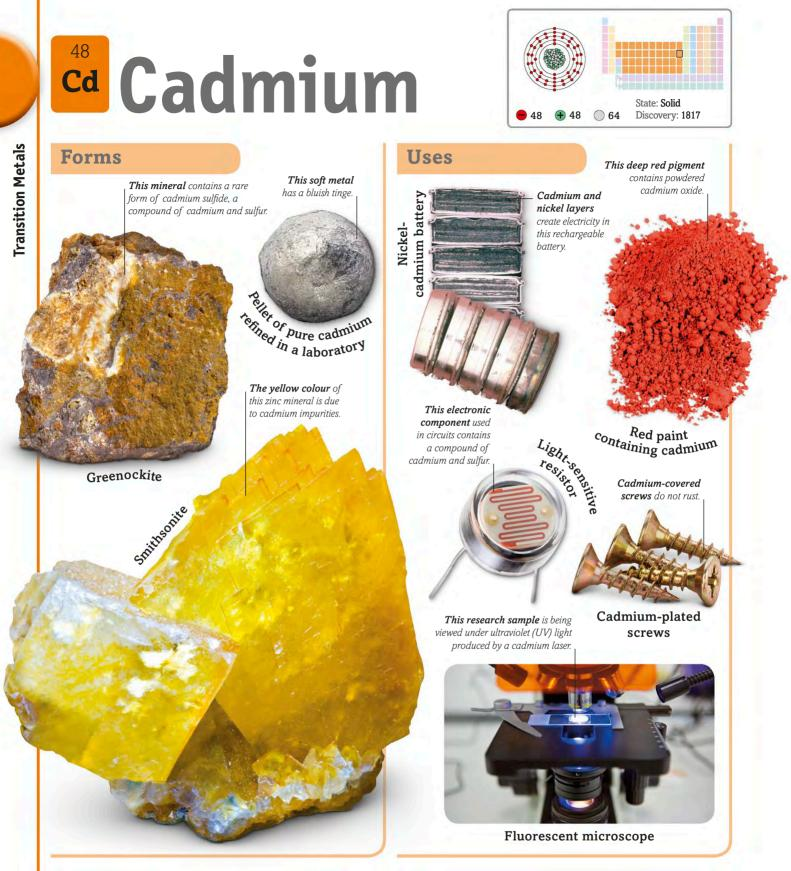
anthite

Silver gets its symbol "Ag" from its Latin name *argentum*, which means "shiny white".

It is considered a precious metal because its pure form has a grey shine that does not corrode quickly, and it stays untarnished if cleaned regularly. Silver can be found pure in nature, but mostly it is mined from ores, such as **pyrargyrite** and **acanthite**. Because this element is valuable and can be moulded easily, pure silver was used historically to make **coins**. This metal is also ideal for making **bracelets** and settings for gems. Some people even use



flattened **silver foil** to decorate food. **Silver spoons** and forks were the only pieces of cutlery that did not create a nasty metallic flavour in the mouth in the days before the invention of stainless steel. Silver conducts electricity better than copper, and is used in some **circuit boards**. **Silver nitrate** (a compound of silver, nitrogen, and oxygen) is a mild disinfectant used in some anti-bacterial soaps. Silver forms light-sensitive compounds with chlorine (used in **sunglasses**) and bromine (used in old **photography plates**).



Cadmium is a highly toxic metal, and is known to cause cancer. This rare element is found in the ore greenockite, but it is mostly obtained as a by-product of zinc extraction. Cadmium was discovered in 1817 from a mineral called calamine. Today, this metal is mainly used in conjunction with nickel in **rechargeable batteries**. The compound cadmium oxide was once used in preparing **red paints**, but not anymore because of its toxicity. Cadmium is also used to create lasers for use in powerful **microscopes**.



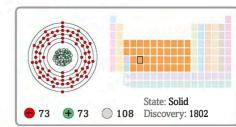
Hafnium is named after *Hafnia*, the Latin word for the city of Copenhagen in Denmark. It took a long time to distinguish hafnium from zirconium because the two elements are present together in crystals of the mineral **zircon** and their atoms are

similar sizes. Hafnium is used in powerful **cutters** that pierce metallic objects with a hot stream of sparks. It is also used to make ultra-small electronics – only a few millionths of a millimetre wide – in **microchips**.



**Transition Metals** 

# Ta Tantalum

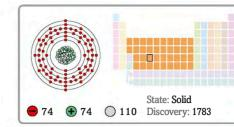




Tantalum is a hard metal named after Tantalus, a man from Greek mythology who was punished by the gods. It is extracted from a rare mineral called tantalite. This tough metal is not harmful to the human body, so it is used to make artificial joints and

other body implants. Tantalum powder is used in **capacitors** – devices used in electronic circuits to store electricity. This strong metal toughens watches made of softer, precious metals. Tantalum is also used to create strong turbine blades that do not corrode.





#### **Forms**

This dark, metallic mineral contains tungsten and iron. *This mineral* is the main source of pure tungsten.



**Pure tungsten** is a hard, grey metal.

Fishing sinker

Cylinder of pure tungsten refined in a laboratory

ight bulb

Uses

#### Drill bit

*This drill bit* has a coating of tungsten carbide, which protects it from damage.

**Tungsten pigments** were in use in Chinese porcelain 350 years ago. **Tungsten filaments** are becoming less popular as they are not energy-efficient.

A tungsten sinker is preferred to a lead one because it is not poisonous.

Tungsten has the highest melting point of any metal: it turns to liquid at a searing 3,414°C (6,177.2°F). It is a very dense metal, and its name comes from the Swedish phrase for "heavy stone". This metal is usually obtained from the mineral **wolframite**. A compound called

tungsten carbide is used to harden objects such as **drill bits**. Tungsten's high melting point allows it to be used in the filaments of **light bulbs**. This element is also useful in producing weights, such as **sinkers** used with fishing lures.



Rhenium is very rare in nature: only one atom out of every billion in Earth's crust is a rhenium atom. Discovered in Germany in 1925, and named after the Rhine river – it was the last stable, non-radioactive element to be found. Rhenium has a very high melting point, and can stay solid at extreme temperatures. This allows alloys made of this element to be used in very hot conditions, such as those inside the tubes of **X-ray machines**, as well those in the exhaust nozzles of rockets and the jet engines of **fighter planes**.



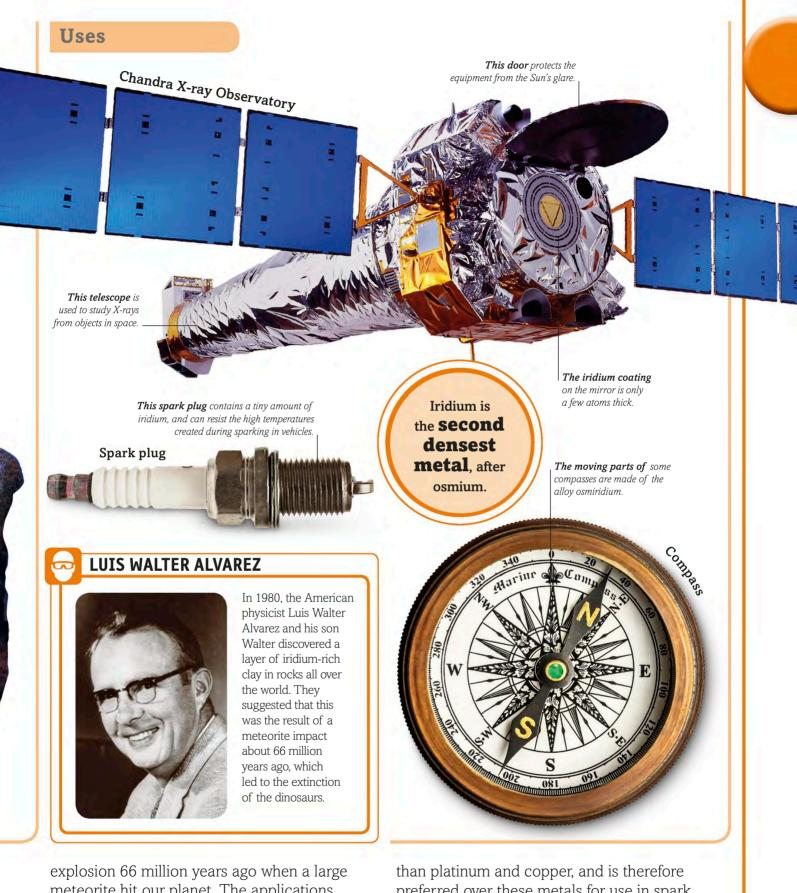
Osmium is the densest of all naturally occurring elements: 250 ml (8.5 fl oz) of this metal (in its liquid form) weighs 5.5 kg (12 lb). This rare element is found in the ore **osmiridium**. **Pure osmium** reacts with oxygen in the air to form a poisonous oxide, so the metal is used safely by combining it with other elements or alloys. A red osmium oxide stains cells so they can be seen clearly under a powerful **microscope**, while a black oxide powder allows **fingerprints** to be revealed in crime investigations. A hard osmium alloy is used in **fountain pen** nibs.

### <sup>77</sup> Ir Iridium

State: Solid • 77 • 77 • 115 Discovery: 1803

**Transition Metals Forms** These rocks contain a layer of iridium-rich clay. This metal is 22 times as dense as water. Pure indium crystals Badlands National Parks, South Dakota, USA Willamere of the second This meteorite. found in Oregon, USA, contains just 0.00047% iridium.

Iridium is the rarest natural element on Earth: there is one iridium atom out of every billion atoms in Earth's rocks. This dense metal can be found in its **pure** form in nature as well as in other common ores that contain nickel and copper. Iridium is present in **meteorites** and other space rocks. A layer of iridium-rich clay is found in Earth's crust all over the world, especially in the **Badlands of South Dakota, USA**. Scientists believe this small quantity of iridium in our planet's crust was deposited by the dust from an



meteorite hit our planet. The applications of this element include coating the mirror of NASA's **Chandra X-ray Observatory**, an Earth-orbiting telescope that studies X-rays from distant stars. Iridium is more durable than platinum and copper, and is therefore preferred over these metals for use in spark plugs. Iridium is also mixed with osmium to make an alloy called osmiridium, which is used in **compasses** and put in nibs for some fountain pens to make them hardy.



### Spanish explorers first found platinum in the mines of South America in the 1700s.

They obtained a whitish substance that the locals living near there called *platina*, meaning "little silver". This precious metal has a silvery white shine. Platinum rarely reacts with other elements,

even at high temperatures. This makes it difficult to extract from its ores, such as **sperrylite**. Pure platinum does not corrode or tarnish. It is, however, not easy to shape or mould, so use of platinum was limited to the making of simple jewellery and watches. By the 20th century,



more applications were discovered. Platinum can be used in place of silver to generate **photographic prints**, and in place of gold for making **dental fillings**. Today, platinum plays an important role in various technologies. For example, it is used in **fuel cells** – devices that generate electricity by combining hydrogen and oxygen. These cells do not need to be recharged like other batteries. Powerful **drugs for treating cancer** contain this element, while **stents** made of pure platinum help heal damaged blood vessels.



People were making gold ornaments more than 6,000 years ago. This was many centuries before they learned how to purify copper, iron, and other metals. Gold is believed by many to be the first metal element to be identified. It is a dense, unreactive metal with a distinctive deep yellow colour. Gold is naturally **pure** and seldom makes compounds in nature; the compound in the mineral ore **calaverite** is an exception. **Pure gold** found in nature may form nuggets but mostly is found as tiny specks embedded in rocks. Gold miners crush up these rocks and wash out the



gold dust with water or strong acids. The applications for gold include heat shields in **astronaut's visors**. This metal has always been seen as valuable and many ancient artefacts, such as the **3,300-year-old death mask** of Egyptian pharaoh Tutankhamun, were forged from it. Some of the earliest coins, found in Turkey, were made of it. Gold is used to cover important buildings, such as Thailand's **Wat Phrathat Doi Suthep** temple. This precious metal is most commonly used today in **jewellery** or decorations.

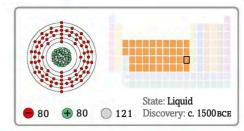



**GOLDEN BUDDHA** A precious statue of Buddha with one thousand eyes and one thousand hands stands in Long Son Pagoda, a temple in Nha Trang, Vietnam. The Buddha is depicted as holding a range of sacred objects, including scrolls and white lotus flowers. This statue is completely covered in a layer of pure gold, and it draws in hundreds of devotees from across the world.



Although humans have discovered many strong metals and useful elements, gold has remained one of the most valuable. Before people knew what it was, they saw glittering gold dust in river beds or dug large gold nuggets out from rocks. They found that gold has many valuable qualities: it is soft enough to hammer into any shape and can be melted down for moulding into ornaments. Best of all, its gleaming golden colour never fades away. Ancient cultures prized items made of gold: in ancient Egypt, gold was used to make coins as well as to cap the tops of pyramids. Gold is, however, so rare that if all the world's mined gold were forged into a cube, it would fit inside the penalty area of a soccer pitch.








Mercury is the only metal that is liquid at room temperature. Along with water, it is one of the few liquids found naturally on Earth's surface. **Pure mercury** forms around volcanoes where the heat separates it from its minerals, such as **cinnabar**. This red mineral has been used for many centuries: ancient Romans roasted cinnabar to release a liquid they called *hydrargyrum*, meaning "silver water". This was the element mercury. It was later known as quicksilver because of how fast it flowed as a stream of liquid. This metal is very poisonous:

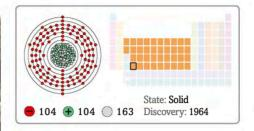


it can damage organs and nerves if inhaled or swallowed. As a result, the use of this metal is carefully monitored today. Mercury is used in some batteries, some **thermometers**, and in low-energy, **compact fluorescent light (CFL) bulbs**. Its compounds are used to prepare strong, **red paints**. Until the early 18th century, mercury was used in **pills** for treating some common ailments. It gradually fell out of use when it was found to be toxic. The first accurate **barometers** also contained this liquid, but such devices are rarely seen today.

# Ref Rutherfordium



**Ernest Rutherford** 

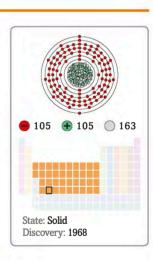


Rutherfordium was the first superheavy element to be discovered. In this type of element, each atom has 104 or more protons in its nucleus. It is named after the New Zealand scientist **Ernest Rutherford**, who, in 1913, suggested that every atom has a nucleus, or core. Pure rutherfordium is synthesized by researchers in a laboratory.

# Dubnium

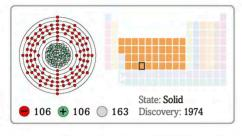


The US scientist Albert Ghiorso discovered **12 elements** in the 20th century.



It took scientists nearly 30 years to agree on a name for this element. Dubnium was finally named after the Russian city of Dubna, where the first atoms of this artificial, radioactive element were created, in 1968. However, a team of American scientists led by **Albert Ghiorso** also produced samples of the element at the same time. This radioactive element has 12 isotopes, or forms, with different numbers of neutrons.


### 106 Seaborgium




Atoms of seaborgium break apart in about three minutes, so little is known about it. Scientists think it may be a metal. The element was isolated in 1974 in a machine called the Super Heavy Ion Linear Accelerator at the Lawrence Berkeley National Laboratory. It was named after the US scientist Glenn T Seaborg.

This huge machine was used to discover five new elements.

This giant tube forms part of the Super Heavy Ion Linear Accelerator, which is a type of particle accelerator – a machine in which atoms are smashed together.




Super Heavy Ion Linear Accelerator, Lawrence Berkeley National Laboratory, California, USA



**Glenn T Seaborg** 

### **NOBEL PRIZE IN CHEMISTRY**

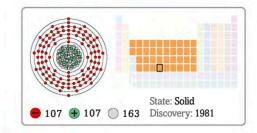
Glenn T Seaborg and his fellow US researcher Edwin McMillan were awarded the Nobel Prize for Chemistry in 1951 for their work in creating neptunium. This was the first element to be isolated that was heavier than uranium – the heaviest natural element.



Nobel Prize medal

**Transition Metals** 

### 107 **Bh** Bohrium



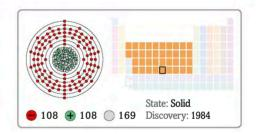



Niels Bohr

#### Bohrium is an artificial element named after the Danish scientist Niels Bohr

This was to honour his model of the structure of atoms' electron shells. Bohrium was first produced by firing chromium atoms at bismuth atoms in a particle accelerator (a machine in which atoms are smashed together). Atoms of this metal are unstable: half of any sample of bohrium atoms breaks apart in 61 seconds. As a result, it is not very well understood.

### 108 Hassium





Hassium was produced inside this chamber



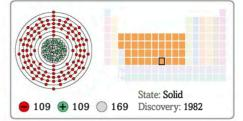
A chamber at Centre for Heavy Ion Research, Darmstadt, Germany

Scientists think hassium is a metal, but they have not been able to produce enough of its atoms to study it in any detail. Hassium is very radioactive, and most of its atoms break apart within a few seconds. This element is named after the German state of Hesse, the location of the Centre for Heavy Ion **Research**, where hassium was first created artificially by a team led by the German physicist Peter Armbruster.


# Meitnerium



Meitner Haus building, Humboldt University, Germany




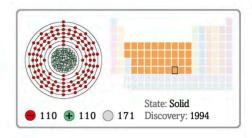
Researchers think meitnerium might be the densest of all elements. It is very unstable, and even the atoms of its most stable isotope, or form, break apart in a matter of seconds. Meitnerium is named after the Austrian physicist **Lise Meitner**, to honour her achievements in physics. Several universities, such as **Humboldt University** in Berlin, Germany, also have buildings in her name.



Lise Meitner (left) works with the German chemist Otto Hahn

# **Ds Darmstadtium**



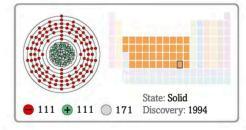


This artificial element is named after the German city of Darmstadt – the home of the Institute for Heavy Ion Research where this element was first produced. A team led by the German physicist **Sigurd Hofmann** created darmstadtium by smashing nickel atoms into lead atoms in a particle accelerator (a machine in which atoms are smashed together).

Sigurd Hofmann

# Reentgenium



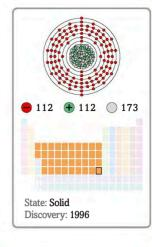


Scientists believe that this metal shares many characteristics with precious metals, such as gold and silver.

However, its atoms break apart within seconds, so this has not yet been confirmed. Roentgenium was created in Darmstadt, Germany. It was named after **Wilhelm Röntgen**, the German scientist who discovered X-rays in 1895.

# <sup>112</sup> Copernicium

This statue stands in front of the Polish castle in which Copernicus lived.



**Transition Metals** 

This German research institute is where copernicium was discovered.

Some


scientists

think copernicium

could be the **only** 

gaseous

metal.

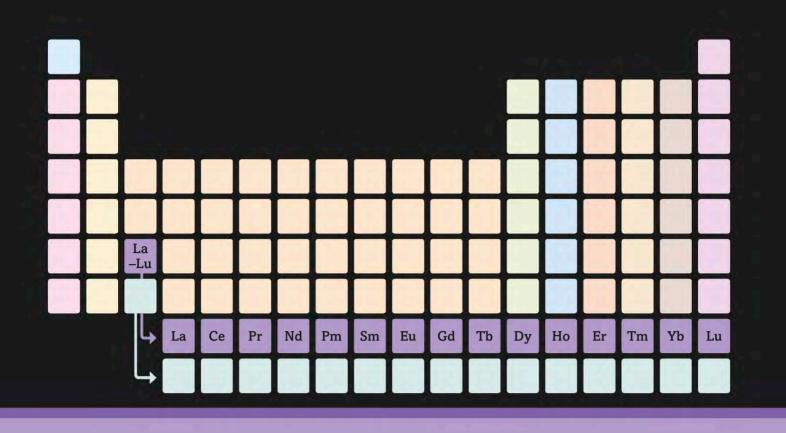


Heavy Ion Research Centre, Germany

The atoms of this radioactive element survive only for a few minutes, before breaking down.

Copernicium is created in particle accelerators by smashing together atoms of lead and zinc. Only a few atoms of this artificial element have ever been produced. Copernicium is named after Nicolaus Copernicus, the Polish astronomer who theorized that our planet orbits the Sun.

Europium's (Eu) colour changes when left in the air.



#### Lanthanides

This set is named after lanthanum, the first element in this series. The name "rare earth metals" is also given to these elements because they were discovered mixed together in complex minerals in Earth's crust, and were thought to be uncommon. However, they are actually not rare but abundant. These metals – between barium (Ba) and hafnium (Hf) – should fit between the alkaline earth metals and the transition metals, but they are normally shown underneath the main table to save on space.



Atomic structure Atoms of every element in this group have two outer electrons. The lanthanides have large atoms, all with six electron shells.




Physical properties The lanthanides are dense, shiny metals, which tarnish easily when exposed to air. They do not conduct electricity very well.



Chemical properties These elements react slowly with oxygen (0) at room temperature, but the reactions speed up when heated.



**Compounds** Many lanthanides form compounds with oxygen called oxides. These are often used in lasers and magnets.



#### Uses

Fluorescent lamp

This lamp uses lanthanum to reduce the vellow colour in its light.



Molten lanthanum

This lens can better focus light on an object due to the presence of lanthanum oxide in the glass.

In its molten state, lanthanum is used to smooth rough diamonds.

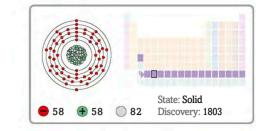


Although the word "lanthanum" means "to lie hidden", it is more abundant than most metals. For example, it is three times more common than lead. This element was discovered in the mineral cerite in 1839.

However, it took chemists almost another

100 years to find a way to purify the metal. Today, the mineral **bastnasite** is a source of **pure lanthanum**. The element's applications range from its use in film studio lights and lens-making to refining petroleum.

## Cerium



#### Cerium was the first of the lanthanides to be

**discovered**. It is named after the dwarf planet Ceres. which was discovered two years before the element was isolated. Cerium is highly toxic when **pure**, but safer cerium compounds have some uses. The main use of cerium is in making phosphors, which are chemicals that produce lights of different colours. Phosphors are present in **flatscreen TVs** and bulbs.

> Laboratory sample of pure cerium

The inside of this screen is coated with cerium-containing phosphors, which emit red, green, and blue light.

The pure form of the metal tarnishes on contact with air

This red colour comes from a compound called cerium sulfide.

Kitchen spatula

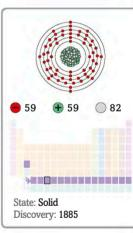
### Pr Praseodymium

element's pure form is often stored in mineral oil to stop it from reacting with

#### Part of this element's name comes from prasinos, the Greek word for "green".

Television

Normally a grey colour when pure, the element reacts slowly on contact with air to form a green coating. Praseodymium compounds give a yellow colour to glass and heat-resistant ceramics, and provide a green colour to some artificial jewels. This element also boosts the strength of magnets that contain it.

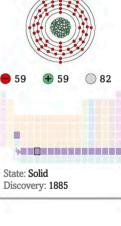


This piece of the oxygen in the air.

vellow ceramic por

This yellow colour is produced by a solution containing praseodymium.

This artificial gem gets its green colour from tiny amounts of a compound of praseodymium and oxygen.



Green cubic zirconia

Lanthanides

111

Laboratory sample of pure praseodymium

### Nd Neodymium

pink glass

This glass gets its colour from very tiny amounts of neodymium.


#### Strong magnets made of neodymium can be used to lift thousands of times their own mass.

This element was discovered in 1885 by the Austrian chemist Carl Auer von Welsbach, and it was originally used to colour glass. Small amounts of neodymium turn **glass** pinkish purple. Today, this element is also employed in lasers used in eye surgery. € 60 € 60 € 84 State: Solid Discovery: 1885

Laboratory sample of pure neodymium

The pure element turns black when it reacts with air. /

### Pm Promethium



Promethium-rich paint in a tin seen from above

*This paint* glows as a result of radioactive promethium.

*This missile* uses radioactive promethium for electrical power.

61 • 61 • 84 • 61 • 84 • 5tate: Solid Discovery: 1945

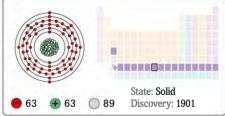
Missile

#### Promethium is the rarest lanthanide element.

Any promethium that was in Earth's rocks decayed billions of years ago. Promethium is therefore produced artificially in nuclear reactors. Being very radioactive, it is used in some **missiles**, because it converts this radioactivity into electrical power. The addition of promethium also makes some **paints** glow in the dark.



#### Europium





#### Europium was named after the continent

of Europe. However, most of the world's supply of the element comes from the USA and China, where the mineral bastnasite is mined for the extraction of **pure europium**. A compound called europium oxide is used in euro and British bank notes. When placed under ultraviolet (UV) light, the compound gives off a red glow.

This red glow proves this note is real.

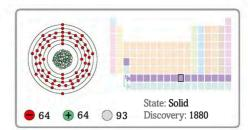
The crystals of this yellowish metal often have patches of dark oxides.



Section of British note under UV light

Lanthanides

#### Gadolinium



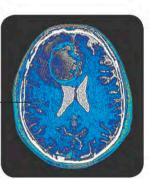
This soft, silvery metal darkens when exposed to air.

Gadolinite

Gadolinium, and its mineral ore gadolinite, are named after the Finnish chemist Johan Gadolin, who discovered the element. Gadolinium compounds are used to obtain clear **MRI scans**. It is also used in electronics, and to make rust-resistant steel.

This mineral contains tiny amounts of gadolinium.

This image of the **brain** is clear because a gadolinium compound was injected into the patient's blood.



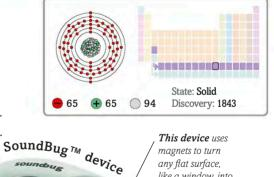
MRI scan of the human brain

### Terbium

aboratory sample of pure gadolinium

#### Terbium is named after the village of Ytterby in Sweden.

It is a silvery metal that can be obtained from the ore monazite. This element has only a few uses. Pure terbium is added to other metals to make powerful magnets used in soundproducing devices, such as the **SoundBug™**. Its compounds are used to line mercury lamps.



This device uses magnets to turn any flat surface, like a window, into a loudspeaker.

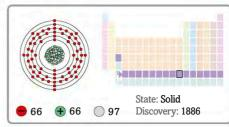
> The mercury vapour in this lamp produces ultraviolet light when electrified, and this is turned into a bright yellow glow by terbium.

Mercury lamp

The pure metal is soft enough to be cut with a knife.

Laboratory sample of pure terbium

#### 66 **Dysprosium**



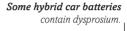
Fergusonite

This mineral contains tiny amounts of dysprosium.

> This pure metal remains shiny at room temperature.

#### Dysprosium reacts more easily with air and water than most other lanthanide metals. Although it was discovered in 1886, it took until

the 1950s to purify it. This metal is often used with neodymium to produce magnets that are used in car batteries, wind turbines, and generators.





Laboratory sample of pure dysprosium



Hybrid car battery

### Holmium

#### The Swedish chemist Per Teodor Cleve named holmium after the Swedish city of Stockholm. Pure holmium can

produce a strong magnetic field and is therefore used in magnets. Its compounds are used to make lasers, and to colour glass and artificial jewels, such as cubic zirconia.

This artificial gemstone is coloured red by small amounts of holmium

67

**+** 67

f pure holming.

0 98

Bright, silver shine

> Laboratory samale Red zirconia gemstone

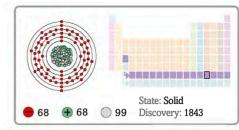
State: Solid

Discovery: 1878

Lanthanides



This silvery element slowly tarnishes on contact with air. Laboratory sample of pure erbium This glass contains erbium, which protects a welder's eyes from heat and bright light.





Like terbium and ytterbium, erbium is also named after the Swedish village of Ytterby, near which it was discovered. This element does not occur in its **pure form** in nature, but it can be obtained from the mineral monazite. Many erbium compounds are pink in colour and are used to colour **pottery** and glass.



Laboratory sample of pure thulium

€9 € 69 0 100 Discovery: 1879

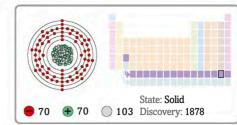
This machine emits X-rays using a very small amount of thulium.

 This soft metal glows blue under ultraviolet (UV) light.

Thulium is the least abundant of all the lanthanide metals. It is used to create lasers that surgeons use to cut away damaged body tissue. Thulium also has a radioactive form that can produce X-rays: **portable X-ray** machines make use of this form.

Portable X-ray machine


# **Yb** Ytterbium



Ytterbium tends to be more reactive than other lanthanide metals. It is stored in sealed containers to stop the metal from reacting with oxygen. The **pure metal** has only a few uses. A small amount of ytterbium is used in making steel, while its compounds are used in some **lasers**.


*This bright, shiny metal* can be hammered into thin sheets.

Laboratory sample of pure ytterbium



An ytterbium laser can cut through metals and plastics.


### Lutetium




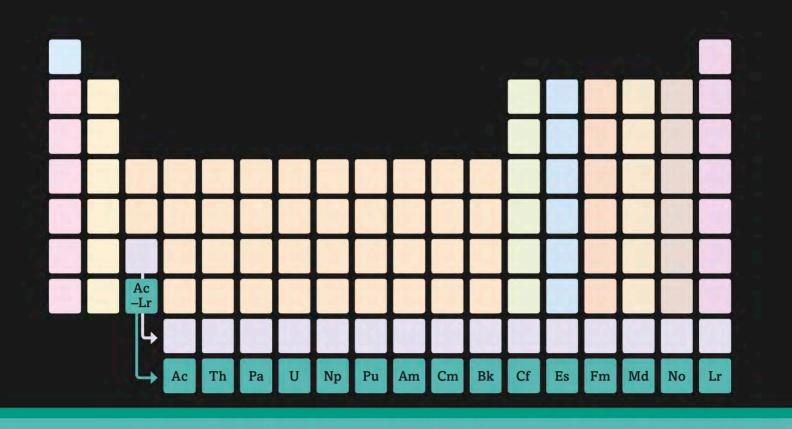
and densest lanthanide metal.

**Lutetium was the last of the rare earth metals to be discovered**. It is also the final member of the lanthanides. In its **pure form**, lutetium is very reactive and catches fire easily. It is rare and has few uses, mainly as a substance mixed with crude **oil**.

Some oil refineries use lutetium to break down crude oil to make fuels, such as petrol and diesel.







#### Actinides

These metals are named after actinium (Ac), the first member of the group. Although this group is often shown as the bottom row in the periodic table, to save space, they actually sit between radium (Ra), an alkali earth metal, and Rutherfodium (Rf), a transition metal. All the elements in this group are radioactive, and the final nine members are artificially produced in laboratories.



Atomic structure All the elements in this group have two electrons in their outer shell. Their atoms all have seven electron shells.



Physical properties Natural actinides are dense metals with high melting points. The physical properties of most of the artificial ones are unknown.



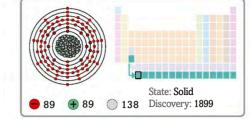
**Chemical properties** The actinides are reactive metals and are never found in pure form in nature. They react easily with air, the halogens, and sulfur (S).



Compounds Actinides form colourful compounds with halogens. Most actinide ores also contain compounds of oxygen (0) called oxides.

#### Actinium A vonite

This radioactive mineral glows brightly in ultraviolet light. Uratite

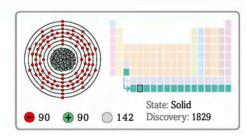




Neutron probe

Rare in nature, actinium is a metal formed by the decay of other radioactive elements. Its atoms are unstable and break down to make the elements francium and radon. Actinium is found in tiny amounts in uranium ores, such as **uranite**, and has limited applications. Its isotopes are used in radiation therapy to treat cancer.

#### Th Thorium Monazite



The most common natural radioactive metal. thorium is used inside vacuum tubes to allow an electric current to flow. It can also undergo nuclear fission, a process in which atoms split in two and release energy. Scientists are exploring ways of making thorium-powered nuclear reactors that produce electricity.

This durable rock made of solidified lava contains 12% thorium.

This ore contains uranium, which breaks down into actinium.

> This thorium coating creates an electric current by releasing electrons.

Thorianite

This ore contains small crystals of thorium compounds.

Vacuum tube

### Pa Protactinium

*This vibrant green radioactive mineral* contains tiny amounts of protactinium.

This bottle contains a protactinium sample.

— This brittle, shiny ore feels waxy.

Torbernite

the sample's radioactivity.

A Geiger counter measures

140

State: Solid Discovery: 1913 Actinides

Protactinium research

The name protactinium means "before actinium". This is because a uranium atom decays to form a protactinium atom, which then quickly breaks down into an actinium atom. Small quantities of protactinium are found in ancient sands and mud. Geologists use Geiger counters to carry out **research** to calculate how old the sands are.

These used nuclear fuel rods contain protactinium.



Nuclear waste

#### <sup>2</sup> Uranium

€ 92 € 92 146 Discovery: 1789

Named after the planet Uranus, uranium was the first known radioactive element. In the early 20th century, some manufacturers used uranium in glass bowl glazes, only to realize later that it was a harmful metal. An unstable form, called uranium-235, is used as fuel in nuclear reactors and in atomic bombs

This sample of pure uranium is waste from a nuclear plant.

The radioactive elements in this mineral decay to form neptunium.

Uraninite

These black sections contain uranium dioxide, which is the main source of uranium. Chunk of pure uranium

> Uranium mixed into glass makes this bowl glow bright green under ultraviolet (UV) lamps.



Uraninite

Glass bowl

### Neptunium

● 93 ● 93 144 Discovery: 1940



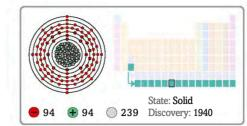
*This cyclotron, built in 1938, was used to discover neptunium.* 

Cyclotron at the University of California, Berkeley, USA

Sitting next to uranium in the periodic table, neptunium was named after the planet Neptune. It exists in small amounts in radioactive ores, such as aeschynite. It forms during nuclear explosions and was first identified inside a machine called a **cyclotron**. There are no known uses for neptunium.

# Pu Plutonium

Uraninite



#### Hardly any plutonium exists

in nature: most of it has decayed into other elements over time. It was discovered during the development of nuclear bombs in World War II. Today, plutonium is used mostly as a nuclear fuel.

> This ore contains trace amounts of plutonium.

> > This plutonium battery was used in early pacemakers.

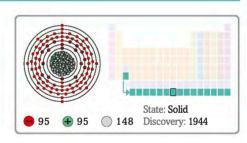


1970's pacemaker battery *This Martian rover* uses the heat given off by a supply of plutonium to generate electrical power.



Curiosity Rover

# Am Americium

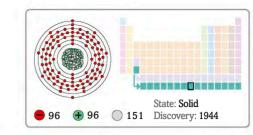



This metallic element is not found in nature. Instead, it is produced inside nuclear reactors when uranium or plutonium atoms are bombarded with neutrons. Remarkably, americium is the most common radioactive element used in the home. Radioactivity emitted by americium atoms causes the air inside **smoke detectors** to conduct electricity. When smoke disrupts the electric current, an alarm goes off.

*This smoke detector* contains tiny, harmless quantities of americium.

#### Actinides







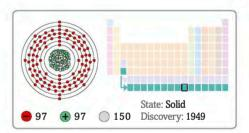
Marie Curie working in her laboratory

This lander studied the surface composition of the comet 67P.



Curium is a silvery, radioactive metal that glows reddish purple in the dark. This element was discovered by the US scientist Glenn T Seaborg at the University of California. It was named after Marie Curie, the scientist who discovered the element polonium. Several space probes, such as the **Philae comet lander**, use X-ray devices containing curium to study their environment.

### Berkelium





This element was named after the city of Berkeley – home to the University of California – where this artificial element was discovered. It was first synthesized by Glenn T Seaborg. Berkelium has no uses other than the creation of heavier elements, such as tennessine.

Seaborg helped develop the atom bomb, but **opposed using it** in World War II.



**Glenn T Seaborg** 

124

## <sup>®</sup> Californium



Water detector

*This machine* uses californium to find water underground.

Pellets of radioactive californium

State: Solid Discovery: 1950

08

A 08


0153

This isotope, or form, of californium produces a lot of neutrons.

#### Californium is named after the US state of

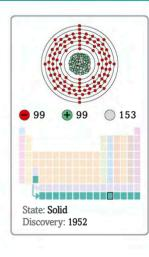
**California**. This soft, silvery metal does not exist in nature and is made by smashing berkelium atoms with neutrons in a particle accelerator (a machine in which atoms are smashed together). This **radioactive element** is used in the treatment of cancer.

#### <sup>es</sup> Einsteinium



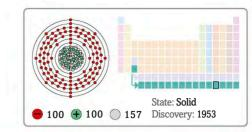
Albert Einstein in his study

Only a **few milligrams** of einsteinium are made **every year**.



Einsteinium was discovered in the chemicals left over after the first hydrogen bomb test in 1952. The huge explosion fused smaller atoms together to make larger ones, including einsteinium. This element was named after the great German-born scientist **Albert Einstein**, and was found to be a silvery, radioactive metal that glows blue in the dark. It is only used for making heavier elements, such as mendelevium.

### Fermium

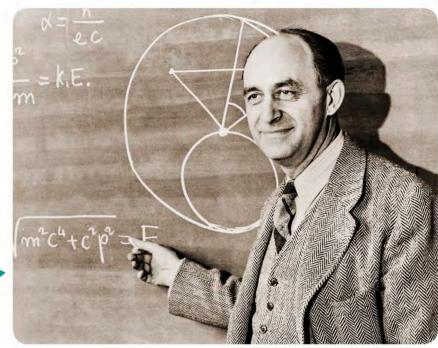


Actinides

#### This artificial element was named after the Italian scientist


**Enrico Fermi**. He built the first nuclear reactor in 1942, starting the American effort to build nuclear weapons during World War II. Fermium was first identified in the debris of an atom bomb test in 1953. This unstable element has no known uses beyond research.

> Some scientists call Enrico Fermi the "father of the **atomic age**".



Enrico Fermi

#### Mendelevium





*Mendeleev's notes* from 1869 show his method of arranging elements in columns and rows.

101

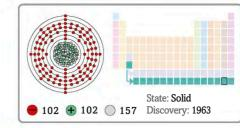
State: Solid Discovery: 1955

**+** 101 () 157

Mendelevium is named after the Russian chemist Dmitri Mendeleev, who invented the periodic table. Mendelevium is produced in very small amounts by firing parts of helium atoms at einsteinium atoms in a particle accelerator (a machine in which atoms are smashed together).

Mendeleev's

### Nobelium






Albert Ghiorso, Torbjørn Sikkeland, and John R Walton


This artificial metal is named after the Swedish chemist Alfred Nobel, who started the Nobel Prize. It was discovered in 1963 by a team of scientists working in California. USA. This team included **Albert** Ghiorso, Torbjørn Sikkeland, and John R Walton. They used a particle accelerator to fire carbon atoms at curium atoms, creating nobelium atoms, which broke apart within minutes.

#### <sup>103</sup> Lawrencium



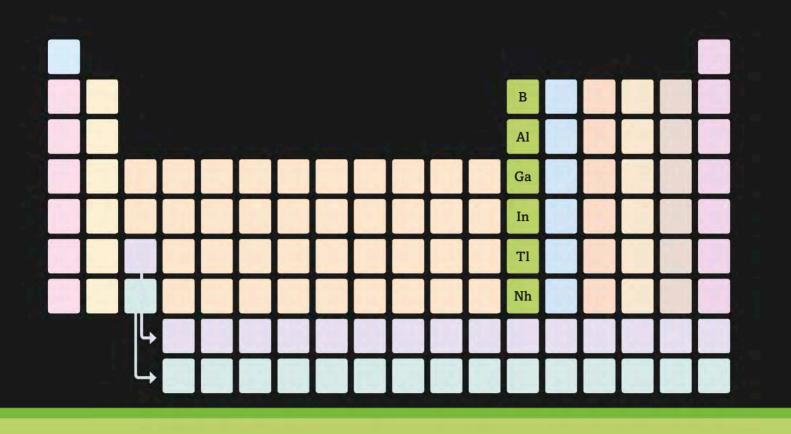
An early cyclotron

Lawrencium was produced at the **Berkeley lab** set up by Ernest Lawrence.



Lawrencium is named after the US scientist Ernest Lawrence, who developed the first cyclotron particle accelerator. This is a machine in which parts of atoms are smashed together by making them spin round in circles. Lawrencium atoms were produced in a similar machine by firing boron atoms at californium atoms.





#### **The Boron Group**

This group contains five natural elements and one artificial element called nihonium (Nh). Although these elements are not very reactive, none of them are found in a pure form in nature. Boron (B), the first member, is a semi-metal (an element that has properties of both metals and non-metals), while the rest are metals. The second member, aluminium (Al), is the most common metal in Earth's rocks.



Atomic structure Members of this group have three electrons in the outer shell of every atom. Some elements have unstable isotopes.



Physical properties All elements, except boron, are shiny solids. Every member of this group is soft, except for boron (B), which is one of the hardest elements.



**Chemical properties** Most of the elements don't react with water. Aluminium (Al) forms an oxide layer in water, and can react with it when this layer is corroded.



**Compounds** They form compounds by losing electrons to other elements. All of them react with oxygen (0) by bonding to three oxygen atoms.



Some boron compounds are among the toughest artificial substances on Earth, with only diamond being harder. This element is a very hard material and becomes even harder when made to react with carbon or nitrogen. **Pure** boron can be extracted from various minerals,

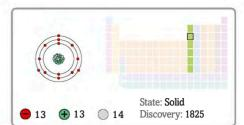
including **ulexite** and **kernite**. The demand for this element was once so high that people moved to live in the extreme heat of **Death Valley, USA**, to work in boron mines there. Compounds of boron in soil are essential for plants to grow healthily. We use boron in our homes every day.

The Boron Group



Tough, heat-resistant glassware, such as **measuring cups**, are strengthened with boron. **Boric acid** is a natural antiseptic and can be used to treat minor cuts and scrapes. A flexible layer of boron-based glass fibres is used to toughen thin **LCD screens** for televisions and laptops. Even some kinds of **modelling clay** and bouncy silly putty contain boron compounds. Boron is named after a crumbly white salt called borax, which is used in detergents. The element is also present in a diverse range of objects, from insecticides to armour for **military tanks**.

### Al Aluminium





a turquoise green colour.


Although aluminium is the most common metal in Earth's rocks, scientists did not discover it until the early 1800s. Even then, it took a further 80 years for scientists to work out how to use the ore **bauxite** to extract large amounts of **pure aluminium**. It can also be found in other minerals, including **variscite**. Today, aluminium is often recycled because producing it anew requires 15 times more energy. The metal makes a strong, shiny **foil** when rolled flat, and is useful for storing foods. A **fire protection suit** made from



this foil reflects away heat. Aluminium is the most widely used metal after iron. It is very lightweight compared to iron's alloy steel and almost as strong. A dome made from aluminium, such as the one in the **Esplanade Theatre** in Singapore, can be much larger than a steel-based one, which would collapse under its own weight. Aluminium is also a good electrical conductor and so is used in **overhead cables**. Tough aluminium alloys are used to produce parts of some aircraft, including the **Boeing 737**.



**JETTURBINE** The curved blades of this jet engine are shaped very precisely to catch the air, and they are also strong enough to stay stiff when working at high temperatures. There are several tough metals that fit these requirements, but most are very dense, making them too heavy for an engine powering an aeroplane into the air. That leaves only one metal for the job: aluminium.



Aluminium is what makes high-speed, long-range air travel possible. Easily moulded, it is one-quarter the weight of steel, and it never rusts. Steel is stronger, but a plane made from it would be too heavy to fly. Instead aluminium is mixed with titanium and steel to produce tough yet lightweight alloys, which are used in the engines and bodies of jet aircraft. There is almost twice as much aluminium in Earth's rock as there is iron. However, purifying aluminium takes a lot of energy. Once pure, though, it can be recycled over and over again. So, one day these engine blades might transform into a fizzy drink can.



Gallium melts at just 29°C (84.2°F), which means it soon becomes liquid when held in the hand. This element is found in small amounts in ores of zinc and aluminium, such as **diaspore**. **Pure gallium** is isolated when the other elements from this ore are extracted. Gallium has a number of uses. It is mixed with indium and tin to form a liquid alloy called galinstan, which can be used in **thermometers**. Gallium is also found in **Blu-ray lasers**, **LEDs**, and some solar panels, such as those on NASA's Mars **rovers**.



Touchscreen tablet

Protective goggles coated with indium stop the heat damaging the welder's eyes.




Windows in a building

Indium is named after indigo, which is the colour of the light its atoms release when **electrified**. Its minerals are rare, and most of the metal is obtained from lead and zinc ores, such as **sphalerite**. **Pure indium** is very soft, and the element is mostly used in compound

form. For example, a compound called indium tin oxide used on a touchscreen allows the computer to detect when a finger makes contact with the screen. Indium is also required in microchips, and to produce welder's goggles and windows that are heat- and glare-proof.

The Boron Group

#### Thallium



The Boron Group

The grey crust on this aluminium mineral contains small amounts of thallium.

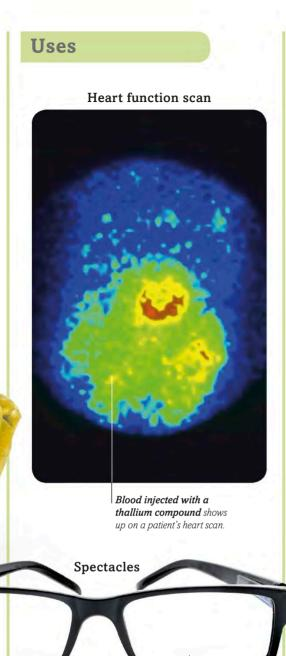
*This mineral* contains iron, sulfur, and tiny amounts of thallium.

**Forms** 

Laboratory sample of pure thallium in an airless vial

**This soft and silvery metal** is kept in a sealed glass tube as it is highly toxic and reacts easily with air.

Thallium was named after the Greek word *thallos*, which means "green shoot": it was first identified from the colours in its flame, which includes a bright green light. Thallium was discovered in 1861 by William Crookes and Claude-Auguste Lamy. Although both chemists worked separately, they found the element in the same way – as a residue while making strong acids using the mineral **pyrite**. Thallium was later found to exist in larger amounts in other minerals, including **thallium alum**. **Pure thallium** is toxic and has to be handled




Until the 1970s, thallium salts were commonly used as **ant poison**.

These thin lenses contain strong, thalliuminfused glass.

toxic and has to be handled with care when used. A chlorine compound of thallium is used in **scans** to study a patient's blood circulation. Thallium oxide also helps make glass stronger for use in **spectacles** and cameras.

#### Nihonium

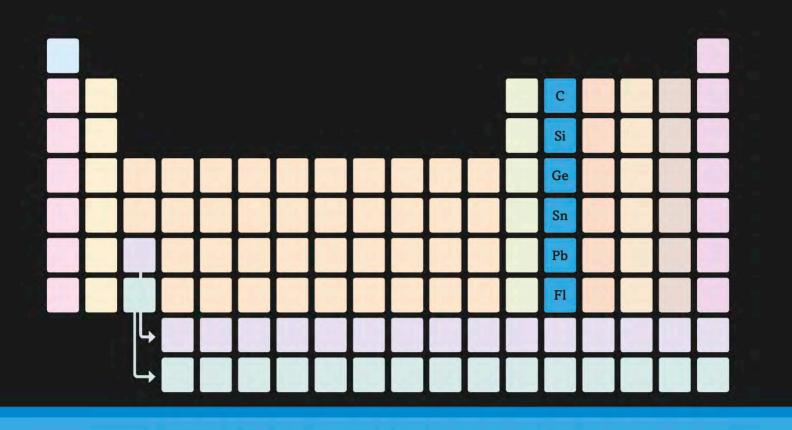




Kozuka Morita (left), with a visiting official at the RIKEN Nuclear Research Centre, Wako, Japan

Nihonium was named after the Japanese word *nihon*, which means Japan. A metallic element, nihonium was first detected in 2003 by teams studying the artificial element moscovium, which has the atomic number of 115. They noticed that atoms of moscovium broke apart after only a few seconds into atoms of an element with an atomic number of 113. In 2004, Kozuka Morita and a team of scientists at the **RIKEN Nuclear Research Centre** in Japan isolated this element in a different way: they fused bismuth and zinc atoms together.





#### **The Carbon Group**

This group contains one non-metal, two semi-metals, and three metals. The non-metal carbon (C) is the main element in all living things. The semi-metals – silicon (Si) and germanium (Ge) – are elements that have the properties of both metals and non-metals, and they are essential in electronics. Two of the metals – tin (Sn) and lead (Pb) – have been used by humans for centuries. Flerovium (Fl), an artificial element, has no known uses.



Atomic structure Members of this group have four electrons in the outer shell of each atom. These atoms can bond with up to four other atoms.



Physical properties At room temperature, all natural elements in this set are solid. Flerovium (Fl) is an artificial element, and scientists think it may be a solid.



Chemical properties All natural elements in this group can react with hydrogen (H). Carbon (C) and silicon (Si) can react with both metals and non-metals.



**Compounds** These elements react with hydrogen to form compounds called hydrides. Each element can lose up to four electrons when forming compounds.



Carbon has the largest number of compounds of any element – with more than nine million known. Carbon is the fourth most common element in the Universe. Each carbon atom can bond to four others, allowing them to form chains and rings. Pure carbon exists in three forms on Earth – **graphite**, **diamond**, and buckminsterfullerene (a structure based on 60 interlinked carbon atoms). Diamond is the hardest substance in nature. It is often used in jewellery. The blades of some **saws** are coated with diamonds, and



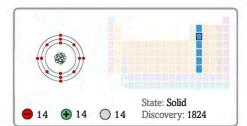
cut another diamond. Graphite is much softer, which is why it is used in **pencil "lead"**. It is also used in some batteries. Coal is currently the largest source of fuel for the generation of electricity, but its fumes are also known effects. Crude oil, natural gas, and **coal** are hydrocarbons (compounds containing only hydrogen and carbon) that occur in nature. They can be used as fuels and as plastics for objects such as **polythene bags**.



**PINK DIAMOND** With a mass of only just over 3 g (0.1 oz), this jewel – known as The Sweet Josephine – is one of the largest pink diamonds ever sold. Diamonds are normally colourless forms of pure carbon, and if there is any colour, it comes from tiny amounts of another substance. For example, boron makes the gem appear blue. Strangely, pink diamonds have no impurities, and no-one knows why they are pink.



The Sweet Josephine was cut from raw diamond that is more than 1.5 billion years old. This formed 150 km (93 miles) beneath Earth's surface and was then pushed up by a volcanic eruption, before eventually being dug out at a mine in Australia. Diamonds form when carbon is squeezed and heated to more than 1,000°C (1,832°F). This process rearranges the carbon atoms into a rigid crystal that makes diamond the world's hardest substance. The process also gives diamond the ability to bend light, a property that gives these jewels their glorious sparkle. With the right cut and polish, a diamond can be made into a beautiful gem that is prized throughout the world.



**Forms** 

Amethyst

This purple form of

quartz gets its colour from iron impurities.



Fulgurite

This glassy mineral tube is formed when quartz-rich sand is struck by lightning.

> The pure element can shatter easily

> > Tiny hairs on these leaves have silica tips that break off when you touch them, releasing chemicals that sting.

> > > Stinging nettle

Laboratory sample

of pure silicon

Sand is mostly tiny grains of quartz that have broken away from rocks.

About 90 per cent of the minerals that make up Earth's rocks contain silicon, a common element in our planet's crust. Nearly all silicon minerals are compounds of silicon and oxygen, known as silicates. The most common silicate is quartz, the mineral form of silicon dioxide, or

silica. It is also the most common substance in sand. Amethyst is a type of quartz. Quartz deposits are widely found in rocks such as granite and sandstone. A valuable type of silica is **opal**, which is used as a gemstone. The clays used to make pottery and **ceramics** are also silicates.

Sand

The Carbon Group



One of the most important uses of silicon is in electronics. Thin slices called **silicon wafers** drive electronic circuits. This versatile element is also used to turn sunlight into electricity in solar panels. Artificial silica is used to create **aerogel**, a lightweight but tough substance that does not conduct heat well. It is used in fire-fighting suits, and prevents flames reaching a firefighter. Another silicon compound is silicone, which can be moulded into any shape, and is used in a wide range of products from **baking moulds** to **watches**.



This semi-metal is named after the country Germany. It was discovered there in 1886 by chemist Clemens A Winkler, nearly 20 years after Russian chemist Dmitri Mendeleev predicted its existence and properties. Germanite is a mineral rich in germanium,

but this element is mainly extracted from the ores of silver, copper, and lead. One of its compounds, germanium oxide, is used in wideangle **camera lenses**. It is also used in some **microchips** and in a number of **car sensors** that aid in navigation.




#### Tin was one of the first metals used


**by humans**. As long as 5,000 years ago, tin was mixed with copper to make bronze, an alloy that was stronger than either pure metal. The ore **cassiterite** is the main source of **pure tin**. Uses for tin are many, including plating steel objects, such as **cans**, to stop them corroding. A compound called tin chloride is used for dyeing silks. This metal continues to be used in a variety of tough alloys, including **pewter**, soft solder, and bronze.



### The chemical symbol for lead, Pb, comes from the Latin word *plumbum*.

This is where the word "plumber" comes from: in ancient Roman times, water pipes used in plumbing were made from this soft metal. Lead compounds are found in the minerals **crocoite**, **anglesite**, and **galena** – the main source of **pure lead**. Lead was used far more commonly in the past as an important ingredient in paints, hair-dyes, and insecticides. A common historical use was in **glassware**. It has limited applications today. Lead can Pure strip of lead refined in a laboratory

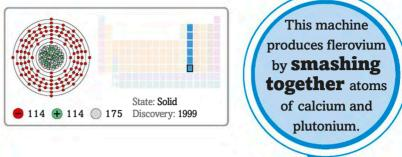




Flashings, or "lead sheets", cover exposed corners on roofs to make them waterproof.


because it absorbs radiation. It is also used in weights for diving, car batteries, and bendy **"flashings"** for sealing roofs. Lead fell out of favour because it turned out to be poisonous.

## **Flerovium**





Particle accelerator at Joint Institute for Nuclear Research, Dubna, Russia

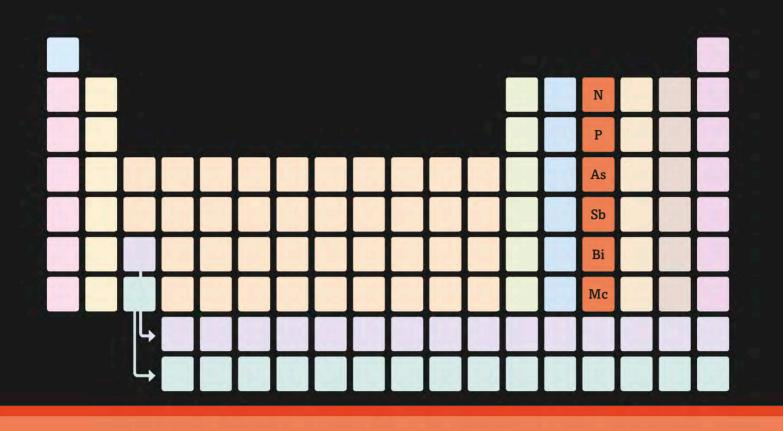


Georgy Flerov

Flerovium takes its name from the **Russian scientist** Georgy Flerov. He founded the **Joint** Institute for Nuclear **Research** in Dubna. Russia, where this element was first produced in a particle accelerator (a machine in which atoms are smashed together). Flerovium is highly radioactive and its atoms last for only a few seconds before breaking apart.

The Carbon Group





### **The Nitrogen Group**

This group includes different types of natural element – non-metals, semi-metals, and dense metals – as well as moscovium (Mc), an artificial element. The group is also known as "pnictogens". This derives from the Greek word *pnígein*, which means "to choke" and refers to the potential toxicity of nitrogen (N) in certain forms.



Atomic structure Members of this group have atoms with five electrons in the outer shell. These atoms can form up to three bonds at the same time.



Physical properties All the members are solids, except nitrogen (N). The density of elements increases down the group: bismuth (Bi) is 8,000 times denser than nitrogen.

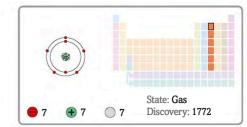


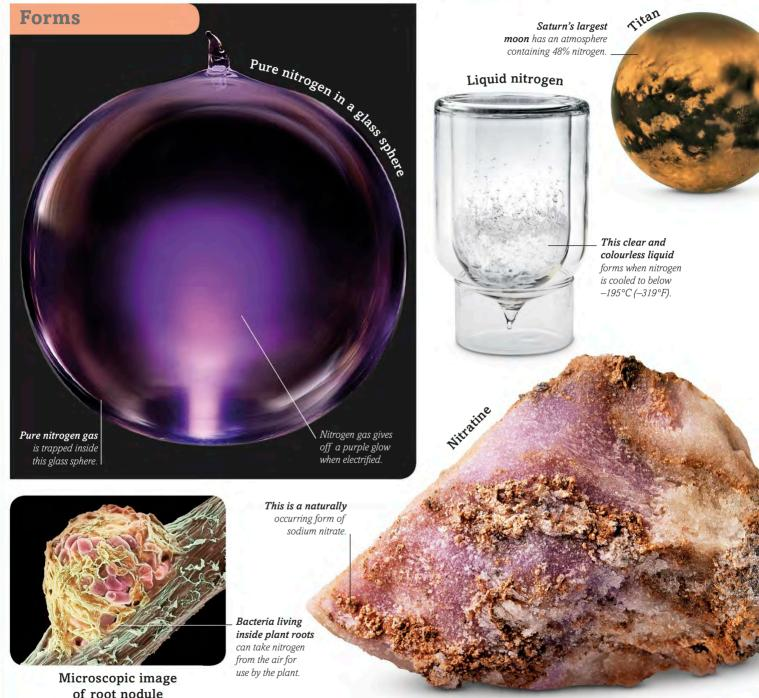
Chemical properties Phosphorus (P), which exists in two main forms, is reactive, but the others in this group are fairly stable.



Compounds When reacting with three hydrogen (H) atoms, all members of the group form reactive gaseous compounds called hydrides.








Nitrogen surrounds us all the time because it is the transparent gas that makes up nearly three-quarters of Earth's atmosphere. Since pure nitrogen does not react easily, its liquid form can be used to freeze and preserve items such as blood and tissue samples. **Nitratine** is one of the few minerals rich in nitrogen. Some useful nitrogen compounds can be made by industrial processes. A group of nitrogen compounds is used in explosives, including **TNT** and **nitroglycerine**. When ignited, they explode because the bonds

The Nitrogen Group


154



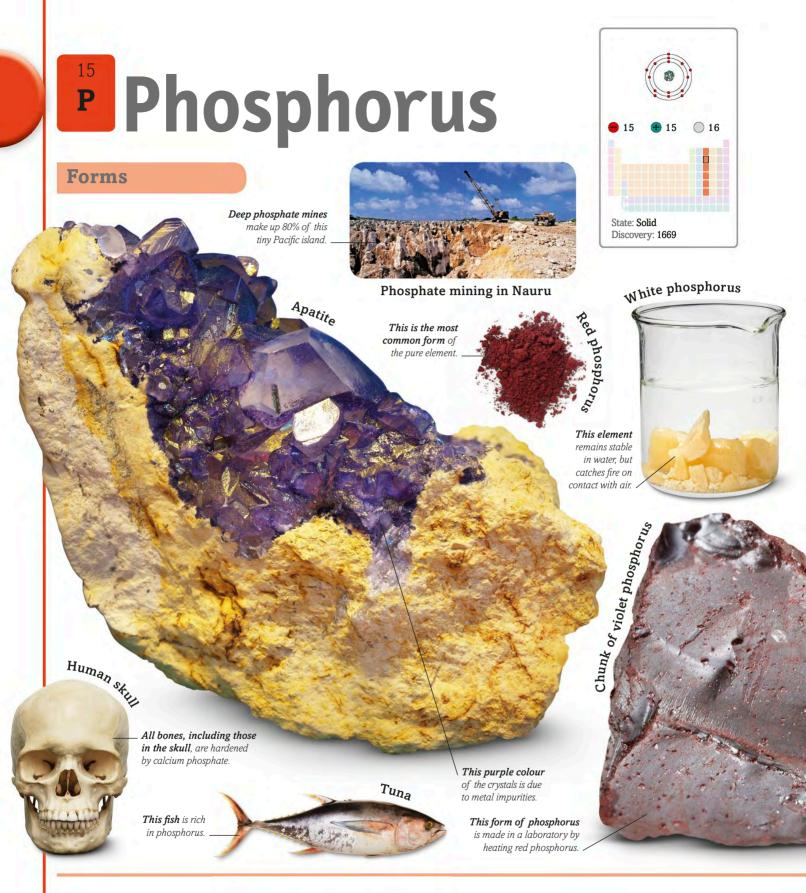
between nitrogen atoms detach very quickly. Nitrogen fuels, such as nitromethane, are used in **drag bikes**, providing a lot more power than carbon-and-hydrogen only fuels, such as petrol. The compound hydrazine is used in thrusters on spacecraft, such as the **Phoenix Mars Lander**. Some nitrogen compounds are put in **dyes** and **glues**. An industrial technique called the Haber process turns nitrogen and hydrogen gas into ammonia, a liquid commonly used to make **nitrogen fertilizers**. When mixed with soil, these fertilizers boost plant growth.



**DRAG RACING** Zooming along a dead straight track, these all-powerful dragsters accelerate all the way to the finish line. They contain massive engines filled with an extra-powerful fuel called nitromethane, which is often shortened to "nitro". Burning eight times faster than regular petrol used in most cars, this super fuel can push dragsters to speeds in excess of 480 km/h (300 mph).



Nitromethane contains carbon, hydrogen, and nitrogen, but it is the latter element that really gives this fuel its immense power. During the process of combustion – when oxygen is mixed with the fuel in the race car's mighty engine – nitromethane burns so violently that nitrogen escapes from the fuel and returns to its pure form. This chain of events leads to a release of energy, which propels the dragsters to breakneck speeds. Although these races are an incredible spectacle to behold, driving using nitromethane can be dangerous due to the explosive nature of nitrogen when used in this way: drag racers are taking a risk to win.



**Phosphorus was accidently discovered by German alchemist Hennig Brand**. In 1669, in his quest for the mythical Philosopher's Stone (a material some believed could turn any metal into gold), he boiled a large pot full of urine for days. This produced a mysterious glowing substance, which he called phosphorus, meaning "giver of light". Phosphorus is the first element to have a discoverer with a recorded name. It is never pure in nature, and occurs in different minerals. Phosphorus has several flammable,

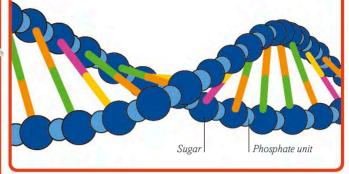
#### LIFE'S BUILDING BLOCKS

This light, strong

calcium phosphate.

china contains

DNA – short for deoxyribonucleic acid – is like a mini database packed with instructions telling your body how to work properly. It consists of a chain of molecules and looks like a twisted ladder called a double helix. The edges are sugar molecules linked together by units containing phosphorus.




These flexible fibres are composed of phosphate-rich glass. Safety match box Fibre optics

China tea set

Uses

Spraying ammonium phosphate over burning material cuts off its supply of oxygen. This extinguishes the fire.



Spraying crops with phosphates kills pests, such as insects.



Pesticides

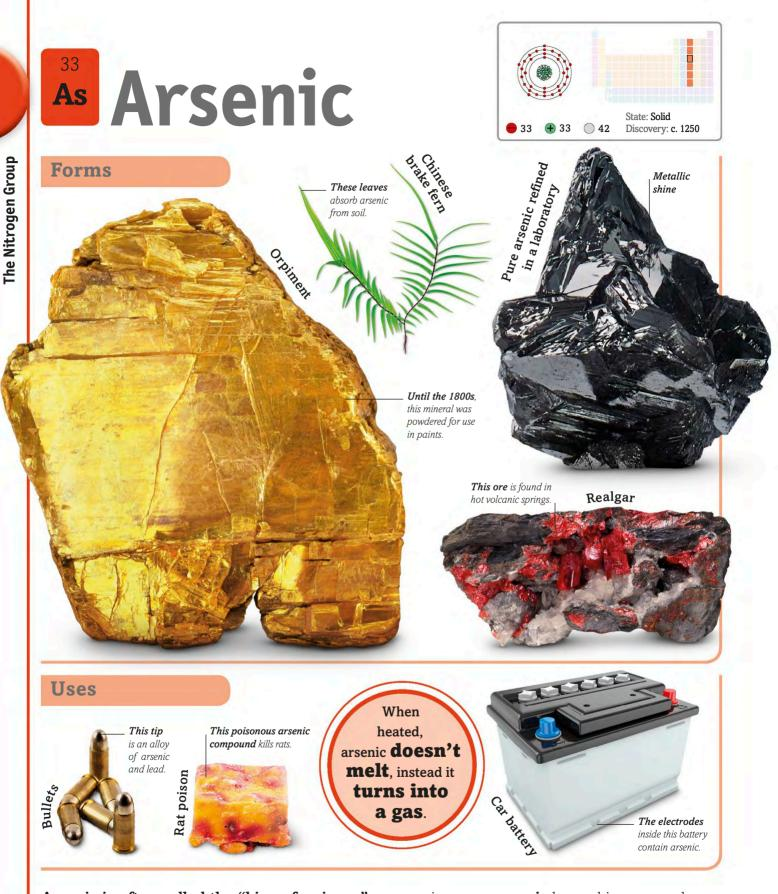
This fertilizer contains ammonium phosphate to boost plant growth.

Fertilizer

solid forms, including **red**, **white**, black, and **violet**. The glow seen by Brand was caused by white phosphorus reacting with oxygen. Phosphorus is mainly found in **phosphate** minerals (in which phosphorus links to oxygen), such as **apatite**, its main ore.

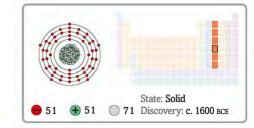
Fire extinguisher


Phosphates are present in **fine china**, and are an important ingredient in **fertilizers**. The strips on the sides of **safety match boxes** contain pure phosphorus. More complex phosphorus compounds used in **pesticides** are poisonous.



Arsenic is often called the "king of poisons". Every form of arsenic – either pure or in a compound – is poisonous to animals. In fact, arsenic poisons have been used for centuries. This semi-metal is found in several minerals with striking colours, including **orpiment**. Naturally occurring **pure arsenic** has a shiny, grey colour. Arsenic compounds are used in making some **rat poisons**. The leading use of arsenic today is for strengthening lead. This is done by mixing arsenic with lead to create a tough alloy that is often used in **car batteries**.

# <sup>51</sup> Antimony





Antimony gets its name from the Greek word *anti-monos*, meaning "not alone".

This may refer to the fact that the element is never found pure in nature, but is always found combined with heavier metals, such as lead. The element's symbol, Sb, comes from *stibium*, the Latin word for kohl, a form of eye make-up. The mineral ore **stibnite** is the largest source of **pure antimony**. Its pure form is mostly used to make hard alloys, such as that in the **metal type** used by some printers. Ancient **Egyptian kohl** was made from powdered stibnite.




Bismuth is a radioactive element but its atoms are relatively stable and last for millions of years. People have known about bismuth for centuries. The Incas of South America added it to weapons made of the alloy bronze to harden them, while

ancient Egyptians used a bismuth mineral to make their cosmetics glittery. Pure bismuth forms an oxide in air that is seen as colourful crystals called **hopper crystals**. This element is very brittle and has few uses when not in a compound form. Yellow bismuth




pigments are used in paints and **cosmetics**, while several bismuth compounds are also in **medicines**. An alloy of bismuth and tin is an ingredient in fire sprinklers.

### Moscovium



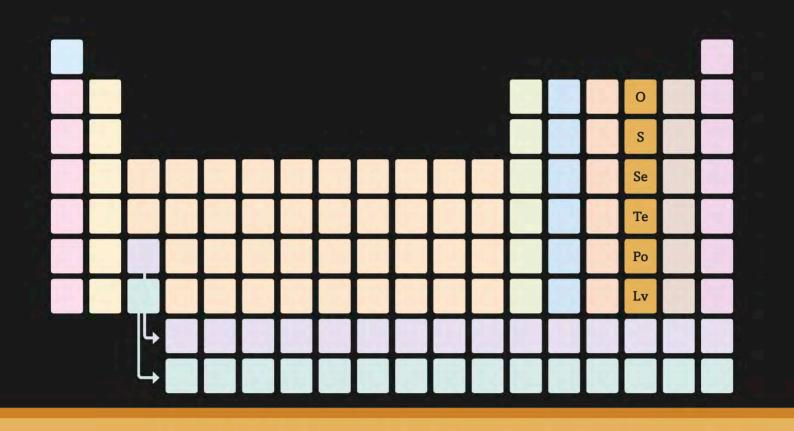
This is one of the machines in this research centre.



Joint Institute for Nuclear Research, Dubna, Russia

Only about a hundred or so atoms of this heavy, artificial element have been made. Moscovium was first created at the Joint Institute for Nuclear Research in Dubna, Russia. A team of Russian scientists, led by Yuri Oganessian, created this element by smashing americium atoms with parts of calcium atoms. It is named after the Russian capital city of Moscow. This element is extremely radioactive, and its atoms break up within a fraction of a second. Scientists think that moscovium would be a dense, metallic solid but with such small samples, they can only measure how big the atoms are before they break up.

Pure tellurium (Te) can form silvery crystals.



## The Oxygen Group

This group does not include any natural metals. The first two members, oxygen (O) and sulfur (S), are non-metals widespread in nature. The remaining three natural elements are semi-metals. Only the artificial member, livermorium (Lv), is thought to be a metal, but chemists don't really know for sure.



Atomic structure All members have six electrons in the outer shell of each atom. This electron structure makes these elements highly reactive.



Physical properties The members of this group are solids, except oxygen (0), which is a gas at room temperature. The density of the elements increases down the group.



Chemical properties The reactivity of these elements decreases down the group. Oxygen is always involved in the process of combustion.



Compounds These elements can form compounds with each other. They all react with carbon (C) to form compounds, some with strong smells.



The flame is steady in the presence of oxygen. Candle wax is made of a flammable carbon compound, which acts as a fuel.

#### Oxygen is the most common element in

**Earth's crust**. Oxygen and its compounds make up half of all rocks and minerals on our planet. In the atmosphere, **pure oxygen** makes up around one-fifth of the air. This element is a transparent gas. Life on Earth depends on oxygen for survival. Animals breathe in air to collect the oxygen in it. Our bodies' cells then use that oxygen to break apart sugars to release energy, which powers our bodies. Another process that involves oxygen is the burning reaction called combustion, in which oxygen

The **Oxygen** Group



This cylinder takes in oxygen along with the fuel.

The piston then squeezes the mixture of oxygen and fuel.

Hot steel may have impurities that are burned away using pure oxygen

> This piston is pushed down when the mixture explodes.

> > combustion engine Internal

The oxygen

in this

cylinder

is given to patients in controlled amounts.

The up-and-down motion

of the pistons makes the

wheels of a car spin.

oxygen cylinder

Medical



The oxygen in this cylinder can last for up to 30 minutes.



Scuba diver

This rocket carries liquid oxygen that mixes with the fuel to produce hot gases, which help the rocket lift off.

> This flammable gas-oxygen mixture burns hot enough to melt metal.

Antifree te This liquid contains an oxygen compound that prevents water from freezing in

an engine.

Oxygen is colourless as a gas, but looks pale blue

Mountaineers have to adjust slowly to changing levels of oxygen as they climb higher.

as a liquid.

Mountaineer with oxygen supply

reacts with a fuel and produces **fire**. Oxygen is also used up when it reacts with other elements to form compounds called oxides. However, it is replenished by **plants** through a process called photosynthesis, which releases fresh oxygen. Car **engines** are powered by the combustion

of petrol or other fuels. Oxygen is also useful in the **making of steel**. Tanks of oxygen let mountaineers breathe easily in environments that have low levels of this gas. Rockets, such as the Atlas V, carry liquid oxygen to burn fuel in the absence of air in space.

Welding torch

AV-028

Atlas V rocket



Known since ancient times, sulfur is one of the few non-metals that can be found pure in nature. This yellow, crystalline element is found in large amounts near volcanic craters. Another name for sulfur is "brimstone", which refers to the way its crystals burn, melting into a blood-red liquid. In some religions, brimstone is thought to be the fuel that burns in the underworld. **Pure sulfur** is extracted from underground deposits using hot water. The hot **liquid sulfur** is then pumped to the surface. This element is a common ingredient in many



minerals, such as **celestine**. Many sulfur compounds smell bad. For example, the rottenegg smell of volcanic pools is due to hydrogen sulfide gas. Other examples include **skunk** spray, the gaseous substance emitted by chopped **onions**, and the odour of the **titan arum**  flower. There are many uses for this non-metal. Its compounds can harden natural rubber for use in **tyres**, preserve **dried fruits**, and make strong **battery** acids. The element has antibacterial properties and is used in antibiotic medicine, such as **penicillin**.



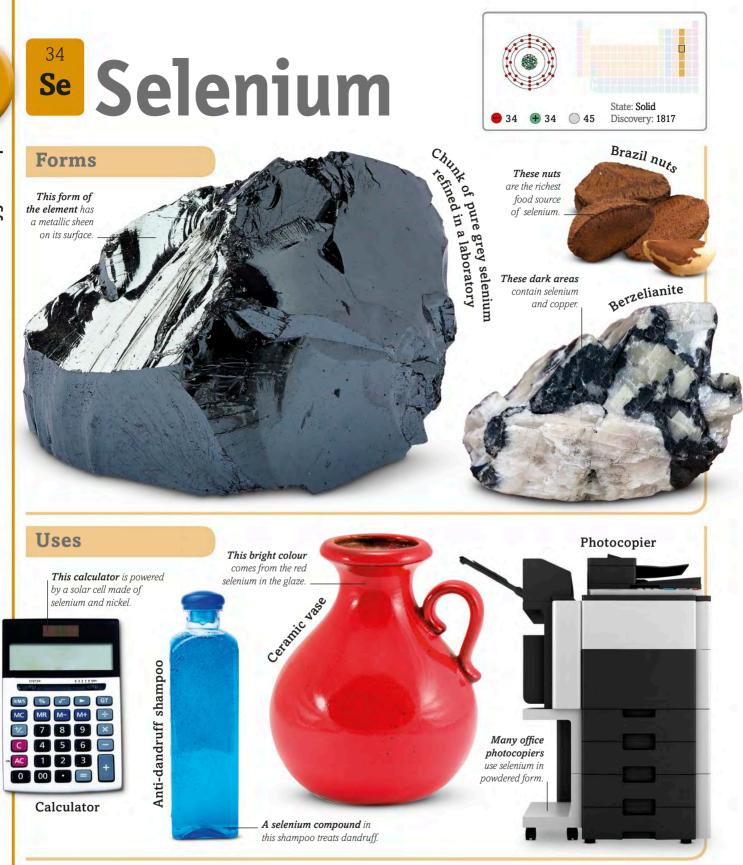
#### **DANAKIL DEPRESSION** This hot spring in Africa's Danakil Depression is surrounded by a yellow crust of pure sulfur. The sunken region between Ethiopia and Eritrea in East Africa is a wild

volcanic area, packed with erupting craters, arid deserts, boiling mud, and pools with unusual colours caused by the presence of sulfur and many mineral salts.



At more than 100 m (330 ft) below sea level, the Danakil Depression is one of the lowest points on Earth's surface. This area receives little or no rainfall and the weather is hot and dry, with temperatures soaring above  $50^{\circ}C$  ( $120^{\circ}F$ ). The scalding green water of the springs inside the depression contains pure sulfur as well as a toxic sulfur

compound called sulfuric acid. As the water evaporates, sulfur deposits build up around the edges of the pools, making beautiful shapes across the vast landscape. Tourists visit to marvel at the remarkable sights at Danakil, even though the inhospitable conditions in the area give it the title of the "cruellest place on Earth".

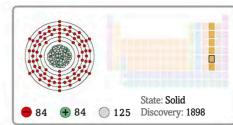


Selenium is named after Selene, the Greek goddess of the Moon. This element is a semi-metal and so has the properties of both metals and non-metals. Selenium has two main pure forms: grey selenium, which is a hard substance, and red selenium, which is a soft powder. The most common use of selenium is as an ingredient that provides colour in glass and **ceramics**. Selenium is sensitive to light, so it is used in solar cells that convert sunlight into electricity. It is also utilized in **photocopy machines**.



**Tellurium is one of the 10 rarest elements on this planet**. It gets its name from the Latin word *tellus*, which means Earth. This element is often found as a compound with another element, such as the metal nickel, as in the case of the ore **melonite**. Tellurium is also produced as a waste product when lead and copper are refined. **Pure tellurium** can take on two forms: a shiny, metallic solid or a brown powder. This element is mainly used in the glass of **fibre optics**, which carry high volumes of information much faster than copper cables.


# Polonium





#### Polonium is very radioactive: 1 g (0.03 oz) of this metal quickly heats up to 500°C (932°F) because of the radiation it emits.

This element was discovered by Marie and Pierre Curie in 1898. Marie named it after Poland, her homeland. It is rare in nature, and is normally produced in nuclear reactors. Despite its radioactivity, this element is used in a few ways. It can trigger the explosion of **atom bombs**. It heats and powers spacecraft, such as the Russian **Lunokhod rovers**, which landed on the Moon in the 1970s.

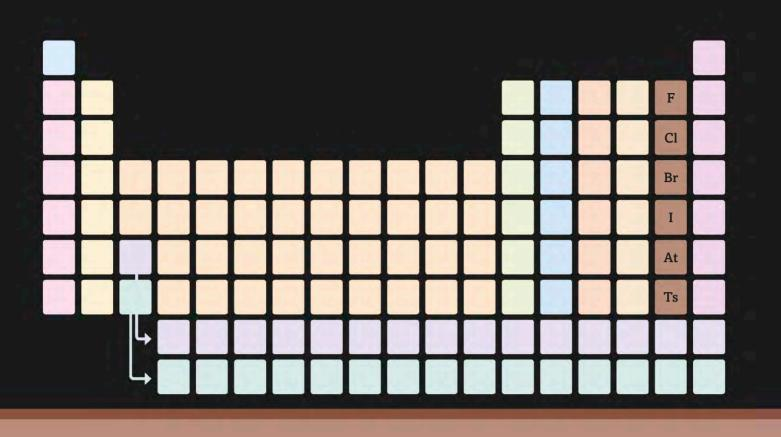


Lawrence Livermore National Laboratory, California, USA

When livermorium atoms were first produced in 2000, they broke apart in a fraction of a second. The first successful attempt to create atoms of this element was made at the Joint Institute of Nuclear Research at Dubna, Russia. The team worked with material provided by the **Lawrence Livermore National Laboratory** in California, USA. This highly radioactive element was produced by firing calcium atoms at curium atoms in a particle accelerator (a machine in which atoms are smashed together).

This glass sphere contains pure iodine (I).

and the second



## The Halogen Group

One of the most reactive groups in the periodic table, this set includes non-metals. The name "halogen" means "salt former", which refers to the way that elements in this group react with metals to form salts, such as sodium chloride, widely known as common salt. Scientists don't know much about tennessine (Ts), an artificial halogen.



Atomic structure All members have seven electrons in the outer shell of each atom. There is space for one more electron in each outer shell.



Physical properties Bromine (Br) is the only halogen that is liquid. Fluorine (F) and chlorine (Cl) are gases, while iodine and astatine (At) are solids.



Chemical properties Every halogen atom receives one electron from other atoms to form a compound. Reactivity decreases down the group.



Compounds The halogens react with hydrogen (H) to form acidic compounds. Halogen compounds are used in products such as bleach.



*This precious gemstone* contains 20.7% fluorine.

This highly reactive element is incredibly dangerous when pure: just a tiny amount added to the air can kill a person. A pale yellow gas, fluorine reacts with brick, glass, and steel, burning a hole straight through them. Because it is so dangerous, pure fluorine is often stored in nickel containers that can resist its attack. Minerals such as **cryolite** and **fluorite** contain this element. This gas and its less harmful compounds have a wide variety of uses. Hydrofluoric acid is a toxic liquid used to etch patterns on glass, as seen in some **glass vases**.

#### Uses



**HENRI MOISSAN** 

Some glazes used to coat ceramics contain fluorine minerals. When heated, these glazes release fluorine, which hardens the ceramic underneath. Another compound called polytetrafluoroethylene (PTFE) is commonly used to make **non-stick pans**: this material is slippery and prevents food that has burned while cooking from sticking to the pan. Thin fibres made of PTFE are also used to make lightweight, **waterproof clothing**. One of the most common uses of fluorine compounds is in **toothpaste**: they toughen teeth against decay.



Chlorine is named after the Greek word chlóros, which means "pale green", a reference to the colour of this gaseous element. Chlorine is a highly reactive gas that forms a number of compounds, and does not exist pure in nature. The most common chlorine compound is sodium

chloride, found in nature as the mineral **halite**. Chlorine compounds are important for the body and are used by muscles and nerves. They are also present in sweat. As it is poisonous in its pure form, chlorine gas was used as a weapon during World War I: soldiers had to wear masks for protection

180



against this weapon. Today, chlorine is used in many ways. Its compounds are present in everything from **running shoes** to **choloroform**. It reacts with hydrogen to make hydrochloric acid, an industrial cleaner. This corrosive liquid eats away at most metals, releasing hydrogen gas. A weaker

chlorine acid is used to clean water in **swimming pools**, while **bleach** and other cleaners use chlorine compounds to kill germs. One of the most widely used plastics, **polyvinyl chloride (PVC)**, contains chlorine. It is a tough plastic, used to make many rigid objects.




**OCEAN CLEAN UP** Chlorine is a common ingredient in cleaning products, and can be used for scrubbing everything from bathroom tiles to ocean floors. These divers are trying to remove harmful seaweed in the Mediterranean Sea using the power of chlorine. This green weed grows quickly and can potentially kill other sea plants by depriving them of their essential nutrients. Some fish are also poisoned if they eat this toxic weed.



The two divers use chlorine twice in the cleaning process. First, they cover the thick seaweed with a sheet made of PVC, a tough plastic containing chlorine. Next, they pump a compound of sodium and chlorine called sodium hypochlorite under the sheet. This powerful liquid bleach kills the unwanted seaweed. Several weeks later, the divers return to remove the PVC sheets. The invading seaweed will not regrow, and the plants on the seabed will gradually return. Although chlorine is highly reactive and can damage skin and other body parts, divers are well-protected by their rubber wetsuits.

# Br Bromine





Bromine is the only non-metal that is a liquid at room temperature. A thick vapour given off by this liquid is dangerous if breathed in. **Pure bromine** is never found in nature. Its compounds can easily mix in

water, and are found dissolved in seawater

and extremely salty lakes, such as the **Dead Sea** in the Middle East. Solid bromine salts, including **potassium bromide**, collect as the water evaporates away, leaving behind crusts of white crystals. Bromine can then be extracted from the solid salts. A common

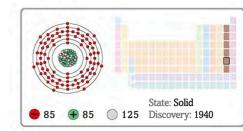


use of this element is as a disinfectant to clean water. It works better than chlorine in hot tubs as chlorine escapes into the air easily from the warm water. The concentration of bromine in swimming pools can be regulated using **chemical test kits**. Bromine compounds can be used in film photography in which images are printed using chemicals on **negatives**. Today, bromine is mainly used in **fireproof material**, such as firefighter suits or furnishings, because it doesn't catch fire easily.



**Iodine is the only halogen that is solid at room temperature**. The element forms a purple gas when heated, and is named after the Greek word *iodes*, which means "violet". Iodine was first discovered in seaweed, and many plants and animals in the sea have high levels of iodine. Seafood, including **crabs** and fish, provide the element in our diet. The human body needs small amounts of iodine to make an important substance called thyroxine, which helps us grow. Iodine is also used to make **printing ink**, red and brown food dyes, and disinfectants.

# At Astatine




*Inside this mineral*, *unstable atoms* of the element francium are breaking apart, forming astatine atoms.

Atoms of astatine are unstable. and typically break down after just a few hours, into atoms of lighter elements, such as **bismuth**. This radioactive element itself forms in a similar way when atoms of a heavier element called francium break apart. Tiny amounts of this rare element are found in uranium ores, such as **uraninite**. The Italian physicist Emilio Segrè was one of the first scientists to isolate a sample of pure astatine. He was able to do so by using a particle accelerator: this is a machine that smashes together atoms and then studies the results

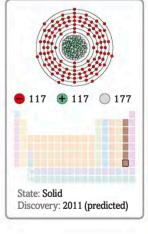


Tennessine

Nuclear Reactor, Oak Ridge National Laboratory, Tennessee, USA

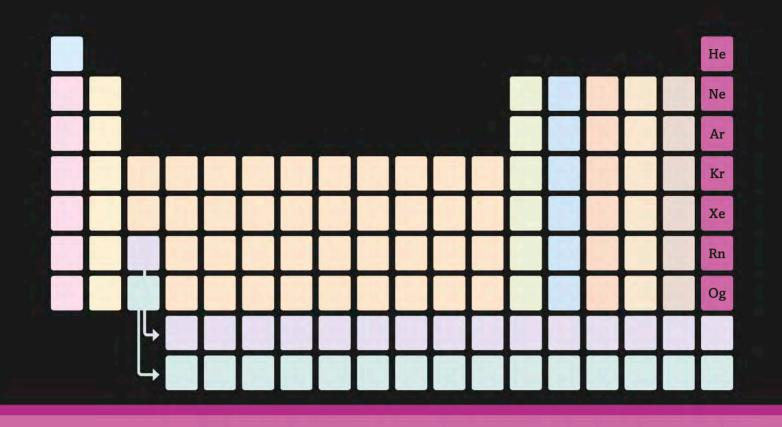


Atoms of tennessine **existed for a few seconds** after they were formed.



**Tennessine is the youngest element in the periodic table**. It was produced in 2011, in the Russian city of Dubna. The element was named after the US state of Tennessee, home to the **Oak Ridge National Laboratory**, which houses one of the first, large-scale nuclear reactors ever built. Only a few atoms of this halogen element have ever been made. Even so, scientists have predicted it to be a semi-metal, not a non-metal like all the other halogens.

Krypton (Kr) becomes visible only when it is electrified.



# **Noble Gases**

The group on the far right of the periodic table belongs to the noble gases. These elements are described as "noble" because they do not react with the other "common" elements, such as oxygen (O). Their atoms never form bonds in nature, not even with atoms of their own kind, and so they are always gases at room temperature.



Atomic structure Apart from a helium (He) atom that has two electrons in its outer shell, all other elements in this group have atoms with eight electrons.



Physical properties All the members of this group are colourless gases. Going down the group, the density increases – radon (Rn) is 54 times denser than helium.

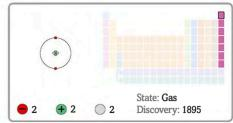


Chemical properties Noble gases never react in nature. In the laboratory, heavier noble gases can be forced to form compounds with fluorine (F).



Compounds These gases form no natural compounds. However, xenon (Xe), krypton (Kr), and argon (Ar) can be made to form compounds.


# Helium





#### Uses

A particle accelerator is a machine that smashes atoms together: this one uses liquid helium to cool its parts.



Large Hadron Collider, CERN, Switzerland

Helium-cooled MRI scanner

#### Helium is the second lightest element

after hydrogen. This transparent gas was first discovered in 1868 by Sir William Ramsay, a Scottish chemist. Today, we know that a guarter of all the atoms in the Universe are helium. It is one of the main gases in the atmospheres of

giant gas planets, such as **Saturn**. Being so light, however, helium is very rare on Earth: it escapes from our atmosphere into space. It was not until 1895 that chemists managed to collect a sample of helium gas coming from uraninite, a radioactive uranium mineral. Today, helium is

Gas flare rig



collected from underground reservoirs or is found mixed in natural **gas** and oil. Unlike hydrogen, which is very reactive, helium is a noble gas and does not react at all. This property makes it safe to use in objects such as **party balloons** and **airships**. To turn helium into a liquid, it must be cooled to an extreme temperature of -269°C (-452°F). Liquid helium is used to make things very cold, including the powerful magnets used to make **maglev trains** float along special tracks. **MRI scanners** also use liquid helium for cooling.

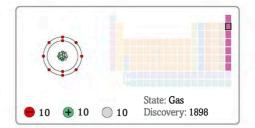


**NEBULA** This glowing nebula (cloud of gas and dust) is the Crescent Nebula. It is so vast that our entire Solar System would fit inside it seven times over. The nebula's light comes from a super-heated star at its centre. Known as WR 136, this star is 15 times heavier than our Sun and 250,000 times brighter. Its immense power comes from its fuel – helium.



Helium makes WR 136 hot and bright. The star once burned using hydrogen, like our Sun. Hydrogen atoms smashed together in the star's core until they became helium atoms, releasing energy in the process. However, the star ran out of hydrogen about 200,000 years ago. It began smashing together helium atoms instead, and ballooned into a gigantic red star, sending out a cloud of gas that spread around it. The star is producing a wind of electrified gases that hurtles out at 1,700 km (1,056 miles) every second. This wind continues to crash into the gas cloud, making it glow into the nebula we see. Eventually, WR 136 will run out of helium and its other fuels, and explode into an enormous fireball called a supernova.







Neon is a rare element: it makes up just 0.001 per cent of our atmosphere. Some of it was locked in Earth's rocks when the planet formed, and this is released into the air by **volcanic eruptions**. **Pure neon**, a transparent gas, is extracted by cooling air to a temperature of -189.34°C (-308.81°F), at which point the neon gas in the air turns to liquid. Neon can be mixed with helium to create research **lasers**. However, it is most commonly used in lighting, such as in **illuminated signs** or as bright warning beacons in the path of aircraft at airports.



Argon is the third most abundant gas in the atmosphere, after nitrogen and oxygen. It undergoes no reactions with any other element, and was named after the Greek word *argos*, meaning "idle". Argon does not conduct heat well so it is put in **double-glazed windows**,

and in **diving suits** during cold, deep dives. Its lack of reactivity is useful. Argon is used in **museum displays** to protect delicate exhibits. It also stops metals reacting during hot **welding**. This element can also be useful in the production of titanium.



The word krypton means the "hidden one" in Greek. This element exists as an inert gas in nature, which means that it does not react with almost any other element. Krypton is not found in any minerals and only tiny amounts of it can be found in the air. **Pure krypton** produces a very bright white light when electrified with a current, which makes it ideal for use in **flash bulbs**. Krypton can react with the element fluorine to form the compound krypton fluoride, which is used to power some kinds of **laser**.



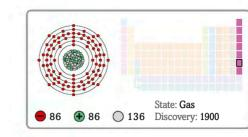
#### Xenon is so rare that there is only one atom of this gaseous element for every 10 million atoms in the air. Like the other noble gases,

xenon is colourless and odourless. It glows brightly when electrified, making it useful in very powerful lamps, such as those used in **film projectors** and

**car headlights**. The gas is harmless when breathed in and can be used as an **anaesthetic**. When preparing food, **xenon lamps** can purify the air. To propel spacecraft, xenon is used in some rocket engines that produce streams of fast-moving, electrified atoms.

# Radon

This uranium mineral releases radon gas, as radioactive metals in it break apart.



These yellow crystals belong to another uranium mineral called uranophane.

Uraninite

#### Radon is the only natural

radioactive noble gas. This element is produced by the breakdown of uranium and other radioactive metals. Being a gas, radon escapes from minerals, such as **uraninite**, into the air. Radon is very radioactive and breathing it in can cause illness, such as lung cancer. In most places, the amount of radon in the air is incredibly tiny. However, its levels are high around volcanic springs and mud, where it bubbles out with other hot gases. Radon is also present in the water at geothermal **power plants**, which use heat energy from deep, volcanic rocks to make electricity. Radon is also more common in areas rich in granite rock. In these places, people use test kits to monitor their homes' radon levels.

It takes only **3.8 days** for half of radon's atoms to split into atoms of other elements.

> As it decays, a compound called thorium dioxide emits radon.

The muddy water from volcanic springs contains radon.

# Hot springs in Lisvori, Greece

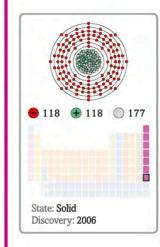
These pipes draw water containing radon from deep under the ground, and this is then used to power the plant.



*This kit* collects radon from the air so the amount of the gas in the area can be measured.



# **Oganesson**





Yuri Oganessian

The heaviest element yet made is oganesson. Scientists think it would be solid at room temperature, but it may really be an unreactive, noble gas. However, only a few atoms have been created so far, so its properties are not well understood. Oganesson was first produced by a team of Russian and American scientists who smashed californium and calcium atoms together at the **Joint Institute for Nuclear Research** in Dubna, Russia. The element was named after **Yuri Oganessian**, the leader of the team.



Joint Institute For Nuclear Research, Russia

# Glossary

#### Acid

Glossary

A compound that contains hydrogen, and releases ions of hydrogen when it is dissolved in water. These ions make acids very reactive.

#### Actinide

A member of a group of radioactive metals with relatively large atoms.

#### Alchemist

People who experimented with chemicals before the science of chemistry began. Alchemists thought they could turn ordinary metals into gold.

#### Alkali

A compound that takes hydrogen ions from water molecules when it is dissolved in water. Alkalis react with acids.

#### Alkali metal

A group of metals that make alkalis when they react with water.

#### Alkaline earth metal

A group of metals that are found in nature, mainly in alkaline minerals.

#### Alloy

A material made by mixing a metal with tiny amounts of other metals or non-metals. Steel is a common alloy used in buildings and railways.

#### Artificial

Something that does not exist in nature. Several elements, including all that are heavier than uranium, are artificially produced by scientists in laboratories.

#### Atmosphere

The mixture of gases that surrounds a planet or moon. Earth's atmosphere is a mixture of nitrogen, oxygen, and argon, with tiny amounts of several other gases.

#### Atom

The smallest unit of an element. Atoms are composed of protons, neutrons, and electrons. The atoms of a particular element all have the same number of protons.

#### Atomic number

The number of protons in an atom of an element. Every element has a unique, unchanging atomic number.

#### Battery

A device containing chemicals that react to produce an electric current. There are two main kinds of battery: rechargeable and non-rechargeable.

#### **Boiling point**

The temperature at which a liquid gets hot enough to change into a gas.

#### Bond

The attraction between atoms that holds them together in an element or a compound.

#### Brittle

A way of describing a hard solid that shatters easily.

#### Carbonate

A compound that contains carbon and oxygen atoms, as well as atoms of other elements. Many minerals are carbonates.

#### Catalyst

A substance that speeds up a chemical reaction.

#### Chemist

A scientist who studies the elements, their compounds, and chemical reactions.

These vanadinite **crystals** contain the element vanadium.

#### Chemistry

The scientific study of the properties and reactions of the elements.

#### Chemical

Another word for a substance, generally meaning a compound made from several elements.

#### Combustion

A chemical reaction, involving oxygen, in which a fuel burns to produce heat and light in the form of flames.



Flames are the result of **combustion**.

#### Compound

A substance made of the atoms of one or more elements that are bonded together in a particular combination.

#### Conductor

A substance that lets heat or electricity flow easily through it.

#### Contract

To make or become smaller. Solids, liquids, and gases usually contract when the temperature goes down.

#### Corrosion

A chemical reaction that attacks a metal, or other solid object, usually due to the presence of oxygen and water.

# Glossary

#### Crystal

A naturally occurring solid substance whose atoms are arranged in a regular three dimensions pattern.

#### Decay

A process in which unstable atoms of radioactive elements break apart. The atoms of one element are transformed into those of another element during decay.

#### Density

The amount of matter held within a known volume of a material.

#### Dissolve

To become completely mixed into another substance. In most cases, a solid, such as salt, dissolves in a liquid, such as water.

#### Earthenware

A basic form of pottery, in which clay is heated to make it form hard structures.



#### Electrolysis

A process in which a compound is split into simpler substances using an electric current. Many elements, such as aluminium, are purified from their compounds in ores in this way.

#### Electrode

An electrical contact in an electric circuit. Electrodes can have a positive or negative charge.

#### Electron

A negatively charged particle inside an atom. Electrons orbit the atom's nucleus (or core) in layers called shells. They are also exchanged or shared by atoms to make bonds that hold molecules together.

#### Element

A pure substance that cannot be broken down into any simpler substances. Elements are the building blocks of matter. There are 118 known elements on Earth.

#### Expand

To make or become bigger. Solids, liquids, and gases usually expand when the temperature rises.

#### Fission

A process in which the nucleus of an unstable atom splits in two when it collides with a neutron. It releases more neutrons that start the cycle again, and this continues as a chain reaction. Many unstable nuclei undergo fission spontaneously, without being hit by a neutron. Fission releases a lot of energy. The process is used to generate electricity in nuclear power plants, and it can trigger atom bomb explosions.

#### Flammable

A way of describing a material that can catch fire easily.

#### Fusion

A process in which small atoms, such as those of hydrogen, are fused together with such force that they merge to form larger atoms, while releasing a lot of energy. The Sun is powered by the fusion of hydrogen atoms into helium in its central core.

#### Gas

A state in which the particles of matter (atoms or molecules) are not attached to each other, and move freely. A gas can flow, take any shape, and fill any container.

#### Group

A set of elements in a column in the periodic table. Elements in a group have similar properties because each atom has the same number of electrons in its outer shell.

#### Halogen

A member of a group near the far right of the periodic table. Halogens form salts with metals. They are reactive, non-metallic elements.

#### Hardness

A measure of how easy it is to scratch or cut a substance with another substance.

#### Hydroxide

A type of compound containing hydrogen and oxygen, and normally a metallic element.

This is a chunk of ytterbium, a **lanthanide**.



Ion

An atom or a group of atoms that have an electric charge. While atoms have no overall charge, they become positive ions if they lose electrons or negative ions if they gain electrons.

#### Insulator

A substance that does not let heat or electricity flow easily through it.

#### Isotope

A form of an element with atoms that have the same number of protons but a different number of neutrons.

#### Lanthanide

A member of a set of metals with relatively large atoms. The elements in this series sit with the actinides, below the main part of the periodic table.

#### **Laser**

A beam of light with a single wavelength, in which the waves are all perfectly in step. Lasers are used in electronics and surgery.



Milk is a type of **mixture**.

#### LED

Short for light-emitting diode. An LED is a device that produces light when an electric current passes through it. The colour of its light depends on the compounds used in it.

#### Liquid

A state in which the particles of matter (atoms or molecules) are only loosely attached to each other, and move freely. A liquid can flow and take any shape, but has a fixed volume.

#### Mass

The amount of matter in a substance.

#### Matter

The material that makes up everything around us.

#### Maglev

Short for magnetic levitation. This refers to some kinds of high-speed train that use magnets to propel themselves while hovering over a track.

#### Magnet

A solid object that produces a magnetic field, which attracts certain materials to it and can attract or repel other magnets. Magnetic Relating to a magnet.

#### Magnetic field

The force field around a magnet.

#### Melting point

The temperature at which a solid gets hot enough to turn into a liquid.

#### Metal

A type of element that is likely to react by giving away the outermost electrons in its atoms. Most elements are metals, and they tend to be hard, shiny solids. Mercury is the only metal that is liquid at room temperature.

#### Mineral

A naturally occurring solid compound – or mixture of compounds – made up of different elements. Every mineral has particular characteristics, such as crystal shape and hardness. Minerals are mixed together to make the rocks in Earth's crust.

#### Mixture

A collection of substances that fill the same space but are not connected by chemical bonds. Examples of mixtures are seawater, milk, and mud. The contents of a mixture can be separated by a physical process, such as filtration.

#### Molecule

A single particle of a compound. Its two or more atoms are bonded together.

#### Neutron

A neutral particle in the nucleus of an atom. A neutron is about the same size as a proton but it does not have an electric charge.

#### Noble gases

A group of elements that are unreactive and generally form no compounds with the other elements. This is because the outermost shells in their atoms are filled with electrons. This group sits on the extreme right of the periodic table.

#### Non-metal

A type of element that is likely to react by acquiring electrons in the outermost shell of its atoms. Non-metals are usually crystalline solids, such as sulfur, or gases, such as oxygen. Bromine is the only non-metal that is liquid at room temperature.

#### Nucleus

An atom's core, which contains its protons and neutrons. Nearly all the mass of an atom is packed into its nucleus.

#### Ore

A rock or mineral from which a useful element such as a metal can be purified and isolated.

#### Oxide

A compound in which oxygen is bound to one or more other elements.

#### Particle

A basic unit of which substances are made. Sub-atomic particles are units of which atoms are made including protons, neutrons, electrons, and many other smaller ones.

#### Particle accelerator

A machine in which atoms or sub-atomic particles are made to collide at high speeds. These collisions are then studied by scientists. Particle accelerators are used to produce artificial elements as well as study particles smaller than atoms. A cyclotron is a type of particle accelerator.

These petal-like shapes may form when desert sand mixes with barite, an **ore** of barium.

#### Period

A set of elements in a row in the periodic table. Each atom of the elements in the first period have one electron shell. Atoms in the second period have two electron shells

#### Periodic table

A table that identifies and classifies all known elements

#### Photograph negative

A film or plate that has been exposed to light to show an image with reversed colours.

#### Photosynthesis

A complicated set of chemical reactions by which plants make their food. They use the energy of sunlight to convert water and carbon dioxide into sugar and oxygen.

#### Pollution

Harmful substances that are released into the environment. Pollution can be chemical – a gas, liquid, or solid added to the air, water, or soil.

#### Pressure

A measure of how hard a force pushes on a surface. Pressure depends upon the strength of the force and the area of the surface

#### Proton

A positively charged particle in the nucleus of an atom. Protons attract electrons, and they circle the nucleus.

#### Radar

A system that detects the positions and speed of distant objects, such as aircraft.

#### Radiation

Energy released by atoms as light, infrared, ultraviolet (UV), and X-rays. The term "radiation" is also used to describe the rays given out by radioactive substances.

#### Radioactive

Describes a substance that contains unstable atoms, in which the nucleus breaks apart,

or decays. When a nucleus decays, it releases at least one particle and its atomic number changes, so that the atom becomes a different element.

#### Reaction

A chemical process in which atoms or molecules form bonds with each other to form a new compound or rearrange, to produce different compounds.

#### Renewable energy

A source of energy that will not run out, for example, wind.

#### Rust

The common name for the compounds that form when iron reacts with oxygen and water.

#### Salt

A compound that forms when an acid reacts with an alkali. Sodium chloride is the most familiar example of a salt.

#### Semi-metal

An element that has properties of both metals and non-metals.

#### Smelting

A chemical process that involves great heat in which a metal is extracted from its ore.

#### Solid

A state in which the particles of matter (atoms or molecules) are bound to each other, so they remain in fixed positions. A solid has a fixed shape and volume.

#### Stainless steel

An alloy of iron and carbon that also contains other metals. such as chromium, which stop the iron from rusting and increase its toughness.

#### Superconductor

A substance through which an electric current flows with no resistance; most substances resist the flow of electricity, and produce heat when current flows.

#### Svnthetic

Another word for artificial. Out of the 118 known elements on Earth. more than 25 are synthetically made.

#### Toughness

A quality of a solid that shows how difficult it is to break. Steel is very tough it may bend or twist, but is much harder to break.

#### Transition metal

A member of the set of metals that sit in the middle of the periodic table. Most metals belong to this set.



Another word for poisonous or harmful.

#### Transparent

Toxic

Another word for see-through. Glass, water, and air are transparent to light. Many materials are transparent to other forms of radiation.

#### Vacuum

An empty space that does not contain air or any other substance.

#### Vapour

A gas that can easily be changed back to a liquid, by cooling it or putting it

The green-grey layer that comes in contact with air.

> The Statue of Liberty is covered with a layer of verdigris.

# Index

Page numbers in **bold** indicate a main entry.

# A

acid rain 169 actinides 119 actinium 119, 120, 121 aerogel 147 aeschynite 122 aircraft 54, 133, 134-135 airships 191 alchemy 9 alkali metals 23 alkaline earth metals 37 aluminium 132-133. 134-135 Alvarez, Luis Walter 93 americium 123 amethyst 146 anaesthesia machines 197 Andes Mountains, Peru 28-29 anglesite 150 antimony 161 apatite 159 aphthitalite 30 aquamarine 38 aragonite 42 argenite 84 argon 195 Armbruster, Peter 104 arsenic 160 artificial joints 55, 64, 88 astatine 187 astronauts 97 Atlas V (rocket) 167 atom bombs 174 atomic clocks 34 atoms 12-13



Badlands National Park, USA 92 Balard, Antoine–Jérôme 185 balloons 21, 191 bank notes 113 barite 48 barium 36. 48-49 barometers 101 bastnasite 110 batteries 25, 59, 86 battery acid 169 bauxite 132 benitoite 48 berkelium 124 bervllium 38-39 Berzelius, Jacob 11 bicycles 78, 143 bismuth 152, 162-163, 187 bleach 181 body armour 55 Bohr, Niels 104 bohrium 104 bombs 21.174 Boric acid 131 bornite 68 boron 129, 130-131 Boyle, Robert 9 braggite 82 Brand, Hennig 158 brimstone 168 bromine 184-185 brookite 55 Buddha 98 Bunsen, Robert 11, 34 buses 21

### С

cadmium **86** caesium 11, **34** calaverite 96 calcite 42 calcium 42-43, 44-45, 199 californium 125, 199 cameras 40, 110, 148 cancer 86 cans 149 carbon 140-141, 142-143, 145 carbon monoxide testers 82 cars 25, 79, 197 cassiterite 149 catalytic converters 82, 83 caves 43, 59 celestine 168 ceramics 47, 172, 179 cerium 11, 111 chalcopyrite 68 chalk 43 Chandra X-ray Observatory (CXO) 93 chemical reactions 16-17 china 159 chlorine 180-181, 182-183 chloroform 181 chlorophyll 41 chromite 57 chromium 57 chrysoberyl 38 cinnabar 100 circuit boards 80, 85, 147 clay 131 Cleve, Per Teodor 115 clocks 34 clouds 85 coal 142 cobalt 52, 64-65 coins 67, 83, 84 colloids 17 columbite 77 combustion 166 compasses 93 compounds 17 conductors 68, 75, 133

copernicium 107 Copernicus, Nicolaus 107 copper **68-69**, 70-71 cosmetics 51, 162, 163 covalent bonds 17 crocoite 57, 150 Crookes, William 138 crvolite 178 cubic zirconia 115 Curie, Marie 51, 124, 174 Curie, Pierre 51, 174 curium 124 cutlerv 85 cyclotron particle accelerator 122, 127

## D

Dalton, John 11 Damascus Steel 56 Danakil Depression 170–171 darmstadtium **106** dating (rock) 33 Davy, Humphry 10, 46, 48 Dead Sea 184 death masks 97

Laboratory sample



Death Valley, USA 130 dental equipment 25, 76, 94 diamonds 142, 144–145 diaspore 136 diving clothing 183 DNA 159 dolomite 40 drag racing 155, 156–157 drill bits 89 drugs *see* medicines dubnium **102** dyes 155 dysprosium **115** 

## E

Earth's atmosphere 9 Einstein, Albert 125 einsteinium 125 electrical equipment 68, 70-71,80 electricity 47, 120 electrolysis 10 electromagnetism 13, 68 electrons 12 electronic devices 25 electroplating 69 engines 167 erbium 116 Esplanade Theatre, Singapore 133 europium 108, 113

euxenite 54 explosions 16 explosives 154




Fermi, Enrico 126 fermium 126 fertilizers 155, 159 fibreglass 81 fibre optics 173 film projectors 197 fingerprinting 91 fire 167 fire protection suits 132-133, 185 fireworks 27, 41, 47 flares 47 Flerov, Georgy 151 flerovium 151 flowers 168 fluorine 178-179 fluorite 178 Fly Geyser, USA 44-45 francium 35 fuel cell 95

## G

Gadolin, Johan 74, 114 gadolinite 54 gadolinium **114**  Gahn, Johan Gottlieb 59 galena 150 gallium 128, 136 galvanised steel 73, 73 garnierite 66 gases 8, 11, 20, 189 Gay-Lussac, Joseph Louis 131 geiger counters 121 geothermal power plants 198 germanite 148 germanium 148 Ghiorso, Albert 102 glass 31, 59, 112, 178 glucometer tests 83 glues 155 gold 96-97, 98-99 Golden Buddha, Vietnam 98 graphite 142 greenockite 86 groups 14, 15 guitars 67 gunpowder 31

L
hafnium 87
Hahn, Otto 105
halite 26, 180
halogens 177
hassium 104
Heavy Ion Research Centre, Germany 104, 106
helicopters 38–39



helium **190–191**, 192–193 hemimorphite 72 Hofmann, Sigurd 106 holmium **115** Holtermann Nugget 97 Hope, Thomas Charles 46 hopper crystals 162 hot springs 170–171 human body, elements in 9 hydrogen 18–19, **20–21**, 157 hydrogen bomb test 125

## Ι

illuminated signs 194 indium **137** ink 186 insulators 33 iodine 176, **186** ionic bonds 17 iridium **92–93** iron **60–61** iron ore 62 isotopes 13, 65

J jet engines 64, 134–135 jewellery 81, 94, 97 Joint Institute for Nuclear Research, Russia 151, 175, 199

Jupiter 20

## kernite 130 Kirchhoff, Gustav 34

kohl 161 krypton 188, **196** 

## L

Lamy, Claude-Auguste 138 lanthanides 109 lanthanum 109. 110 Large Hadron Collider, Switzerland 190 lasers 75, 117, 194, 196 Lavoisier, Antoine 10 Lawrence Livermore National Laboratory, USA 175 Lawrence, Ernest 127 lawrencium 127 LCD screens 131 lead 150-151 LED 74-75, 136 lepidolite 24, 32 leucite 32 life cycles 155 light bulbs 89, 101, 114 liquids 8, 11 lithium 24-25 livermorium 165, 175 lutetium 117

# M

magnesium 10, **40–41** magnets 65, 67 malachite 68 manganese **58–59** Marggraf, Andreas 72 medical imaging 33, 79, 114, 116 medical procedures 49 medicines 41, 95, 163, 169 Meitner, Lise 105 meitnerium **105** melonite 173 melting points 89

148 mendelevium 125, 126 mercury 100-101 meteorites 60, 92 microchips 87, 148 microscopes 81, 86.91 military tanks 131 millerite 81 mining 29, 96, 130 missiles 112 mixtures 17 Moissan, Henri 179 molvbdenite 78,90 molybdenum 78-79 monazite 74 Morita, Kozuka 139 moscovium 139. 163 motorcycles 57 MRI scanners 191 mummification 27 musical instruments 67, 69,

83, 113

Mendeleev, Dmitri 15, 126,

NASA (National Aeronautics and Space Administration) 74, 77, 93 nebula 21, 192-193 neodymium 112 neon 194 neptunium 122 neutrons 13 Nevada Desert, USA 44-45 nickel 66-67, 178 nickeline 66 night-vision equipment 33 nihonium 139 niobium 77 nitratine 154 nitrogen 152-153, 154-155, 157 nitroglycerine 154 nitromethane 156 Nobel Prize in Chemistry 103

Nobel, Alfred 127 nobelium **127** noble gases 189 nuclear fuel 123 nuclear reactors 187 nucleus 13

Witel balls

Oak Ridge National Laboratory, USA 187 oceans 182–183 Oganessian, Yuri 163, 199 oganesson **199** oil 117, 143 onions 168 Orion Nebula 21 orpiment 160 osmiridium 91 osmium **91** oxygen 164–165, **166–167**, 189

## P

paints 50, 65, 86, 112 palladium **82–83** particle accelerators 103, 104, 106, 125, 127, 151, 175, 187, 190 pencils 143 pens 83 pentlandite 66, 80 Perey, Marguerite 35

periods 14, 15 perovskite 55 pesticides 159 petalite 24 petrol 59 pewter 149 Phoenix lander 155 phosphorus 158-159 photocopy machines 172 photography 85, 94, 185 pink diamonds 144-145 pipes 150 plants 167 Plaster of Paris 43 platinum 94-95 plutonium 123 pnictogens 153 poisons 160 pollucite 32, 34 polonium 174 polythene 143 pools 28-29, 44-45 potash 30 potassium 22, 30-31 potassium bromide 184 pottery 49, 116 praseodymium 111 printing presses 161 promethium 112 protactinium 121 protective clothing 183, 195 proton 13 PVC 181 pyrargyrite 84 pyrite 60, 138 pyrolusite 58

Q-R quartz 146 radium 50-51 radon 50 198-19

radon 50, **198–199** railway tracks 59 Ramsay, Sir William 190 reactions, chemical 16–17 rebreather 31 rhenium **90** 

rhodium 81 rhodochrosite 58 **RIKEN Nuclear Research** Centre, Japan 139 rock salt 29 rockets 21, 167 Röntgen, Wilhelm 106 roentgenium 106 roofing materials 151 Roscoe, Henry 56 rovers (spacecraft) 136, 174 rubidium 32-33 rust 17 Rutherford, Ernest 13, 102 rutherfordium 102 ruthernium 80

salt 26-27, 28-29 samarium 113 sand 146 Saturn 190 scandium 54 Seaborg, Glenn T 103, 124 seaborgium 103 sealife 186 Segrè, Emilio 187 selenium 172 serpentine 40 shells (atom) 12 shells (sea) 42 Sikkeland, Torbørn 127 silicon 146-147 silver 84-85 silver nitrate 85 skunks 168 smelting 61, 63 smithsonite 73 smoke detectors 123 sodalite 26 sodium 26-27 sodium chloride 26, 177, 180 sodium hypochlorite 183 solar cells 172 solids 8, 11 solutions (mixture) 17

space probes 124, 155 spacecraft 21, 77, 174 spark plugs 49 spectacles 139 sperrylite 94 sphalerite 72, 137 stainless steel 57,85 Statue of Liberty 69 steel 57, 85, 167 steelmaking 62-63 stibnite 161 strontianite 46 strontium 46-47 suitcases 181 sulfur 10, 48, 168-169, 170-171 Sun 20 sunglasses 85 sunscreen 55 Super Heavy Ion Linear Accelerator, USA 103 supernova 193 suspensions (mixture) 17 swimming pools 181 sylvite 30 symbols, elements 15

# Γ

tantalite 88 tantalum 88 technetium 79 telescopes 39 televisions 70, 111 tellurium 164, 173 tennessine 187 terbium 114 thallium 138-139 Thénard, Louis Jacques 131 thermometers 101, 136 thorite 35 thorium 50, 120 thulium 116 tin 149 titanium 55 TNT 154 toasters 67 tools 56, 61, 142-143

toothpaste 47, 179 touchscreens 137 tractors 61 trains 191 transition metals 53 tungsten **89** turbine, jet 134–135 Tutankhamun 97 tyres 169

## U

ulexite 130 Ulloa, Antonio de 95 University of California, USA 124 uraninite 35, 50, 187, 198 uranite 120 uranium 118, **122** 

## V

vacuum tubes 120 vanadinite 56 vanadium **56** variscite 132 Vauquelin, Louis Nicolas 39 volcanic activity 45, 194, 198

**V V** Walton, John R. 127 Wat Phrathat Doi Suthep, Thailand 97 watches 50–51, 55, 88, 147 water 20, 23, 166 waterproof clothing 179 weather stations 47 welding 137, 195 Welsbach, Carl Auer von 112 windows 137, 195 Winkler, Clemens A 148 wires, copper 70–71 witherite 48 Wöhler, Friedrich 75 wolframite 89

X xenon **197** xenotime 74 X-rays 49, 90, 93, 116

↓ ytterbium 117 yttrium 74–75

zeolite 26 zinc **72–73** zircon 76, 87 zirconium **76** 

> Laboratory sample of pure zinc



# ACKNOWLEDGEMENTS

The publisher would like to thank the following people for their help with making the book: Agnibesh Das, John Gillespie, Anita Kakkar, Sophie Parkes, Antara Raghawan, and Rupa Rao for editorial assistance; Revati Anand and Priyanka Bansal for design assistance; Vishal Bhatia for CTS assistance; Jeffrey E Post, Ph D Chairman, Department of Mineral Sciences Curator, Phone J Chairman, Department of Mineral Sciences Curator, National Gem and Mineral Collection, National Museum of Natural History, Smithsonian; Kealy Gordon and Ellen Nanney from the Smithsonian Institution; Ruth O'Rourke for proofreading; Elizabeth Wise for indexing; and RGB Research Ltd (periodictable.co.uk), especially Dr Max Whitby (Project Director), Dr Fiona Barclay (Business Development), Dr Ivan Timokhin (Senior Chemist), and Michal Miškolci (Production Chemist).

The publisher would like to thank the following for their kind permission to reproduce their photographs:

(Key: a-above; b-below/bottom; c-centre; f-far; l-left; r-right; t-top)

9 Bridgeman Images: Golestan Palace Library, Tehran, Iran (cra). Fotolia: Malbert (ca). Getty Images: Gallo Images Roots Rf Collection / Clinton Friedman (fcla). Wellcome Images http:// creativecommons.org/licenses/by/4.0/: (crb). 13 Getty Images: Stockbyte (cra). Science Photo Library: Mcgill University, Rutherford Museum / Emilio Segre Visual Archives / American Institute Of Physic: (crb), 15 Science Photo Library: Sputnik (crb), 17 Alamy Stock (cro). 15 Science Photo Library: Spitink (cro). 17 Alamy Stock Photo: Dennis H. Dame (cr), 20 Dreamstime.com: Alekc79 (cb). NASA: X-ray: NASA / CXC / Univ.Potsdam / L.Oskinova et al; Optical: NASA / STSci; Infrared: NASA / PIL-Caitech (cra). 21 Alamy Stock Photo: Phil Degginger (cb): ULA (fcr). NASA: Bill Rodman (cla). Science Photo Library: U.S. Navy (crb). 24 Alamy Stock Photo: PirStudio (crb). Dreamstime.com: Titovstudio (ca). naturepl.com: Christophe Courteau (cr). 25 123RF.com: Federico Cimino (cr). Dreamstime.com: Aleksev Boldin (cla); Bolygomaki (ca), Getty Images: Corbis (cla) nirror); Driendl Group (cb). NASA: (crb). Science Photo Library. 26 123RF.com: Stellargems (cra); Sara Winter (crb). Dorling Kindersley: Tim Parmenter / Natural History Museum, London (cr). 27 123RF.cc Todsaporn Bunmuen (cl); Francis Dean (crb). Alamy Stock Photo: Artspace (cr); Hemis (c), Dreamstime.com: Abel Tumik (clb), 28-29 Alamy Stock Photo: Hemis. 30 Alamy Stock Photo: Sim Sepp (c), 31 123RF.com: Petkov (ca), Alamy Stock Photo: Doug Steley B (cb). Dorling Kindersley: Dave King / The Science Museum, London (clb) Dreamstime.com: Mohammed Anwarul Kabir Choudhury (cr); Jarp3 (crb), Getty Images: John B. Carnett (c), Science Photo Library: CLAIRE PAXTON & JACQUI FARROW (cl), **32 123RF.com**: Dario Lo Presti (cra). **Getty Images**: De Agostini Picture Library (cr). **33 123RF.** com: Lenise Calleja (c/cracker); Chaiyaphong Kitphaephaisan (cr). Alamy Stock Photo: David J. Green (c). Dreamstime.com: Robert Semnic (cl). Getty Images: Stocktrek Images (cla). Natural Resource Canada, Geological Survey of Canada: (cb). 34 Dorling Kindersley: Oxford University Museum of Natural History (cla). Getty Images: Ulistein Bild (clb); Universal Images Group (crb), **35 Alamy** Stock Photo: Universal Images Group North America LLC / DeAgostin (cla). Getty Images: Keystone-France (ca). **39 123RF.com**: Vladimir Kramin (rch). Alamy Stock Photo: Craig Wise (cla). Dreamstime.com Studio306 (cla/sprinkler). Getty Images: fStop Images - Caspar Benson (cb). NASA: NASA / MSFC / David Higginbotham (c). Science Photo Library: David Parker (cr). Wellcome Images http:// creativecommons.org/licenses/by/4.0/: Wellcome Library (cra). 40 Dorling Kindersley: Colin Keates / Natural History Museum, London (cla). 41 123RF.com: Thodonal (cb). Alamy Stock Photo: Mohammed Anwarul Kabir Choudhury (clb/cement); Dominic Harrison (cla); Phil Anwaru Kabir Choudnury (cib/cement); Dominic Harrison (cia); Fri Degginger (cib); Dreamstime.com: Nu1983 (cr); Marek Uliasz (cra); Getty Images: Yoshikazu Tsuno (crb). Rex by Shutterstock: Neil Godwin / Future Publishing (cl). 42 Alamy Stock Photo: Phil Degginger (c). Dorling Kindersley: Natural History Museum, Lonc (clb); Holts Gems (cla). 43 123RF.com: Oksana Tkachuk (c). Alamy Londor Stock Photo: Ekasit Wangprasert (cb). Dreamstime.com: Waxart (cr) 44-45 Alamy Stock Photo: Inge Johnsson. 47 123RF.com: Anatol Adutskevich (cra); Paweł Szczepa ski (ca); Ronstik (crb). Dorling Kindersley: Durham University Oriental Museum (cla). Dreams com: Showface (cr), iStockphoto.com: Lamiel (cl), 48-49 Alamy com: Showtace (cr). Istockphoto.com: Lamiel (cl), 48-49 Alamy Stock Photo: The Natural History Museum (cb), 49 123RF.com: Roman Ivaschenko (cr); Wiesław Jarek (ca). Getty Images: DEA / S. VANNINI (c). Science Photo Library: ALAIN POL, ISM (crb), 51 Getty Images: Heritage Images (cra). Science Photo Library: Public Health England (ca, crb); Public Health England (cb), 54 123RF.com: Stocksnapper (cb). Alamy Stock Photo: Universal Images Group North America LLC / DeAgostin (cra). Dreamstime.com: Dimitar Marinov (crb), 55 123RF.com: Leonid Pilnik (fcra); Sergei Zhukov (cr), Alamy Stock Photo: Military Images (cra); Hugh Threlfall (fcrb). Dreamsti com: Flynt (crb). 56 123RF.com: Mykola Davydenko (clb); Kaetana (crb). Alamy Stock Photo: Shawn Hempel (cl). 57 Alamy Stock Photo: imageBROKER (crb). Dorling Kindersley: Natural History Museum, London (cr). 58 Alamy Stock Photo: Vincent Ledvina (clb). Museum, London (cr). 56 Alamy Stock Photo: Vincent Leavina (cl), 59 123RF.com: Chaiyaphong Kitphaephasian (c/rail); lightbox: (c): Tawat Langnamthip (crb). Alamy Stock Photo: Hemis (cb); B.A.E. Inc. (ca). Dreamstime.com: Nexus? (cr). Getty Images: Michael Nicholson (cra). 60 123RF.com: Serezniv (clb). Getty Images: Detbev van Ravenswaay (cl). 61 Alamy Stock Photo: PhotoCuisine RF (c); Van Ravenswaay (c), of Alamy stock rhoto: Photoclusine RP (c); SERDAR (l). Doring Kindersley: Doubleday Holbeach Depot (cra). Dreamstime.com: Igor Sokolov (clb). Science Photo Library: Jim West (cr). 62-63 123RF.com: Wang Aizhong 64 Alamy Stock Photo: Susan E. Degginger (crb); The Natural History Museum (cr). 65 Dorling Kindersley: Rolls Royce Heritage Trust (cl). Dreamstime.com: Margoih (c), Getty Images: Pascal Preti (cb): Science & Society Picture Library (cla). 66 Alamy Stock Photo: Alan Curtis / LGPL (ca). 67 123RF.com: Psvrusso (ca); Евгений Косцов (crb). Alamy Stock Photo: INTERFOTO (fcla). Dorling Kindersley: National Music Museum (cla). Getty Images: Fanthomme Hubert (cra). 68 Alamy Stock Photo: Jeff Rotman (crb). **Dorling Kindersley**: Natural History Museum, London (ca); Oxford University Museum of Natural History (clb). **69 123RF.com**: Dilyana Kruseva (cr); Vitaliy Kytayko (cla); Photopips (crb). Alamy Stock Photo: Paul Ridsdale Pictures (c). Dorling Kindersley: University of Pennsylvania Museum of Archaeology and Anthropology (cb). 70-71 Alamy Stock Photo:

Novarc Images. 72 Alamy Stock Photo: Phil Degginger (cla). 73 Alamy Stock Photo: PirStudio (clb). Dreamstime.com: Sean Payone (cra). NASA. 74 Dorling Kindersley: Oxford University Museum of Natural History (cla). 75 123RF.com: Belchonock (cr); Weerayos Surareangchai (cla), **Jan Stock Phot**: dpa picture alliance (ca); Georgios Kollidas (cra), PNWL (cl). **Getty Images**: SSPL (cb). **Science Photo Library:** David Parker (crb). **76 123RF.com**: Okan Akdeniz (clb); Nevarpp (fclb); Andriy Popov (crb). Dreamstime.com: Ryan Steve (cb). 77 123RF.com: Mohammed Anwarul Kabir Choudhury (cra); Vladimir Nenov (crb). Alamy Stock Photo: The Natural History Museum (cl). NASA. 78 Alamy Stock Photo: Oleksandr Chub (crt The Natural History Museum (ca). Science Photo Library. 78-79 dr Chub (crb) Alamy Stock Photo: Susan E. Degginger (c); epa european pressphoto agency b.v. (cb). **79 Science Photo Library:** David Parker (crb); Rvi Medical Physics, Newcastle / Simon Fraser (cr). **80 123RF.com**: Missisya (cb); Darren Pullman (clb). Alamy Stock Photo: GFC Collection (crb). 81 123RF.com: Hywit Dimyadi (cra). Dreamstime com: Shutterman99 (ca). Getty Images: Alain Nogues (crb). 82 Alamy Stock Photo: Greenshoots Communications (ca); PjrStudio (crb). Dreamstime.com: Robert Chlopas (cr). Science Photo Library. 83 123RF.com: Dmitry Lobanov (crb); Jose Ignacio Soto (tr); Valerii Zan (cr). Dreamstime.com: Maloy40 (ca). Getty Images: Paul Taylor (cl) (cf) Dreamstrine: com: watoya (cd). Getty images: rad raylor (cf) 84 Getty Images: DEA / PHOTO 1 (clb); DEA / G.CIGOLINI (cl). 85 Alamy Stock Photo: David J. Green (cra); Chromorange / Juergen Wiesler (crb). Dorling Kindersley: The University of Aberdeen (ca). Dreamstime.com: Stephanie Frey (cla); Gaurav Masand (cl). Getty Images: Science & Society Picture Library (clb). Science Photo Library. 86 123RF.com: Serbii Kucher (crb). Alamy Stock Photo: Ableimages (crb/micro). Dreamstime.com: Michal Baranski (cra). Getty Images: Lester V. Bergman (cra). Science Photo Library. 87 **y.** 88 Dreamstime.com: Andrey Eremin (clb). Science Photo Library. 123RF.com: Ludinko (cra). Getty Images: Trisha Leeper (crb). 89 123RF.com: Akulamatiau (crb); Anton Starikov (clb), Dreamstime com: Homydesign (cb). 90 Alamy Stock Photo: Antony Nettle (crb) Dreamstime.com: Farbled (c): Vesna Niaguli (clb), 91 Alamy Stock Photo: Science (cra). Dreamstime.com: Reddogs (crb). Science Ph Library: Dr Gopal Murti (ca); Dirk Wiersma (cla). 92 Alamy Stock Library: Dr Gopai Murti (ca), Dirk Wiersma (cia), 92 Alamy Stock Photo: Citizen of the Planet (crb), Getty Images: YvA Momatiuk and John Eastcott (cra). Science Photo Library. 93 123RF.com: Sergey Jarochkin (crb); mg154 (ci), Alamy Stock Photo: Pictorial Press Ltd (cib). NASA: CXC / NGST (ca), 94 Dorling Kindersley: Natural History Museum, London (r). Science Photo Library: Natural History Museum, London (I), 95 Alamy Stock Photo: Four sided triangle (c): I studio (ca) Friedrich Saurer (cb). Dreamstime.com: Adamanto (cr). Getty Images: PHAS (cra); Royal Photographic Society (cl). Science Photo Library: Dr P. Marazzi (fcr): National Physical Laboratory (C) Crown Copyright (cla) Sovereign / Ism (crb). 96 Science Photo Library: Science St Photography (cra). 97 123RF.com: Ratchaphon Chaihuai (clb). Dorling Kindersley: Alistair Duncan / Cairo Museum (ca); Barnabas Kindersley (cl). Dreamstime.com: Nastya81 (crb); Scanrail (c). Getty Images: Charles O'Rear (fcrb); John Phillips (cr). magiccarpics.co.uk: Robert George (cb). NASA. 98-99 Alamy Stock Photo: imageBROKER. 101 123RF.com: Teerawut Masawat (cla). Getty Images: Science & Society Picture Library (ca); Science & Society Picture Library (cr). Paul Hickson, The University of British Columbia: (clb). 102 Getty Images: Bettmann (cla), Science Photo Library: Ernest Orlan Lawrence Berkeley National Laboratory / Emilio Segre Visual Archives / American Institute Of Physics (clb). **103 Alamy Stock Photo**: Peter van Evert (crb); Randsc (clb). Science Photo Library: Lawrence Berkeley National Laboratory (cr). 104 Science Photo Library: David Parker (clb); Wheeler Collection / American Institute Of Physics (cla); David Parker (cb). **105 Alamy Stock Photo:** imageBROKER (cla). Science Photo Library: Emilio Segre Visual Archives / American Institute O Physics (cb). 106 Alamy Stock Photo: Granger Historical Picture Archive (clb). Science Photo Library: David Parker (cla). 107 Alamy Stock Photo: Sherab (cl). Science Photo Library: Dung Vo Trung Look At Sciences (cr). 110 123RF.com: Oleksandr Marynchenko (clb); Naruedom Yaempongsa (crb). Alamy Stock Photo: John Cancalosi (cla): Reuters (cb), 111 123RF.com: Cobalt (cra): Veniamin Kraskov cra/red). Dreamstime.com: Akulamatiau (cb). Science Photo Library, 112 Alamy Stock Photo: Everett Collection Historical (crb) Library, 112 Alamy Stock Photo: Everett Collection Historical (crb 113 Alamy Stock Photo: Ivan Vdovin (crb). Fotolia: Efficiel (cra). 114 Rex by Shutterstock: (crb). Science Photo Library: Pr Michel Brauner, ISM (cra). 115 Alamy Stock Photo: G M Thomas (cr). Science Photo Library: Patrick Llewelpho-Davies (crb). 116 123RF. com: Versshchagin Dmitry (br); Vitalii Tiahunov (cra); Vitalii Tiahunov (fcra). 117 123RF.com: Precha Bamrungrai (crb). Dreamstime.com: Hxdbzxy (cra). 120 Alamy Stock Photo: Yon Marsh (br). ESA: (cra). Science Photo Library: Dirk Wiersma (clb), 121 Alamy Stock Science Photo Library: Dirk Wiersma (clb). 121 Alamy Stock Photo: Mike Greenslade (U). Science Photo Library: Trevor Clifford Photography (cra); Sputnik (crb). 122 Alamy Stock Photo: Derrick Alderman (cr). Science Photo Library: J.C. REVY, ISM (cra); Lawrence Berkeley Laboratory (crb). 123 NASA: NASA / JPL-Caltech / Malin Space Science Systems (cra). Science Photo Library: Thedore Gray, Visuals Unlimited (ca). 124 Alamy Stock Photo: Randsc (crb). Dreamstime.com: Marcorubino (clb). NASA. Science Photo Library: Science Source (cla). 125 Alamy Stock Photo: 501 collection (cla) Getty Images: George Rinhart (clb). Science Photo Library: US Department Of Energy (ca). 126 Science Photo Library: American Institute Of Physics (cra); Sputnik (cb); Sputnik (clb). **127 Alamy Stock** Photo: Granger Historical Picture Archive (clb). Science Photo Library: Ernest Orlando Lawrence Berkeley National Laboratory Emilio Segre Visual Archives / American Institute Of Physi (ca). **130 123RF.com:** Terry Davis (cla). **Alamy Stock Photo:** Chris stock photography (fcra). **130-131 Alamy Stock Photo:** Universal Images Group North America LLC / DeAgostini (cb). **131 123RF.com:** Sirichai Asawalapsakul (ca); Joerg Hackemann (cla); Wilawan Khasawong (ca/ boric); Michał Giel (c/TV). Alamy Stock Photo: Chronicle (fcra). Dorling Kindersley: Tank Museum (crb). Fotolia: L\_amica (c); Alex Doring kindersiey: iank Museum (ch), Fotona: L\_amica (c); Alex Staroselisev (cr). Getty Images: Heritage Images (cr), 132 Science Photo Library: Dirk Wiersma (ca), 133 123RF.com: Destinacigdem (cla); Olaf Schulz (cb). Dreamstime.com: Apple Watch Edition™ is a trademark of Apple Inc., registered in the U.S. and other countries. (cr); Stepan Popov (cl); Simon Gurney (fcr); Zalakdagii (clb). 134-135 Getty Images: Brasil2. 136 123RF.com: Martin Lehmann (c). Alamy Stock

Photo: BSIP SA (cra). Getty Images: Visuals Unlimited, Inc. / GIPhotoStock (cra/disc). NASA. 137 123RF.com: Norasit Kaewsai (cb/ Christian Delbert (crb). 138 Dreamstime.com: Monika Wisniewska (cl) Christian Delbert (crb). 138 Dreamstime.com: Monika Wisniewska (cl) Getty Images: Science & Society Pitture Library (cr.) 139 1287.com: Fotana (clb). Alamy Stock Photo: Stock Connection Blue (cla). Getty Images: The Asahi Shimbun (cr). 142 Alamy Stock Photo: Pablo Paul (cra); WidStock (cla). Dolling Kindersley: Natural History Museum (crb); Natural History Museum (fcra). 143 123RF.com: Oleksii Sergieiev (crb). Alamy Stock Photo: David J. Green (cla); Image.com (ca). Dorling Kindersley: National Cycle Collection (ca/cycle); The Science Museum, London (fcrb). 144-145 Bridgeman Images: Christie's Images. 146 123RF.com: Danilo Forcellini (fcrb). Alamy Stock Photo: Phil Degginger (cra); Perry van Munster (crb). 147 123RF.com: Scanrail (ca), Alamy Stock Photo: MixPix (cla); Haivin Wang (crb), Dreamstime.com: Halil I. Inci (fcrb). Getty Images: Handout (cr). Science Photo Library: Lawrence Berkeley National Laboratory (cb). Jate 123RF.com: Viktoriya Chursina (cra). Dreamstime.com: Bright (crb); Oleksandr Lysenko (cr). Getty Images: DEA / G. CIGOLINI (cla). 149 123RF.com: Lapis2380 (cb). 150 Alamy Stock Photo: Sarah Brooksby (cb). Dorling Kindersley: Natural History Museum, London (cla). 151 123RF.com: Vira Dobosh (clb). Science Photo Library: Sputnik (cr); Sputnik (cb). 154 Science Photo Library: Dr.Jeremy Burgess (clb). **155 123RF.com**: Mohammed Anwarul Kabir Choudhury (cra/color); Teerawut Masawat (cla); David Gilbert (ca). **Alamy Stock** Photo: Lyroky (cr); Tim Scrivener (crb). NASA: JPL (cra). 156-157 Getty Images: Icon Sports Wire. 158 Dorling Kindersley: Natural History Museum, London (cr/beaker). Dreamstime.com: Tomas Pavelka (c). Getty Images: Auscape (ca). 158-159 Science Photo Library. 159 123RF.com: Action sports (cb); De2marco (c); Arina Zaiachin (clb); Mohammed Anwarul Kabir Choudhury (crb). Getty Images: Simone Brandt (cr.). 160 123RF.com: Maksym Yemelyanov (crb). Alamy Stock Photo: Andrew Ammendolia (fclb). Dreamstime com: Jaggat (clb): Science Pics (ca). 161 Dreamstime.com: Chris Boswell (cra). Getty Images: SuperStock (cb). Science Photo Library: Phil Degginger (cla); Phil Degginger (fcla). 162 Dorling Kindersley: Harry Taylor (cla). **163 123RF.com:** Serezniy (cl). **Dreamstime.co** Ericlefrancais (cla); Bert Folsom (clb). **Science Photo Library:** Spu (cr). 166 128F.com: Kameel (clb); Russ McElroy (cra). 167 128F. com: Rostislav Ageev (cra/diver). Alamy Stock Photo: PhotoAlto (crb); RGB Ventures / SuperStock (fcr). Dreamstime.com: Narin Phapnam (cb): Uatp1 (cl), Getty Images: STR (clb), SuperStock: Cultura Limited Cultura Limited (cra). 168 123RF.com: Cseh Ioan (clb). Alamy Stock Photo: Big Pants Productions (cb), Science Photo Library: Farrell Grehan (cra). **168-169 Alamy Stock Photo:** The Natural History Museum (ca). **169 123RF.com:** Lucian Milasan (crb); Nikkytok (c). Alamy Stock Photo: Krys Bailey (clb); Paul Felix Photography (cra). Dreamstime.com: Nfransua (ca); Kirsty Pargeter (cla); Olha Rohulya (cb). 170-171 Getty Images: Kazuyoshi Nomachi. 172 123RF.com: Maksym Bondarchuk (crb); Sauletas (cb). Dreamstime.com: Orijinal (clb). Science Photo Library: Dirk Wiersma (cra). 173 123RF.com: Jiri Vaclavek (ca). Alamy Stock Photo: Hugh Threffall (fcra); Universal Images Group North America LLC / DeAgostini (cla). Getty Images: Steve Proehl (crb). 174 Alamy Stock Photo: Dan Leeth (clb). 175 Alamy Stock Photo: CPC Collection (cb); Sputnik (cla). 178 Dorling Kindersley: Natural History Museum, London (crb); Oxford University Museum of Natural History (cla). 179 123RF.com: Kirill Krasnov (c); Chaovarut Sthoop (clb). Alamy Stock Photo: The Print Collector (cra); World History Archive (cl); World foto (cr). Dreamstime.com: Bogdan Dumitru (fcrb): Stephan Pietzko (cla), Getty Images: John B. Carnett (crb). **181 123RF.com:** Sergey Jarochkin (c); Dmitry Naumov (cr); Hxdbzxy (cb, cb/bleach). **Alamy Stock Photo:** Maksym Yemelyano (cr) Dorling Kindersley: Thackeray Medical Museum (c), 182-183 Science Photo Library: Alexis Rosenfeld, 184-185 Getty Images: George Steinmetz (cb), Science Photo Library: Charles D. Winters (c). 185 Dreamstime.com: Jose Manuel Gelpi Diaz (crb); Larry Finn (ca). Science Photo Library, 186 123RF.com: Alexandr Malyshev (fcra); (cra), Alamy Stock Photo: BSIP SA (crb), 187 Science Photo Library: Union Carbide Corporation's Nuclear Division, courtesy EMILIO SEGRE VISUAL ARCHIVES, Physics Today Collection / AMERICAN INSTITUTE OF PHYSICS (clb), 190-191 Dreamstime.com: Andre Navrotskiy (b). 190 123RF.com: Leonid Ikan (cb). © CERN: (cra). 191 Dreamstime.com: Yinan Zhang (cb). iStockphoto.com: Gobigpicture Dreamstime.com: Yinan Zhang (cb). Istockphoto.com: Goolgicutir (t). Science Photo Library: Brain Bell (ca): Patrick Landmann (crb). 192-193 Getty Images: Rolf Geissinger / Stocktrek Images. 194 123RF.com: Rainer Albiez (cra). Alamy Stock Photo: D. Hurst (crb). Science Photo Library: Andrew Lambert Photography (clb). 195 Dreamstime.com: Stocksolutions (cr). Getty Images: Floris Leeuwenberg (cra); Mario Tama (clb). Science Photo Library: Crown Copyright / Health & Safety Laboratory (crb). **196 Dorling Kindersley:** Clive Streeter / The Science Museum, London (crb). **Dreamstime.com**: Liouthe (cra). Getty Images: Genya Savilov (fcra). Science Photo Library: (clb). 197 123RF.com: AlexImx (fcrb). Alamy Stock Photo Alexandru Nika (crb). Dreamstime.com: Jultud (clb). Getty Images: Brand X Pictures (cra). NASA: JPL-Caltech (cb). 198 Science Photo Library: Dirk Wiersma (ca). 199 123RF.com: Nmint (cl). Alamy Stock Photo: ITAR-TASS Photo Agency (cra); Gordon Mills (cla); RGB Ventures / SuperStock (clb); ITAR-TASS Photo Agency (crb). 200 Alamy Stock Photo: Shawn Hempel (bc). 205 Dorling Kindersley: Natural History Museum (cla)

All other images © Dorling Kindersley For further information see: **www.dkimages.com**